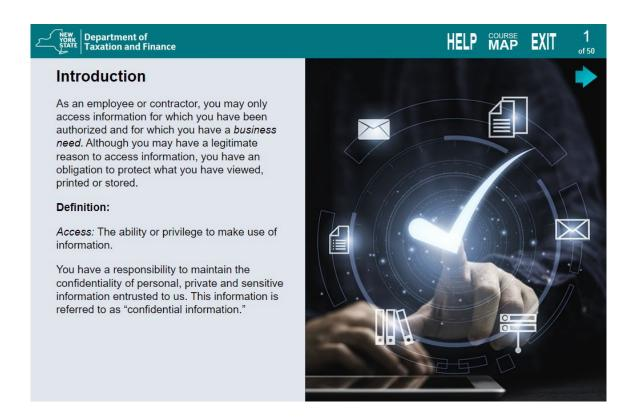


# Get Started ► 2024 Non-Tax Annual Access and Disclosure Training



As an employee or contractor, you may only access information for which you have been authorized and for which you have a *business need*. Although you may have a legitimate reason to access information, you have an obligation to protect what you have viewed, printed or stored.

### **Definition:**

Access: The ability or privilege to make use of information.

You have a responsibility to maintain the confidentiality of personal, private and sensitive information entrusted to us. This information is referred to as "confidential information."



### What is Confidential Information?

Confidential Information is information that can be directly or indirectly associated with a particular taxpayer, such as tax returns, return information, employee health insurance information, and driver's license information. It can exist in a variety of forms, such as e-mail, paper, electronic media, etc. It also includes any information that would compromise revenue.

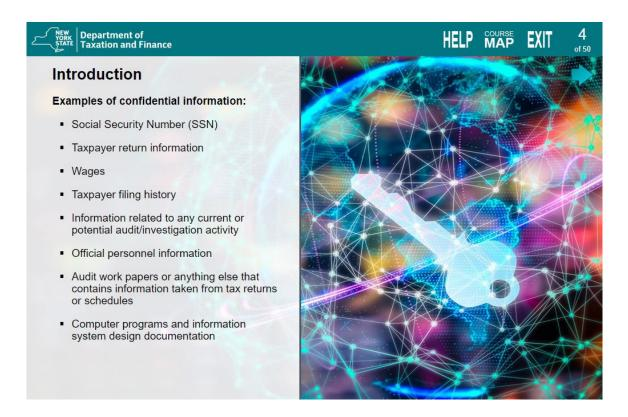
### **Definition:**

Tax Return and Return Information: Any tax or information return, declaration of estimated tax or claim for refund. This also includes any supporting schedules, attachments, or lists which are supplemental to, or part of, the return itself, whether they accompany the return or are provided at a later date.



### What is Confidential Information?

Such information also includes: Audit Division selection criteria; dollar tolerance procedures; audit work papers and documents; information submitted to or developed by the Department in connection with bonding and licensing requirements; mainframe, personal computer, laptop, electronic mail and other passwords and access procedures; computer programs and design documentation; ongoing, inactive or closed investigative reports and associated work papers; audit reports including those issued by the Bureau of Internal Audit and Quality Control, Office of the State Comptroller, Division of Budget and others; tax compliance records and documents obtained in connection with collection activities; and litigation, prosecution, or enforcement documentation.



### **Examples of confidential information:**

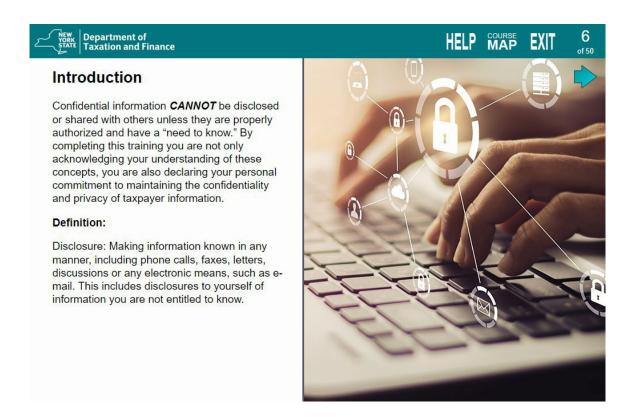
- Social Security Number (SSN)
- Taxpayer return information
- Wages
- Taxpayer filing history
- Information related to any current or potential audit/investigation activity
- Official personnel information
- Audit work papers or anything else that contains information taken from tax returns or schedules
- Computer programs and information system design documentation



### **Need to Know**

Accessing confidential information must be limited to what you "need to know" in order to perform your official responsibilities. **Official duties NEVER include** accessing your own tax records or those of co-workers, neighbors, friends or family. You are **NOT** allowed to access your own tax records or those of co-workers, neighbors, friends or family for training, testing, or other work-related programming activities.

Without the "need to know," you are not authorized to access, attempt to access, request or modify confidential information.



Confidential information *CANNOT* be disclosed or shared with others unless they are properly authorized and have a "need to know." By completing this training you are not only acknowledging your understanding of these concepts, you are also declaring your personal commitment to maintaining the confidentiality and privacy of taxpayer information.

### **Definition:**

Disclosure: Making information known in any manner, including phone calls, faxes, letters, discussions or any electronic means, such as e-mail. This includes disclosures to yourself of information you are not entitled to know.



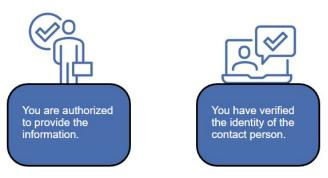








DO NOT disclose confidential or sensitive information, including tax information unless:





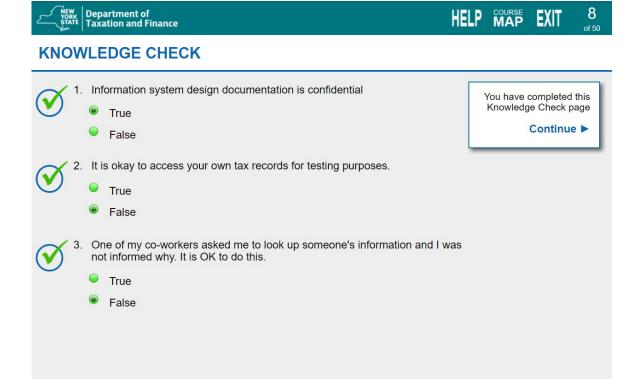
DO NOT disclose any information if you are unsure whether someone is authorized to receive that information.

# Introduction

### DO NOT disclose confidential or sensitive information, including tax information unless:

- You are authorized to provide the information.
- You have verified the identity of the contact person.
- The recipient is authorized to receive the information requested.

DO NOT disclose any information if you are unsure whether someone is authorized to receive that information.



## **KNOWLEDGE CHECK**

- 1. Information system design documentation is confidential
  - True
  - False

That's not the correct answer. Information system design documentation IS confidential.

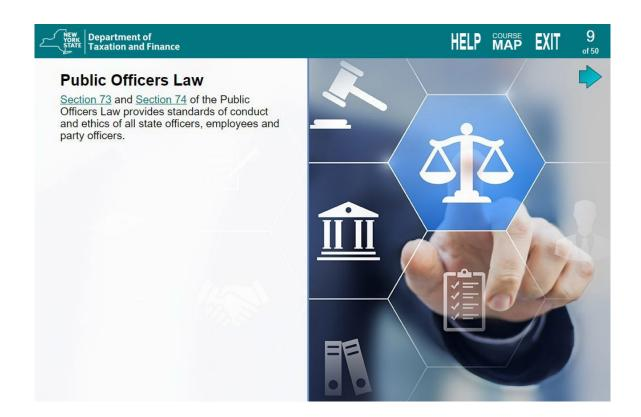
- 2. It is okay to access your own tax records for testing purposes.
  - True

That's not the correct answer. It is NEVER ok to access one's own tax records.

- False
- One of my co-workers asked me to look up someone's information and I was not informed why. It is OK to do this.
  - True

That's not the correct answer. Information should only be accessed on a "Need to Know" basis. It is a coworker asking without a reason and not a supervisor who articulates business reason for making the access.

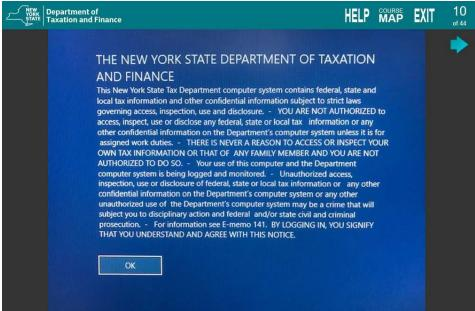
False



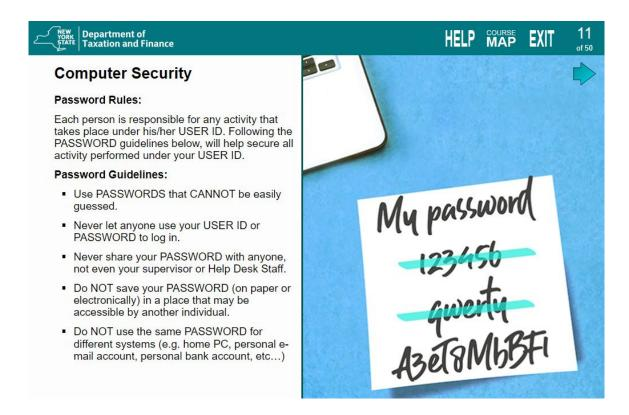
# **Public Officers Law**

<u>Section 73</u> and <u>Section 74</u> of the Public Officers Law provides standards of conduct and ethics of all state officers, employees and party officers.





Every time you access our confidential computer systems, you are reminded about the penalties and possible disciplinary actions for unauthorized access, disclosure or use of confidential information. When accessing our computer systems, you are subject to routine monitoring of account activities for improper use.

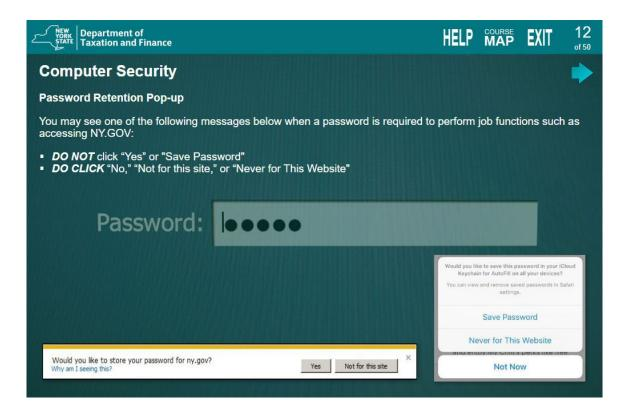


### **Password Rules:**

Each person is responsible for any activity that takes place under his/her USER ID. Following the PASSWORD guidelines below, will help secure all activity performed under your USER ID.

### **Password Guidelines:**

- Use PASSWORDS that CANNOT be easily guessed.
- Never let anyone use your USER ID or PASSWORD to log in.
- Never share your PASSWORD with anyone, not even your supervisor or Help Desk Staff.
- Do NOT save your PASSWORD (on paper or electronically) in a place that may be accessible by another individual.
- Do NOT use the same PASSWORD for different systems (e.g. home PC, personal e-mail account, personal bank account, etc...)



### **Password Retention Pop-up**

You may see one of the following messages below when a password is required to perform job functions such as accessing NY.GOV:

- **DO NOT** click "Yes" or "Save Password"
- **DO CLICK** "No," "Not for this site," or "Never for This Website"



### **Security Guidelines for Tax Computer Use:**

Always log off, lock up (Ctrl, Alt & Delete) or shut down your computer whenever you are away from it.

Locking your computer can be done by pressing Ctrl, Alt & Delete, then click on *Lock this computer* or simply click the Windows Key & L. If using a virtual machine, press Ctrl, Alt & Insert, then click on "Lock this computer."

Be aware of others around you when looking at confidential information.

Report any inappropriate activity directly to the Office of Internal Affairs (518) 451-1566.

DO NOT install unapproved files or software on your computer.







You have completed this

Knowledge Check page

Continue ▶

### KNOWLEDGE CHECK



The Help desk calls indicating that your password does not meet current complexity requirements. The person on the phone asks you to create a new password and provide the new password verbally over the phone.

It is okay to refuse to provide your password and end the phone call with the Help Desk.

True

False



2. When you need to leave the general area of your computer for only a few minutes, it's okay to leave it unlocked as long as no taxpayer information is displayed and your desktop screen is showing on your monitor.

True

False

### KNOWLEDGE CHECK

1. The Help desk calls indicating that your password does not meet current complexity requirements. The person on the phone asks you to create a new password and provide the new password verbally over the phone.

It is okay to refuse to provide your password and end the phone call with the Help Desk.

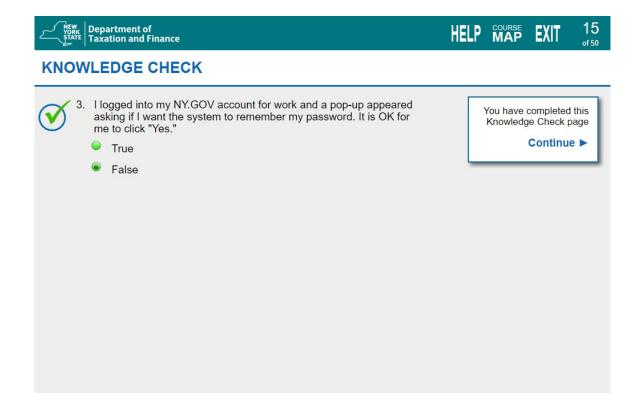
- True
- **False**

That's not the correct answer. Never give your password to anyone. Helpdesk staff will NEVER ask for your password.

- When you need to leave the general area of your computer for only a few minutes, it's okay to leave it unlocked as long as no taxpayer information is displayed and your desktop screen is showing on your monitor.
  - True

You answered the question incorrectly. To prevent a breach of computer security, you should ALWAYS lock (Ctrl, Alt & Delete) your computer when unattended.

**False** 



## **KNOWLEDGE CHECK**

- 3. I logged into my NY.GOV account for work and a pop-up appeared asking if I want the system to remember my password. It is OK for me to click "Yes."
  - True

That's not the correct answer. You must click "no," "not for this site," or "never for this website" when a pop-up appears asking you to store your password.

False



The New York State Information Security Breach and Notification Act requires New York State entities to contact affected persons, without unreasonable delay, after any breach of security, unauthorized access or unauthorized release of computerized private data.

Additionally, the Department has enhanced its reporting requirements to also include hard-copy confidential documents.



All Department employees are to report any work-related incident that they believe constitutes an *information security breach or unauthorized disclosure* of confidential tax information or private information.

Private information is information that uniquely identifies an individual such as a person's name along with a Social Security Number or driver's license ID or financial information that would permit access to an individual's financial account.



### **Definition:**

Information Security Breach: An incident in which sensitive, protected or confidential information has potentially been viewed, stolen or used (intentionally or unintentionally) by an individual unauthorized to do so.



### **Definition:**

Inadvertent Unauthorized Disclosure: Unintentionally making confidential information known, in any manner, to an individual (including yourself) or entity who is not authorized to obtain, view or use the information. This could also include unauthorized disclosure or inadvertent unauthorized disclosure.



### **Definition:**

Unauthorized Disclosure: Making confidential information known, in any manner, to an individual (including yourself) or entity who is not authorized to obtain, view or use the information.

Inadvertent Unauthorized Disclosure: Unintentionally making confidential information known, in any manner, to an individual (including yourself) or entity who is not authorized to obtain, view or use the information.



Examples of an Unauthorized Disclosure would include:

### **Inadvertent Unauthorized Disclosure**

Some examples are:

- Mail or faxes sent to the wrong party.
- A briefcase containing taxpayer information was left unsupervised and its location cannot be determined.
- Documents containing Federal Tax Information (FTI) cannot be located.

### **Unauthorized Disclosure**

Some examples are:

- An employee accesses his daughter's tax return and shares it with her.
- An employee shares with friends the tolerance amounts that Audit has established for issuing bills.

All of the above would be considered an Information Security Breach.



### **Reporting Requirements**

### ITS staff and ITS contractors:

- Immediately report any suspected inappropriate activity, unauthorized access, unauthorized disclosure, or any other suspected breaches to your appropriate manager and the Information Security Officer (ISO)/designated security representative.
- Follow the reporting procedures found on the NYS ITS EISO incident link – http://its.ny.gov/incident-reporting.

### **Everyone else:**

To report an unintentional information security breach, immediately contact the DTF Information Security Office.

To report any inappropriate activity (such as unauthorized access or disclosure), immediately contact the DTF Office of Internal Affairs (518) 451-1566.



Properly Dispose of Confidential Information:

You must properly dispose of all confidential tax information using a locked confidential destruction bin. Do **NOT** place any papers containing confidential information in the trash, recycling (3R's) baskets or in open gondolas. FTI must only be placed in locked confidential destruction bins – department shredders are not allowed for FTI. Do **NOT** place any papers containing confidential information in the trash, recycling (3R's) baskets or in open gondolas.

You must properly dispose of all electronic portable media, such as diskettes, CDs, DVDs, flash drives, computer tapes, optical disks, hard drives, removable drives of any kind, or any other USB connected storage media that contains confidential information.

To view a copy of the Electronic Media Disposal Policy or anyrelated questions, please contact OSB at tax.sm.OSB.Support.Services.







EXIT



### "Access Denied" error message and email



The Department prevents persons with access to e-MPIRE from accessing certain records which are flagged as being associated with the user and therefore are inaccessible. There are a variety of reasons for an account to be flagged, for example, a spouse listed on a primary return for the employee who now files returns independently.

When an employee goes to e-MPIRE and enters information to look at one of these accounts, they will receive a message and email that looks like this.

This message may also be generated from work that is randomly pushed to an employee through automated workflow processes. If you receive this message you must immediately notify your supervisor to document the reason you were attempting to access that account. The Office of Internal Affairs will automatically receive notification of the employee's attempted access.

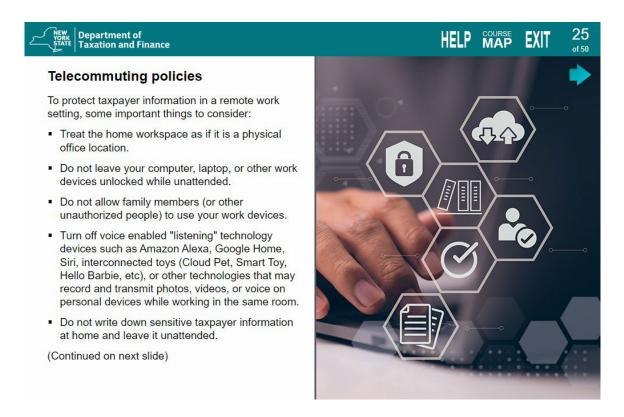


# "Access Denied" error message and email

The Department prevents persons with access to e-MPIRE from accessing certain records which are flagged as being associated with the user and therefore are inaccessible. There are a variety of reasons for an account to be flagged, for example, a spouse listed on a primary return for the employee who now files returns independently.

When an employee goes to e-MPIRE and enters information to look at one of these accounts, they will receive a message and email that looks like this.

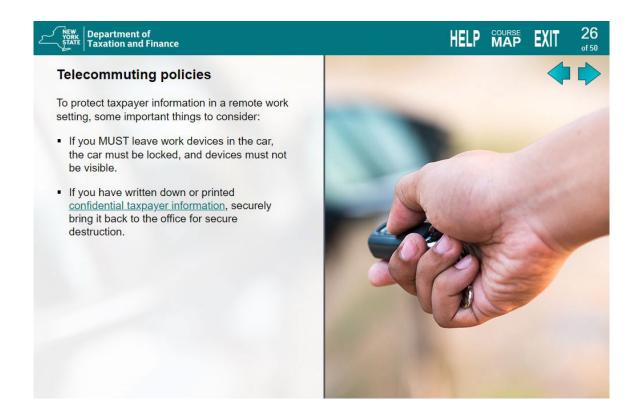
This message may also be generated from work that is randomly pushed to an employee through automated workflow processes. If you receive this message you must immediately notify your supervisor to document the reason you were attempting to access that account. The Office of Internal Affairs will automatically receive notification of the employee's attempted access.



# **Telecommuting policies**

To protect taxpayer information in a remote work setting, some important things to consider:

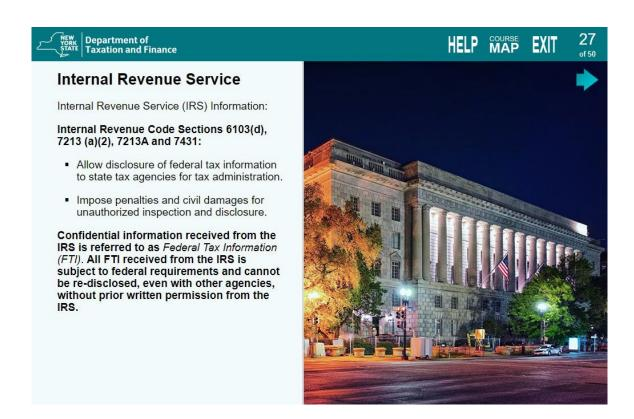
- Treat the home workspace as if it is a physical office location.
- Do not leave your computer, laptop, or other work devices unlocked while unattended.
- Do not allow family members (or other unauthorized people) to use your work devices.
- Turn off voice enabled "listening" technology devices such as Amazon Alexa, Google Home, Siri, interconnected toys (Cloud Pet, Smart Toy, Hello Barbie, etc), or other technologies that may record and transmit photos, videos, or voice on personal devices while working in the same room.
- Do not write down sensitive taxpayer information at home and leave it unattended.



# **Telecommuting policies**

To protect taxpayer information in a remote work setting, some important things to consider:

- If you MUST leave work devices in the car, the car must be locked, and devices must not be visible.
- If you have written down or printed <u>confidential taxpayer</u> <u>information</u>, securely bring it back to the office for secure destruction.




## **Internal Revenue Service**

Internal Revenue Service (IRS) Information:

Internal Revenue Code Sections 6103(d), 7213 (a)(2), 7213A and 7431:

- Allow disclosure of federal tax information to state tax agencies for tax administration.
- Impose penalties and civil damages for unauthorized inspection and disclosure.

Confidential information received from the IRS is referred to as Federal Tax Information (FTI). All FTI received from the IRS is subject to federal requirements and cannot be re-disclosed, even with other agencies, without prior written permission from the IRS.

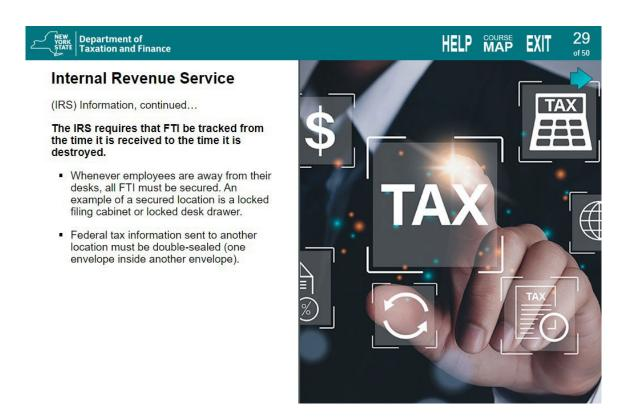


### Some examples of FTI are:

- Federal returns received from the IRS
- Print screens of FTI on e-MPIRE
- Information written down from viewed FTI
- Federal transcripts from Transcript Delivery System (TDS)

### **Definition:**

Federal Tax Information (FTI): FTI is any return or return information (paper, CDs, electronic files, etc.) received from the IRS or secondary source, such as SSA, Federal Office of Child Support Enforcement or Bureau of Fiscal Service. FTI information includes any information created by the recipient that is derived from return or return information. For example, an updated address based on information obtained from the IRS is considered to be FTI.

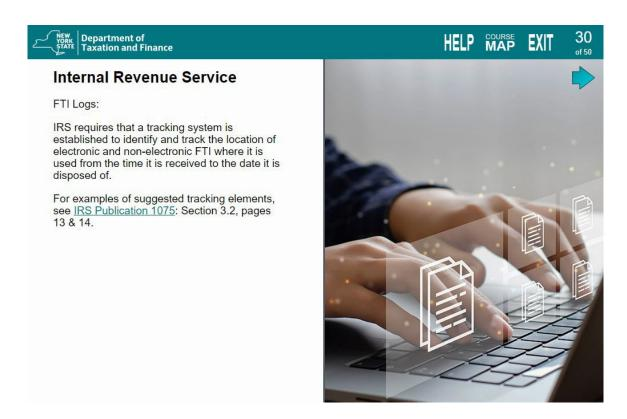


# **Internal Revenue Service**

(IRS) Information, continued...

# The IRS requires that FTI be tracked from the time it is received to the time it is destroyed.

- Whenever employees are away from their desks, all FTI must be secured. An example of a secured location is a locked filing cabinet or locked desk drawer.
- Federal tax information sent to another location must be double-sealed (one envelope inside another envelope).

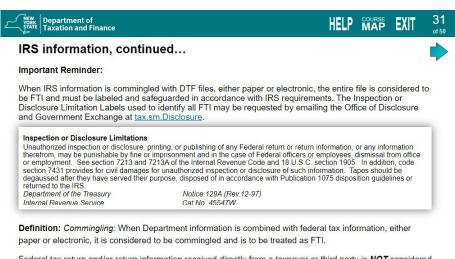


### **Internal Revenue Service**

### FTI Logs:

IRS requires that a tracking system is established to identify and track the location of electronic and non-electronic FTI where it is used from the time it is received to the date it is disposed of.

For examples of suggested tracking elements, see <u>IRS Publication</u> 1075: Section 3.2, pages 13 & 14.



Federal tax return and/or return information received directly from a taxpayer or third party is **NOT** considered FTI.

Electronic files must use a naming convention that clearly identifies the file as containing FTI for example: FED.filename or FTI.filename.

# IRS information, continued...

### **Important Reminder:**

When IRS information is commingled with DTF files, either paper or electronic, the entire file is considered to be FTI and must be labeled and safeguarded in accordance with IRS requirements. The Inspection or Disclosure Limitation Labels used to identify all FTI may be requested by emailing the Office of Disclosure and Government Exchange at <a href="mailto:texture">texture</a>.

### **Inspection or Disclosure Limitations**

Unauthorized inspection or disclosure, printing, or publishing of any Federal return or return information, or any information therefrom, may be punishable by fine or imprisonment and in the case of Federal officers or employees, dismissal from office or employment. See section 7213 and 7213A of the Internal Revenue Code and 18 U.S.C. section 1905. In addition, code section 7431 provides for civil damages for unauthorized inspection or disclosure of such information. Tapes should be degaussed after they have served their purpose, disposed of in accordance with Publication 1075 disposition guidelines or returned to the IRS.

Department of the Treasury

Internal Revenue Service

Notice 129A (Rev.12-97)

Cat No. 45547W

**Definition:** Commingling: When Department information is combined with federal tax information, either paper or electronic, it is considered to be commingled and is to be treated as FTI.

Federal tax return and/or return information received directly from a taxpayer or third party is **NOT** considered FTI.

Electronic files must use a naming convention that clearly identifies the file as containing FTI for example: FED.filename or FTI.filename.



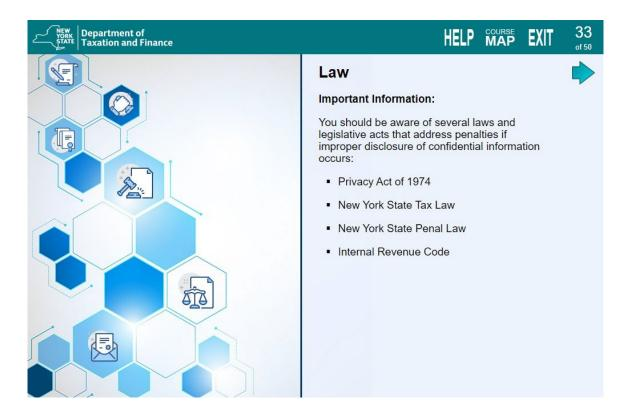
# **Social Security**

### Social Security Administration (SSA) Information:

DTF receives SSA data which is considered confidential federal information. The Death Match File is one of the files DTF receives from SSA.

Penalty provisions under U.S. Department of Commerce, National Technical Information Services (NTIS) Section 203 of the Bipartisan Budget Act of 2013, 15 CFR 1110.200 imposes a penalty of \$1,000 for each of the below infractions:

- Unauthorized disclosure of the Death Match File Information.
- Use of any deceased individual's Death Match File information for any purpose other than a legitimate fraud prevention interest or a legitimate business pursuant to a law, governmental rule, regulation, or fiduciary duty.



### Law

### **Important Information:**

You should be aware of several laws and legislative acts that address penalties if improper disclosure of confidential information occurs:

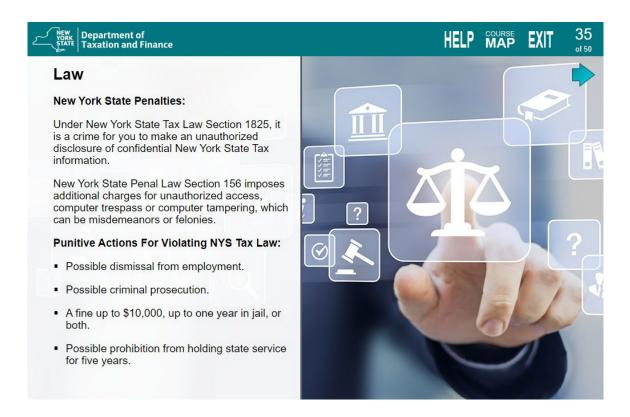
- Privacy Act of 1974
- New York State Tax Law
- New York State Penal Law
- Internal Revenue Code



### Law

# Privacy Act of 1974, 5 U.S.C. 552a:

Under Section 5 U.S.C 552a(i)(1) of the Privacy Act of 1974, it is unlawful for you to willfully disclose confidential information in any manner to any person not entitled to receive it. In doing so you would be guilty of a misdemeanor and fined up to \$5,000.



### Law

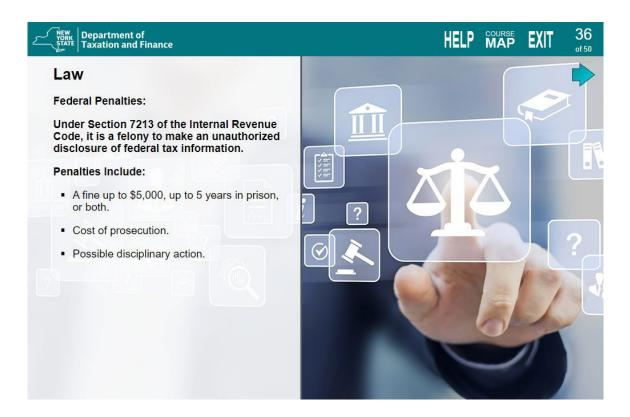
### **New York State Penalties:**

Under New York State Tax Law Section 1825, it is a crime for you to make an unauthorized disclosure of confidential New York State Tax information.

New York State Penal Law Section 156 imposes additional charges for unauthorized access, computer trespass or computer tampering, which can be misdemeanors or felonies.

### Punitive Actions For Violating NYS Tax Law:

- Possible dismissal from employment.
- Possible criminal prosecution.
- A fine up to \$10,000, up to one year in jail, or both.
- Possible prohibition from holding state service for five years.

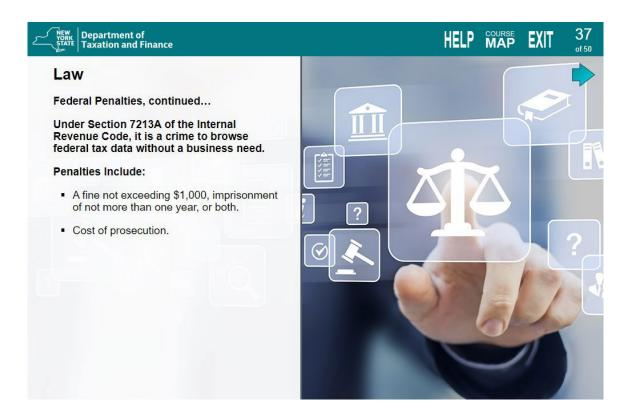


### **Federal Penalties:**

Under Section 7213 of the Internal Revenue Code, it is a felony to make an unauthorized disclosure of federal tax information.

### **Penalties Include:**

- A fine up to \$5,000, up to 5 years in prison, or both.
- Cost of prosecution.
- Possible disciplinary action.

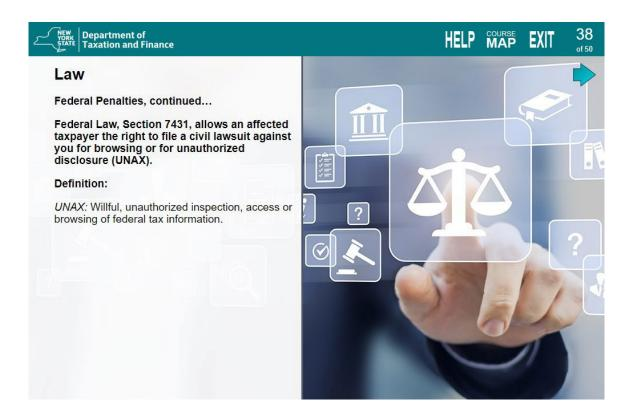


Federal Penalties, continued...

Under Section 7213A of the Internal Revenue Code, it is a crime to browse federal tax data without a business need.

### **Penalties Include:**

- A fine not exceeding \$1,000, imprisonment of not more than one year, or both.
- Cost of prosecution.



Federal Penalties, continued...

Federal Law, Section 7431, allows an affected taxpayer the right to file a civil lawsuit against you for browsing or for unauthorized disclosure (UNAX).

### **Definition:**

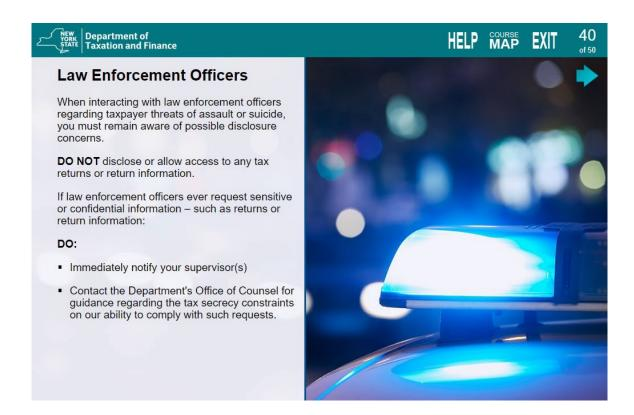
*UNAX:* Willful, unauthorized inspection, access or browsing of federal tax information.



### Office of Internal Affairs:

Between 2014 and 2022, the Office of Internal Affairs investigated twenty-six individuals who were criminally prosecuted for unlawful accessing, computer trespassing and tax secrecy violations. Twenty-six have pled guilty, including six who pled to the violation banning them from state service for five years. These cases generally involved employees or contractors looking up family members, friends, business associates and others' confidential tax information without a legitimate business reason to do so. In October 2022, a former Tax Department employee was ordered in Albany County Court to serve three years of probation for violating tax secrecy.

In 2022, the Tax Department terminated the employment of another employee for attempting to look up their own tax information. Additionally, the Tax Department took administrative action against thirteen other employees for unauthorized access or disclosure issues.



## **Law Enforcement Officers**

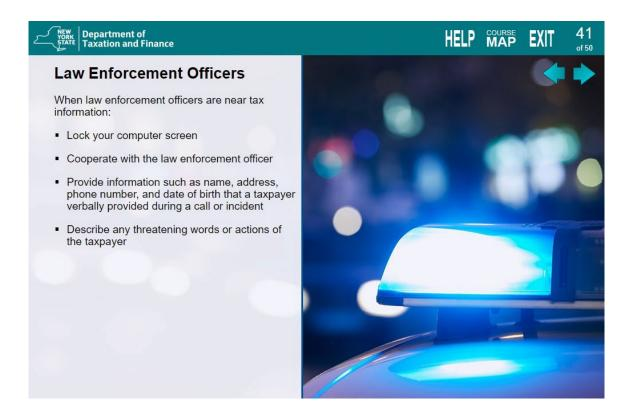
When interacting with law enforcement officers regarding taxpayer threats of assault or suicide, you must remain aware of possible disclosure concerns.

**DO NOT** disclose or allow access to any tax returns or return information.

If law enforcement officers ever request sensitive or confidential information – such as returns or return information:

#### DO:

- Immediately notify your supervisor(s)
- Contact the Department's Office of Counsel for guidance regarding the tax secrecy constraints on our ability to comply with such requests.



# **Law Enforcement Officers**

When law enforcement officers are near tax information:

- Lock your computer screen
- Cooperate with the law enforcement officer
- Provide information such as name, address, phone number, and date of birth that a taxpayer verbally provided during a call or incident
- Describe any threatening words or actions of the taxpayer



- I received a call from a taxpayer who threatened to harm themselves. When the police come to question me it is okay for me to:
  - Let the police officer take a picture of my eMPIRE screen with the taxpayer's address.
  - Give the police officer a copy of the taxpayer's most recently filed tax return.
  - Give the officer the taxpayer's phone number provided during the call and explain the taxpayer's threat.
  - None of the above.
- 2. As I am packing up to leave for the day, I notice a folder containing Federal and Tax Information (FTI) is on my desk. Before leaving, I am required to:
  - Leave the folder in my unlocked desk drawer
  - Leave the folder in my locked desk drawer or in a locked filing cabinet
  - Throw the folder in the garbage since it is no longer needed
  - Leave the folder on my desk so it is easily accessible the next day

### **KNOWLEDGE CHECK**

- 1. I received a call from a taxpayer who threatened to harm themselves. When the police come to question me it is okay for me to:
  - Let the police officer take a picture of my eMPIRE screen with the taxpayer's address.
  - Give the police officer a copy of the taxpayer's most recently filed tax return.
  - Give the officer the taxpayer's phone number provided during the call and explain the taxpayer's threat.
  - None of the above.
- 2. As I am packing up to leave for the day, I notice a folder containing Federal and Tax Information (FTI) is on my desk. Before leaving, I am required to:
  - · Leave the folder in my unlocked desk drawer
  - Leave the folder in my locked desk drawer or in a locked filing cabinet
  - Throw the folder in the garbage since it is no longer needed
  - Leave the folder on my desk so it is easily accessible the next day









- Under federal law, if you are fined or imprisoned for browsing or for the unauthorized disclosure of IRS information, no civil lawsuit can be brought against you.
- You have completed this Knowledge Check page
  - Continue ▶

True

False



- UNAX refers to the unauthorized browsing or accessing of confidential federal tax information and it is a crime.

  - False



- 5. My co-worker and I continued a conversation about a confidential matter after leaving the conference room. This is okay because we are in a secure building.
  - True
  - False

## **KNOWLEDGE CHECK**

- 3. Under federal law, if you are fined or imprisoned for browsing or for the unauthorized disclosure of IRS information, no civil lawsuit can be brought against you.
  - True

You answered the question incorrectly. Under federal law, not only can you be fined or imprisoned for browsing or for the unauthorized disclosure of IRS information, but the taxpayer can also file a civil lawsuit against you.

- **False**
- 4. UNAX refers to the unauthorized browsing or accessing of confidential federal tax information and it is a crime.
  - True
  - **False**

You answered the question incorrectly. It is a crime to browse Federal Tax Information.

- 5. My co-worker and I continued a conversation about a confidential matter after leaving the conference room. This is okay because we are in a secure building.
  - True

You answered the question incorrectly. Conversations about confidential information should be held in private with only those who have a need to know.

**False** 



I receive a call from another agency saying their system is down and they need some information immediately. They want me to provide them with taxpayer information. I am not exactly sure who the person is but I am always happy to help out another agency. It's okay to provide them with the information they are looking for.

You have completed this Knowledge Check page

Continue ▶

True

False



- You observe a colleague on his laptop posting confidential tax information on Facebook about different taxpayers. In this situation you must:
  - Do nothing. Confidential information posted by my colleague on Facebook is not my concern.
  - Call the taxpayer to inform them of the unauthorized disclosure of their tax information
  - Immediately confiscate your colleague's laptop
  - Immediately report the incident to the Department's Office of Internal Affairs.

## KNOWLEDGE CHECK

- 6. I receive a call from another agency saying their system is down and they need some information immediately. They want me to provide them with taxpayer information. I am not exactly sure who the person is but I am always happy to help out another agency. It's okay to provide them with the information they are looking for.
  - True

That's not the correct answer. Scam artists may pose as Tax Department or Government employees to obtain confidential information. Please refer to your supervisor or contact the Disclosure Office before disclosing any information.

- **False**
- 7. You observe a colleague on his laptop posting confidential tax information on Facebook about different taxpayers. In this situation you must:
  - Do nothing. Confidential information posted by my colleague on Facebook is not my
  - Call the taxpayer to inform them of the unauthorized disclosure of their tax information
  - Immediately confiscate your colleague's laptop

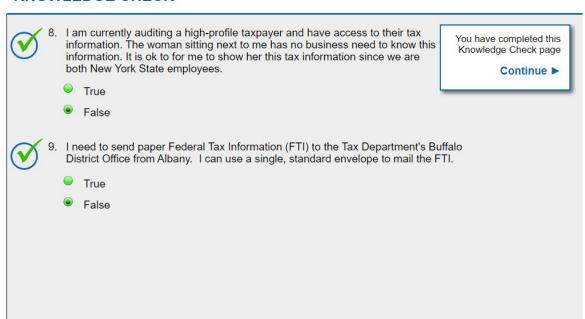
That's not the correct answer. All Department employees are to report any work-related incident that they believe constitutes an information security breach or unauthorized disclosure of confidential tax information or private information.

Immediately report the incident to the Department's Office of Internal Affairs.









## **KNOWLEDGE CHECK**

- 8. I am currently auditing a high-profile taxpayer and have access to their tax information. The woman sitting next to me has no business need to know this information. It is ok to for me to show her this tax information since we are both New York State employees.
  - True
  - **False**

That's not the correct answer. You cannot disclose any information about this taxpayer unless: (1) You are authorized to disclose the information and (2) the person(s) you are disclosing to are authorized employees with a business need to know.

- 9. I need to send paper Federal Tax Information (FTI) to the Tax Department's Buffalo District Office from Albany. I can use a single, standard envelope to mail the FTI.
  - True
  - **False**

That's not the correct answer. Federal Tax Information sent to another location must be double sealed (one envelope inside another envelope).



- Under Section 7213 of the Internal Revenue Code, and individual who is found guilty of making unauthorized disclosure of Federal Tax Information could face:
  - A misdemeanor, a fine up to \$100, up to 6 months in jail, or both.
  - A misdemeanor, a fine up to \$1,000, up to 1 year in prison, or both. | Cost of Prosecution. | Possible Disciplinary Action.
  - A felony, a fine up to \$5,000, up to 5 years in prison, or both. | Cost of Prosecution. | Possible Disciplinary Action.
  - A felony, a fine up to \$10,000, up to 5 years in prison, or both. | Cost of Prosecution. | Possible Disciplinary Action.

### **KNOWLEDGE CHECK**

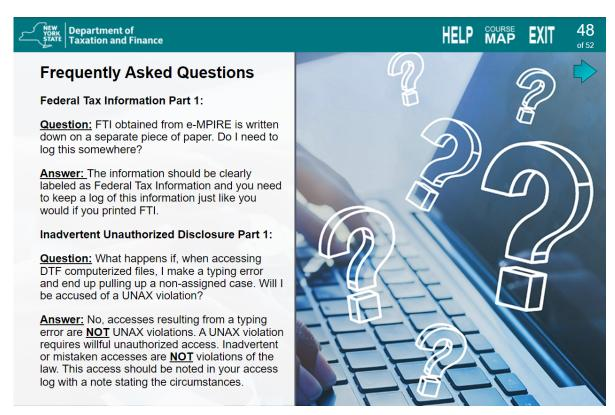
- 10.Under Section 7213 of the Internal Revenue Code, and individual who is found guilty of making unauthorized disclosure of Federal Tax Information could face:
  - A misdemeanor, a fine up to \$100, up to 6 months in jail, or both.
  - A misdemeanor, a fine up to \$1,000, up to 1 year in prison, or both. | Cost of Prosecution. | Possible Disciplinary Action.
  - A felony, a fine up to \$5,000, up to 5 years in prison, or both. |
     Cost of Prosecution. | Possible Disciplinary Action.
  - A felony, a fine up to \$10,000, up to 5 years in prison, or both. |
     Cost of Prosecution. | Possible Disciplinary Action.



- 11. Bill, a New York State Tax Department employee observes his coworker, Jane accessing Federal Tax Information for a high profile taxpayer. Jane tells Bill that she does not have a case assigned to him for the taxpayer. She says she was curious to know how much income the taxpayer reported on their tax return. How should Bill report this incident?
  - He does not need to report anything since it really does not concern him.
  - He should wait until the end of the week and then call the IRS to report the incident.
  - He should report the incident to the Office of Internal Affairs via email at DTFOIA@tax.ny.gov or by calling them at (518) 451-1566.
  - He should tell Jane to stop illegally accessing tax information and report the incident to her supervisor.

### KNOWLEDGE CHECK

- 11. Bill, a New York State Tax Department employee observes his coworker, Jane accessing Federal Tax Information for a high profile taxpayer. Jane tells Bill that she does not have a case assigned to him for the taxpayer. She says she was curious to know how much income the taxpayer reported on their tax return. How should Bill report this incident?
  - He does not need to report anything since it really does not concern him.
  - He should wait until the end of the week and then call the IRS to report the incident.
  - He should report the incident to the Office of Internal Affairs via email at DTFOIA@tax.ny.gov or by calling them at (518) 451-1566.
  - He should tell Jane to stop illegally accessing tax information and report the incident to her supervisor.



# **Frequently Asked Questions**

#### Federal Tax Information Part 1:

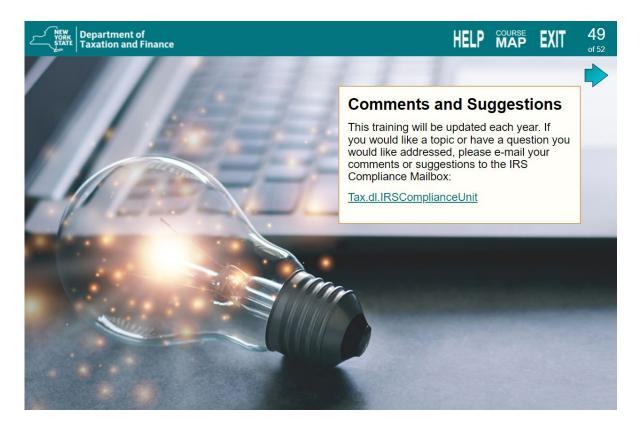
**Question:** FTI obtained from e-MPIRE is written down on a separate piece of paper. Do I need to log this somewhere?

<u>Answer:</u> The information should be clearly labeled as Federal Tax Information and you need to keep a log of this information just like you would if you printed FTI.

#### **Inadvertent Unauthorized Disclosure Part 1:**

**Question:** What happens if, when accessing DTF computerized files, I make a typing error and end up pulling up a non-assigned case. Will I be accused of a UNAX violation?

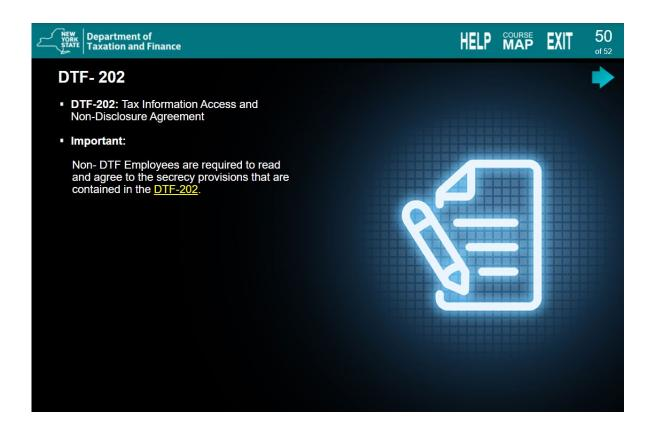
<u>Answer:</u> No, accesses resulting from a typing error are <u>NOT</u> UNAX violations. A UNAX violation requires willful unauthorized access. Inadvertent or mistaken accesses are <u>NOT</u> violations of the law. This access should be noted in your access log with a note stating the circumstances.



# **Comments and Suggestions**

This training will be updated each year. If you would like a topic or have a question you would like addressed, please e-mail your comments or suggestions to the IRS Compliance Mailbox:

Tax.dl.IRSComplianceUnit



# **DTF-202**

- DTF-202: Tax Information Access and Non-Disclosure Agreement
- Important:

Non- DTF Employees are required to read and agree to the secrecy provisions that are contained in the <u>DTF-202</u>.

# Acknowledgement

By completing this training, I acknowledge that:

Please place a check mark in each of the boxes below by clicking each box to accept the corresponding statement.

I understand the concepts provided within the training.

I understand that the unauthorized access, disclosure and/oracquisition of confidential information is a crime.

I agree never to view any confidential information that is not part of my regular job responsibilities.

I have read the provisions in the *Public Officers Law* (Section 73 and Section 74 provisions for all state officers, employees and party officers).

I have read the <u>DTF 202</u>, <u>Tax Information Access and Non-Disclosure Agreement</u> (For Contractors and other Non-DTF employees).

Print name	Signature
Date	Email address