## ST-101 Annual Instructions

Instructions for Form ST-101 New York State and Local Annual Sales and Use Tax Return

The New York State Tax Department is dedicated to answering any questions you have about sales and use taxes. Please call our Business Tax Information Center at 1 800 972-1233 for assistance.

## or

Visit our Web site at: <u>http://www.tax.state.ny.us</u> for updated tax news, downloadable tax forms, links to related sites, and other information.

New York -
New York State Department of Texation and Finance New York State and Local Amuai Sales and Use Texat
Allow York State and Local Allow Annual Sales and Use Tax Return Allow Annual Sales And Sale
Sides Tax Kerefination Number V
Cepti Name Print Annual ST. 10-
Street Address
City sau
Oly, Sate, Zip Coop Place Address Label Here
No XX DULY Check that them if your Media low
Fixed activities     Fixe
How the first state of the bit where the bit will be bit and the bit state of the state of
Step 1 of co
NO TAK DULY:       File has falleren if yer steal faller if yer steal faller die alsone yer steal fall
Address Code to the star star find and ten of your what first due 14 should be then find your what when the star when the s
Step 2 of 9 Identify Required Schedules Conservices Banks on promoted and whether the same of the start start of the start sta
Adquired Schednice where services amount. Sance dollary in Box 1
Under the Complete In Instruction
veed to obtain acted/schedule/
Answer         Memory         Complete processing from nonservative from nonser
Media         Description         Media         Description         Descriptin         Descriptin         Descrip
Lee Schodule FR to record real eleves and expected out and expected activity     Lee Schodule FR to record real eleves to record activity     Lee Schodule FR to record real eleves to record activity     Lee Schodule FR to record real eleves to record activity     Lee Schodule FR to record real eleves to record activity
An and services and services activity of services activity of the servi
FR / from investory and no report active and no record taxes.
interesting of motor
Tamut Use Scheet
Direct Schedule N for most state of coloning and formary and formary in the schedule of
1999, and a use lax due
Very Use Schedule N to repeat
Antimode: providers of parking services and sales of certain an (Form ST-100-5ATT) for arking services and sales of certain an
Los Carlog de Jong de Jon
Use Schedule U to measure in New York City.
- ing, maintaining, or and taxable number
-stricing of production materials
Umail         Use Schoolae to Lon work and also Schoolae NATT           Umail         Use Schoolae to Lon work and also Schoolae NATT           Schoolae to Lon work and also Schoolae to Also Schoolae NATT         Image: Schoolae to Lon work and also Schoolae NATT           Schoolae cot and Nub For rectorcal tas aprenerse filter requirement filter requirement to Schoolae to Ansatology and antipation of School Also Schoolae to Ansatology and also Schoolae to Ansatology and also Schoolae to Ansatology (Farm School Also School Also Schoolae to Ansatology and also Schoolae to Ansatology and also Schoolae to Ansatology (Farm School Also School Also Schoolae to Ansatology and also Schoolae to Also Schoolae to Ansatology (Farm School Also School Also Schoolae to Also Schoolae
Page 1 Strong
Pege 1 87-101 (200) Relier to Protocoling /Form 57-101-(1 // Jou Area quastions or need help. Make pure you keep a competitive Copy for Journal J
resp. Make sure you know
i var recorde



# Please read this section before completing your return.

## **Change Affecting All Filers**

Annual Filing Period: As of March 1, 1999, the annual filing period runs from March through February (instead of June through May). Therefore, the return covered by this filing period is March 1, 1999, through February 29, 2000.



## Quarterly Filers Who Converted to Annual Filing

Even if you filed one or more quarterly returns for this annual period and then changed to annual filing status, you must enter your sales and tax information on Form ST-101 and all required schedules for the **entire** annual period. You will be able to claim a credit in Step 5 for taxes you paid with your quarterly returns. See Bullet 16.

## **Filing Requirements**

Annual Filing Threshold: Filers who expect to owe more than \$3000 in tax for the annual filing period must file quarterly (or possibly monthly) returns. In determining what you expect to owe, you should consider recent tax law and rate changes. Call 1 800 972-1233 to change to quarterly filing status and to obtain the necessary forms.

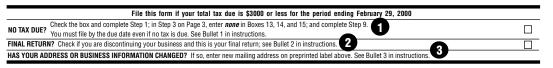
*Quarterly Filing Threshold:* If your combined total of taxable receipts, purchases subject to tax, hotel rents, and amusement charges is \$300,000 or more in a quarter, or if you are a distributor as defined under Article 12-A and you have sold a total of 100,000 gallons or more of motor fuel or diesel motor fuel (taxable or nontaxable), you must file monthly returns beginning with the first month of the next sales tax quarter. Call 1 800 972-1233 immediately to change to monthly filing status and to obtain the necessary forms.

Show and Entertainment Vendors: These vendors, previously restricted from filing annually, may now do so if they meet the conditions for annual filing.

Page 2 ST-101-I (2/00)

# INSTRUCTIONS

## Entries in these examples are fictional. Do not use these figures when completing your return.



#### No Tax Due? 1

You must file a return even if you had no taxable sales and made no purchases subject to tax. Check the box, enter your gross sales and services in Box 1 and write none in Boxes 13, 14, and 15 on Page 3, Step 3. Then go to Step 9.

Note: You may be subject to penalty and interest if you do not file a return by the due date or do not pay in full.

Telefilers: If you are enrolled in the Telefile program and you have no tax due this period, call 1 888 829-3769 and follow the verbal

instructions. Keep the confirmation number given at the end of the transaction as your proof of filing. Do not file a paper return for this period.

#### **Final Return** 2

If you have permanently discontinued your business, check the box that follows Final Return, complete the back of your sales tax Certificate of Authority, and attach it to your Form ST-101. (If you are unable to return your certificate, attach an explanation.)

#### **Change of Address or Business** 3 Information

If you need to update your sales tax mailing address, enter your correct address on the label we provided. If you need to change your address for other New York taxes, or change other business information such as the name, identification number, physical address, or owner/officer information, complete and send in Form DTF-95, Change of Business Information. Obtain forms through Fax-on-Demand, Internet Access, or call one of the Telephone Assistance numbers listed in the NEED HELP? section on Page 4.

Step 1 of 9	Calculate Gross Sales and Services	Enter total gross sales and services (to nearest dollar) in Box 1	1 3,938.00
Sales tax sho	ould not be included in the gross sales and	d services amount. See Bullet 4 in instructions.	-4
Step 2 of 9	Identify Required Schedules	Complete any necessary schedule(s) and proceed to Step 3. <b>Need to obtain schedules?</b> See <b>For Assistance</b> on Page 4 of	f this form.
Annual Schedule	Description 5		Check the box for each schedule you are attachin
SCHEDULE	Use Schedule A to report tax and taxa	able receipts from sales of food or drink (restaurant	
n Calcula	ate Gross Sales and Services	Diesel Motor Fuel. Sales tax should also be ex	cluded from this

Enter the total taxable, nontaxable, and exempt sales from your New York State business locations and from locations outside New York State delivered into the state in Box 1. Do not include sales from Schedule FR, Sales and Use Tax on Motor Fuel and

amount.



Determine which schedules, if any, you are required to complete and file with Form ST-101. Brief descriptions of Schedules

Step 3 of 9 Calculate Sales and Use Taxes			umn C able Sales I Services nearest dolla	-	Column D Purchases Subject to Tax (to nearest dollar)	Column E X Tax Rate	Column F Sales and Use Taxes (C + D) x E		
Enter total of Schedule (if any) in Box 2		$\mathbb{N}$		///	ΛΙΙΙΙΙΙΙΙΙΙΙΙΙΙ	W///////	2		
	N + U	3	1000	.00	4 <b>0</b> .00		5 1	82	50
Column A Taxing Jurisdiction	Column B Code		•			<b>M</b>			
New York State only	NE 0002	1	8	.00	.00	.04 (4%			
Albany County	AL 0179		1549	.00	0.00	.08 (8%	.) <b>1</b> 2	23	92
► Allegany County	AL 0215			.00	.00	.08 (8%			
<ul> <li>New York State/MCTD (fuel, utilities &amp; theatrical supplies)</li> </ul>	NE 8040		300	.00	65.00	.0425 (41/4%	»)	15	51
New York City - local tax only (Enter Box 9 amount into Step 7B)	NE 8010	9		.00	.00	.04 (4%	)		
Column subtotals from Page 2, Boxes 6	6, 7 and 8:	10	2549	.00	11 <b>0</b> .00		12 3	06	42
Colur	mn Totals:	13	2849	.00	14 <b>65</b> .00		15 3	21	93

#### **Calculate Sales and Use Taxes**

If you are filing Schedule FR, enter the amount from Box 16 of 6 Schedule FR in Box 2 on Page 2 of Form ST-101.

If you are filing Schedule A, B, H, N, or U (or any combination of these), enter the combined totals from the completed schedules in Boxes 3, 4, and 5 on Page 2 of Form ST-101. (Do not include amounts from Schedules CT and NJ.)

#### Columns A & B – Taxing Jurisdiction and Code

Each sale of property and services, and each purchase subject to tax should be reported for the jurisdiction in which the sale was made and delivered, and where the purchase was used. Do not report any sale or purchase already reported on a schedule on these jurisdiction lines.

## **Reporting New York City Taxes**

Use the New York City - local tax only 4% tax rate line to report sales in the city of New York for:

1) fuel and utility services used in the production of property for sale, and 2) installation, repair, and maintenance services to property used in farming. Do not report these transactions on the New York City/State combined tax 81/4% tax rate line.

Use the New York State/MCTD 41/4% tax rate line to report purchases of fuel and utility services subject to sales tax at 81/4%, for which you paid 4% NYC tax, and for sales or purchases of theatrical supplies which are exempt from New York City tax. Note: Report fuel or utilities used for residential purposes on Schedule B.

#### 8 Report taxable sales for each jurisdiction in New York State

Column C – Taxable Sales and Services

where delivery of sales and services occurred. Do not include sales tax in this amount.

#### Credits against sales and services

Reduce the amount of taxable sales and services to be entered on a jurisdiction line by the amount of any credits related to that jurisdiction. If the result is a negative number, enter it in parentheses. Examples of credits to be claimed in this manner follow:

- Tax paid on property purchased in bulk or on property fabricated, assembled, processed, printed, or imprinted in one jurisdiction, that was shipped for use in another jurisdiction.

- Tax paid on cancelled sales, returned merchandise, and bad debts. - Tax paid by a veterinarian on certain drugs and medicines used in veterinary services

- Tax paid on construction materials resold or incorporated into realty in another jurisdiction. (Unless the materials were used out of state or otherwise exempt, tax should be reported on the materials.) Note: Other credits against sales tax should be claimed in Step 5.

#### Column D – Purchases Subject to Tax 9

- Purchases outside New York: Report the full amount of purchases made outside New York of tangible personal property and services used in your business in New York.

- Purchases in New York in one jurisdiction/use in another jurisdiction: If

A. B. FR. H. N. and U are included on the front of Form ST-101. For more detailed information, see the specific schedule. Complete the required schedules, if any, check the appropriate boxes; and proceed to Step 3.

If you are filing Annual Schedule CT or Annual Schedule NJ, or both, do not enter the sales information from the schedules onto Form ST-101, but **do** include the amount of tax due to New Jersev and Connecticut, along with the amount due from Form ST-101, in your check or money order

Schedule CT is used by those taxpayers registered in the Connecticut/New York reciprocal tax agreement to report sales subject to Connecticut tax. Schedule NJ is used by those taxpayers registered in the New Jersey/New York reciprocal tax agreement to report sales subject to New Jersey tax.

the tax rate is higher in the jurisdiction where you purchased tangible personal property or services used in your business than the tax rate in the jurisdiction where your business is located, report the full amount of such purchases.

In either of the cases above, you may be able to claim a credit for tax paid on such purchases in Step 5. See Bullet 16

Do not include in Column D purchases of property or services purchased for resale or which are exempt

**Contractors:** Also report materials purchased in one jurisdiction that are incorporated into realty in another.

#### Column E - Tax Rate

Ð Tax rates for the applicable periods are printed in Column E in both decimal and percentage formats.

Column F - Sales and Use Taxes

Ð For each jurisdiction for which you reported sales, purchases and/or credits, add the amounts in Columns C and D, then multiply the total by the tax rate in Column E, one line at a time. Enter the result in Column F.  $(C + D) \times E = F$ 

This result may be a net credit, which you should identify by enclosing it in parentheses. Note: Any net credits should be subtracted when totaling the column

#### Column Totals

Ð On Page 2, separately subtotal Columns C (Box 6), Column D (Box 7), and Column F (Box 8). Include the amounts from Schedules, listed in Boxes 2, 3, 4, and 5, when subtotaling each column. Transfer the Box 6, 7, and 8 amounts to Page 3, Boxes 10, 11, and 12, respectively.

On Page 3, separately total Column C (Box 13), Column D (Box 14), and Column F (Box 15). Include the column subtotals from Page 2, in Boxes 10, 11, and 12, when totaling each column. Enter Box 15 amount in Step 6.

Step 4 of 9 Calculate Special Taxes	Internal Code	Column G Taxable Receipts (to nearest dollar)	3	Column <b>K Tax Rat</b> e decimal		÷	Column J <b>Special Taxes</b> (G x H)	Due	
Passenger Car Rentals	PA 0003		.00	.05	(5%)		1		
Information & Entertainment Services Furnished via Telephony & Telegraphy	IN 7009	310	.00	.05	(5%)			15	50
			Т	otal Spe	cial Taxes	: 1	6	15	50

Step 5 of 9 Calculate Tax Credits and Advance Payments	Internal Code Column K Credit Amount		
Credit for prepaid sales tax on cigarettes 15 16	CR C8888		
Credits against sales or use tax (see Bullet 16 in instructions)		63	50
Advance Payments (as reported on Form ST-330)		25	00
	Credits and Advance Payments: 17 18	88	50

### Calculate Tax Credits and Advance Payments

**Credit for Prepaid Sales Tax on Cigarettes** Œ Enter your credit for prepaid sales tax on cigarettes, if any, in Column K.

#### **Credits Against Sales or Use Tax** 16 (attachments required)

Enter the total amount of other credits or refunds of sales tax you are claiming (excluding the vendor collection credit). You must keep records to validate all credits and refunds claimed, and attach to your return the forms or explanations that verity them. Do not enter any credits that were claimed on jurisdiction lines in Step 3.

#### Credits that may be claimed in Step 5 include:

- Credits where the tax rate for the jurisdiction in which tax was paid is different from the tax rate in the period in which the credit is claimed.

Example: You paid 8% tax, filed your return, then the payment was cancelled. The tax rate changed to 7%. You are still entitled to claim the 8% credit

- Credit for an overpayment made in a prior period not previously claimed.

- Credit for an payment made for a quarterly period included in this annual period.

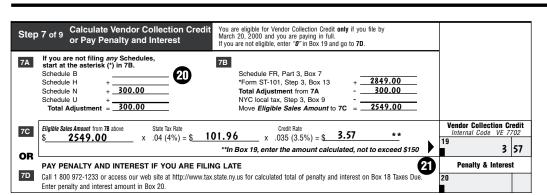
- Credit for sales tax paid against additional tax on purchases reported in Column D. (Included are credits for taxes paid in another jurisdiction in New York or to another state.)

Note: Any credit against tax taken in Step 5 should be based on the amount of tax paid or paid over at the time of the original transaction.

#### Contractors can take:

- Credit for state tax and some local taxes paid on certain construction materials in economic development zones (EDZ).





#### **Calculate Vendor Collection Credit** or Pay Penalty and Interest

#### **Vendor Collection Credit** 20

The Tax Law provides you with a credit for your collection of state sales tax from your customers. You may not include in the credit computation any use tax paid or any local tax collected The maximum vendor collection credit you can claim on your return is \$150.

You can receive this credit only if you file your return on time and pay the full amount due. If you file on time but do not pay the full amount due, or if you file late, you cannot claim this credit. Enter "O" in Box 19 and go to Step 7D.

If you qualify, calculate your vendor collection credit in Step 7. If the result is less than \$150, enter the result in Box 19. If the result is equal to or more than \$150, enter only \$150 in Box 19.

To order forms, call 1 800 462-8100

7A - If you completed Schedules B, H, N, and/or U, enter the appropriate amount (see each schedule for the amount to enter). Schedule A is not included as no adjustment is needed. Add the amounts in 7A and enter the total on the Total Adjustment line. Note: if you did not complete any schedules, skip Step 7A and start at the asterisk in 7B.

7B - If you completed Schedule FR, enter the amount from Box 7 of that form. Fill in the lines as applicable, and add or subtract them according to the math symbols provided. Enter and **add** the amount from Form ST-101, Page 3, Box 13. Enter and subtract the Total Adjustment from 7A, if any. Enter and subtract the amount from Form ST-101, Page 3, Box 9\*. Enter the result of the addition and subtractions on the Eligible Sales Amount line. Transfer this amount to 7C.

\*New York City only: If you reported sales on the New York City 4% tax rate line (Page 3, in Box 9), enter this amount in Step 7B. As local sales, they do not qualify for the vendor collection credit.

#### **Calculate Special Taxes**

Enter taxable receipts from sales or uses of B passenger car rentals and of information and entertainment services furnished via telephony and telegraphy on the appropriate lines in Column G. Multiply the taxable receipts (Column G) by 5% (.05). Enter the resulting tax in Column J.

Add the two lines in Column J and enter the total in Box 16. Also enter the Box 16 amount in Step 6.

- Credit for additional tax paid on property incorporated into realty according to a preexisting lump-sum or unit price contract, where the additional tax is the result of a rate increase. Note: Form AU-11, Application for Credit or Refund, should also be filed for any of these contractor transactions.

## Advance Payments


Enter the total amount of any advance payments that were reported on and paid with Form ST-330, Sales Tax Record of Advance Payment.

**Total Tax Credits and Advance Payments** Add Column K and enter the total in Box 17. Also enter Box 17 amount in Step 6.

## Calculate Taxes Due

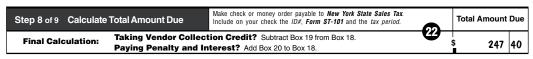
Enter the amounts from Box 15, Sales and Use Taxes; Box 16, Total Special Taxes; and Box 17, Total Tax Credits and Advance Payments in the appropriate spaces. Add Boxes 15 and 16, and subtract Box 17. Enter the result in Box 18.

7C - Calculate your Vendor Collection Credit by multiplying the Eligible Sales Amount from 7B by the state tax rate, then multiplying the result by the credit rate. If the credit amount is \$150 or less, enter the credit in Box 19. If it is more than \$150, enter \$150 in Box 19.



If you are filing your return late or not paying the full amount due, or both, you owe penalty and interest, and cannot claim a vendor collection credit. Penalty and interest are calculated on the amount of tax due from Box 18 The minimum penalty for late filing is \$50. Late payment and underpayment also result in interest charges; interest rates are adjusted quarterly and compounded daily.

To determine your penalty and interest amount, call 1 800 972-1233. A Tax Department representative will calculate the correct amount for you. Or you can use our web site at http://www.tax.state.ny.us to determine your penalty and interest. Enter the total penalty and interest in Box 20



## Calculate Total Amount Due

If you were eligible for and claimed the vendor collection credit in Step 7, subtract the Box 19 credit amount from Box 18 (taxes due) and enter the result. If you are not claiming the vendor collection credit and not entering penalty and interest, enter the Box 18 amount as your Total Amount Due.

#### Payment Information

If you do not file Schedule CT or NJ, make your check or money order for the Total Amount Due payable to **New York State Sales**  **Tax.** If you are filing Schedule CT or NJ, or both, include in your payment amount any tax due with those schedules and with Form ST-101.

On your check or money order, write your sales tax ID#, *Form ST-101*, and the tax period (*3/1/99 - 2/29/00*) you are reporting. Enclose your payment with Form ST-101 to ensure that your payment is properly credited to your account.

If you are filing late and you entered penalty and interest in Box 20, add Box 20 to Box 18 (taxes due) and enter the result.

Step 9 of 9 Sign and Mail this Return	Must be postmarked by <b>Monday, March 20, 2000</b> , to be considered timely filed. See diagram below for complete mailing information.
Printed Name of23	Title
Signature of Taxpayer	

#### Sign and Mail this Return

#### **Signatures Required**

If you are a sole proprietor, you must sign the return and print your name, title and telephone number.

If you are filing this return for a corporation, partnership or other type of entity, an officer, employee or partner must sign the return on behalf of the business, and print his or her name, title and telephone number.

If you do not prepare the return yourself, sign and provide the requested taxpayer information. The preparer must also sign the return and print his or her name, address and telephone number.

Make sure you keep a copy of your completed return for your records.

#### Where To Mail Your Return and Attachments

Use the enclosed preprinted return envelope to mail your return and attachments. If you are using your own envelope, use the flowchart on page 4 of Form ST-101 to determine where to send your completed return, attachments, and payment. If you are not using the U.S. Postal Service, see *Private Delivery Service Address* below.

#### **Private Delivery Service Address**

If you are using a *private delivery service* rather than the U.S. Postal Service, you must send your return to a different address than those shown in the flowchart on Page 4 of Form ST-101.

Private Delivery Service Address (continued)

ALBANY NY 12211

Address your return envelope to: THE CHASE MANHATTAN BANK NYS GOVERNMENT TAX PROCESSING 12 CORPORATE WOODS BLVD. 4TH FLOOR

## Need help?



**Telephone Assistance** is available from 8:30 a.m. to 4:25 p.m. (eastern time), Monday through Friday.

1 800 972-1233
1 800 225-5829
1 800 462-8100
(518) 485-6800



Fax-on-Demand Forms - Forms areavailable 24 hours a day,1 800 748-36767 days a week.1



Internet Access - http://www.tax.state.ny.us



Hotline for the Hearing and Speech Impaired -1 800 634-2110 from 8:30 a.m. to 4:25 p.m. (eastern time), Monday through Friday. If you do not own a TDD, check with independent living centers or community action programs to find out where machines are available for public use.



**Persons with Disabilities -** In compliance with the Americans with Disabilities Act, we will ensure that our lobbies, offices, meeting rooms and other facilities are accessible to persons with disabilities. If you have questions about special accommodations for persons with disabilities, please call 1 800 225-5829.



If you need to write, address your letter to:

NYS TAX DEPARTMENT TAXPAYER ASSISTANCE BUREAU TAXPAYER CORRESPONDENCE W A HARRIMAN CAMPUS ALBANY NY 12227

## **Privacy notification**

The right of the Commissioner of Taxation and Finance and the Department of Taxation and Finance to collect and maintain personal information, including mandatory disclosure of social security numbers in the manner required by tax regulations, instructions, and forms, is found in Articles 8, 28, and 28-A of the Tax Law; and 42 USC 405(c)(2)(C)(i).

The Tax Department uses this information primarily to determine and administer sales and use taxes or liabilities under the Tax Law, and for any other purpose authorized by law. Failure to provide the required information may subject you to civil or criminal penalties, or both, under the Tax Law.

This information is maintained by the Director of the Registration and Data Services Bureau, NYS Tax Department, Building 8 Room 924, W A Harriman Campus, Albany NY 12227; telephone 1 800 225-5829. From areas outside the U.S. and outside Canada, call (518) 485-6800.