Resident Income Tax Return

New York State • City of New York • City of Yonkers

IT-201-I

Instructions for Form IT-201

(for full-year New York State residents only)

Highlights for 1999 (see page 4 for more detailed information)

- The city of New York nonresident earnings tax has been eliminated for NY State residents for wages or self-employment income earned in New York City on or after July 1, 1999. See page 5 and Form NYC-203.
- The New York City highest effective tax rate is reduced to 3.8276%.
- The Yonkers resident income tax surcharge rate has been decreased to 10% of your New York State tax, reduced by certain credits.
- You may now authorize your paid preparer to receive confidential information from the Tax Department about your Form IT-201. See the instructions for new line 72 on page 33.
- If you are married and filing a joint return, you may qualify for relief from liability for tax. For more information, see new Form IT-285.
- The New York State child and dependent care credit income limits have increased. See the instructions for Form IT-216.
- New York's college savings program lets you save for higher education expenses at eligible schools throughout the country; call 1 877-NYSAVES. Also, see subtractions S-26 and S-27 on page 24.
- You can check the status of your refund on our website.
 See Need help? on the back cover.

- The rules regarding pension and annuity income exclusion of a decedent have been amended. See the instructions for line 27 on page 21.
- Amounts paid by eligible settlement funds, or eligible grantor trusts, to victims or targets of Nazi persecution are now exempt from all state and local taxes. See subtractions S-28 and S-29 on page 24.
- Taxpayers will now be allowed to claim the same depreciation claimed on the federal tax return for property placed in service outside New York State from 1985 through 1993. See addition A-13 on page 19 and subtraction S-17 on page 23.
- If you qualify to claim certain tax credits not listed directly on Form IT-201, you must complete and attach Form IT-201-ATT. See the instructions that begin on page 36.
- Paid preparers must use their same identification number (SSN or PTIN) on New York State returns as was used on the taxpayer's federal return.
- In March, New Yorkers will be receiving their questionnaires for the 22nd Census of the United States. Answer the Census – be part of the count!

E-file ... It's fast, it's easy. It's the way to file.

E-file may be offered as a **free** service to certain filers. See page 9 for details.

This booklet also contains:

- Instructions for Form IT-201-ATT, Itemized Deduction, and Other Taxes and Tax Credits
- Instructions for Form IT-200, Resident Income Tax Return (see pages 42 through 47)
- Instructions for Form IT-214, Claim for Real Property Tax Credit for Homeowners and Renters
- Instructions for Form IT-215, Claim for Earned Income Credit
- Instructions for Form IT-216, Claim for Child and Dependent Care Credit
- Form IT-2104, Employee's Withholding Allowance Certificate and Instructions

From Commissioner Arthur J. Roth:

For the fifth consecutive year, New York continues to be a leader in cutting taxes. Under the leadership of Governor George E. Pataki, virtually every major tax has been reduced, and New Yorkers have saved more than \$19 billion.

In addition to tax cuts, New York is simplifying its tax code – including the elimination of one-fourth of the Tax Department's regulations – encouraging continued economic growth and prosperity, and improving service to you, our customers.

We are utilizing the latest technology to allow taxpayers to access information, forms, and publications instantly through our interactive website, or by fax, 24 hours a day.

Responding to suggestions from taxpayers, we've made our tax forms and instructions easier to understand, and through extended service hours during peak filing seasons, we have made it easier for you to contact us to receive the individual attention you need. If we can help you, please do not hesitate to contact us.

Our personal income tax refund information line – 1 800 443-3200 – allows you to check on the status of your income tax refund free of charge

from the convenience of your home. You can also access our website to check on the status of your refund (at http://www.tax.state.ny.us).

Governor Pataki is committed to continued reduction of taxes throughout New York State, letting you, the taxpayer, keep more of your hard-earned money, so that you can put it to the best possible use for you and your family.

Finally, I would like to remind every New Yorker that on April 1, 2000, the U.S. Bureau of the Census will conduct the 22nd Census of the United States. It is imperative that all New Yorkers respond to the Census to ensure an accurate population count which is critical for ensuring proper representation in Congress, and a fair share of federal budget allocations for the people of New York State. Answer the Census - be part of the count.

Sincerely,

Arthur J. Roth Commissioner

2 TIP How to avoid mistakes that slow down the processing of your return and refund:

 Be sure to check either the Yes or No box at item C.

Item C asks whether or not you can be claimed as a dependent on another taxpayer's federal return. Be sure to check either the *Yes* or *No* box, especially if you are single, since the answer determines the amount of standard deduction allowed.

 Public employee 414(h) retirement contributions must be entered on line 20.

If you are a Tier 3 or Tier 4 member of the New York State and Local Retirement Systems (including the New York State Employees' Retirement System and the New York State Police and Fire Retirement System), New York State Teachers' Retirement System, or an employee of the State or City University of New York who belongs to the Optional Retirement Program or any tier member of the New York City Employees' Retirement System, the New York City Teachers' Retirement System, the New York City Police Pension Fund, the New York City Fire Department Pension Fund, or a member of the Manhattan and Bronx Surface Transit Operating Authority (MABSTOA) pension plan, you must enter the amount of public employee 414(h) retirement contributions you made in 1999 on line 20.

 New York City IRC 125 flexible benefits program must be entered on line 21.

IRC section 125 amounts deducted or deferred from your salary under a flexible benefits program established by the city of New York and certain other New York City public employers must be entered on line 21 of Form IT-201.

 Check the New York standard deduction table on page 25 and make sure that you have claimed the correct standard deduction for your filing status on line 32.

For example, do not claim a head of household filing status and then claim a standard deduction for a single or married filer.

- Complete the New York Dependent Exemption Worksheet on page 25 and enter the line c number on line 34. Some taxpavers make the mistake of entering the number of exemptions that they claimed on their federal return on line 34 of their Form IT-201. In general, federal exemptions include both personal and dependent exemptions. However, only dependent exemptions are allowed on your New York State return. The value of each New York dependent exemption is \$1,000. To ensure that you receive credit for the correct number of New York dependent exemptions, complete the worksheet on page 25 of these instructions before making an entry at line 34 of your return.
- Use the correct New York tax table. Be sure you are using the correct tax table to look up your tax; some taxpayers erroneously use the city tax table to determine their state tax, and vice versa. (The state tax table is on red pages 57 through 64)
- Nonobligated spouses should attach Form IT-280 to their returns. If you are a nonobligated spouse who is filing Form IT-280 to disclaim your spouse's debt, use the original Form IT-280. Do not use a photocopy. To order Form IT-280, see Need help? on the back cover.

enter your refund or amount you owe on the correct line of your return.

Taxpayers sometimes enter the amount they owe on the refund line (line 68) instead of on the amount you owe line (line 70). The taxpayer then expects a refund, when in fact he or she owes tax. This will result in a bill for the tax owed plus interest and possible penalty. This situation can be avoided by making sure that if you owe tax, you enter the amount owed on the correct line and pay this amount when you file your return.

Use your preprinted peel-off label.
The peel-off label on the inside front cover of your income tax packet is designed to speed processing and prevent common errors that may delay refund checks. But do not attach the label until you have completed and checked your return. See Step 5 on page 34 of these instructions.

Amount applied to 2000 estimated tax.

If you elect to apply all or part of the amount overpaid to your 2000 estimated tax, that election generally **cannot** be changed after April 17, 2000 (April 18, 2000, if you file your federal return at the IRS Service Center in Andover, Massachusetts).

Do you need a tax packet?

If you use a paid preparer, or if you use computer software to prepare your return, or if for any other reason you do not need a tax packet mailed to you for next year's taxes, please mark an "X" in the box at item D of your Form IT-201. By marking this box, you will help us reduce printing and mailing costs.

When you check the box, we will send you a preprinted peel-off label that you or whoever prepares your return should use on your 2000 return. Be sure to use your label; if you do not, it may cause a delay in processing your return and your refund, if you are entitled to one.

Americans with Disabilities Act

In compliance with the Americans with Disabilities Act, we will ensure that our lobbies, offices, meeting rooms and other facilities are accessible to persons with disabilities. If you have questions about special accommodations for persons with disabilities, please call the information numbers under *Need help?* on the back cover.

Table of contents 3

Commissioner's message front cover	Line instructions for Form IT-201 (continued)	
How to avoid mistakes (inside front cover) 2	Standard deduction table	
Highlights for 1999 4	Dependent exemption worksheet	
rightinghts for 1999 4	NYS tax computation: worksheets 1 and 2 25	
	Credits and other taxes (lines 37-53)	
General information 5	NYS household credit tables 26	
Who must file5	City of NY household credit tables 27	
Residents of NY State, NY City, and Yonkers 5	Yonkers worksheet	
Nonresidents of NY City and Yonkers 5	Voluntary gifts/contributions (line 55)	
Partnerships/limited liability companies	Payments and refundable credits (lines 57-65) 29	
Estates and trusts 5	NYS child and dependent care credit (line 57) 29	
Homeowners and renters 5	NYS earned income credit (line 58)	
Farmers' school tax credit 6	Real property tax credit (line 59)	
Earned income credit 6	City of NY school tax credit (line 60)	
Child and dependent care credit 6	Refund or amount you owe (lines 67-71)	
City of New York school tax credit 6	Disclaiming of spouse's debt (line 68) 32	
Deceased taxpayers 6	Direct deposit (lines 68a, b and c)	
Innocent spouse relief 6	Estimated tax/estimated tax penalty	
Members of the armed forces 6		
Nonresidents and part-year residents 6	Steps 4 through 9 for preparing your return 34	
Resident, nonresident and	Peel-off label, death of taxpayer,	
part-year resident defined6	receive your refund, sign your return	
Your rights under the Tax Law 7	Return assembly, checklist,	
Which form to file	preaddressed envelope	
Can you file Form IT-200 instead of IT-201? 8		
Worksheet for figuring which deduction is larger 8 Electronic tax filing	Instructions for Form IT-201-ATT 36	
Other forms you may have to file	NY State itemized deduction (lines 1-14) 36	
When to file	Adjustment worksheets 1, 2, 3, and 4 37	
Extension of time to file	Other NY State taxes (lines 15-32) 38	
Where to file11	Other city of NY taxes (lines 33-37) 39	
Private delivery services 11 and 35	Other tax credits (lines 38-67)	
Privacy notification11	Nonrefundable credits (lines 38-55)	
Reminders 12	Refundable credits (lines 56-67)	
Penalties and interest13	Claim of right credit (lines 64-66) 41	
Voluntary gifts/contributions 13 and 14	Line instructions for Form IT-200 42	
Stone 1 2 and 2 for proporing value return		
Steps 1, 2 and 3 for preparing your return 14	Instructions for Form IT-214 48	
Line instructions for Form IT-20115	Instructions for Form IT-21551	
	Instructions for Form IT-21653	
Filling in your tax return		
Items A, B, D, and E	New York State Tax Table (red)57	
Joint and several tax liability	City of New York Tax Table (white)65	
Federal income and adjustments (lines 1-18) 16		
Simplified instructions with worksheet	School districts and code numbers73	
New York additions (lines 19-21)	Form IT 2404 and instructions	
Public employee 414(h) retirement	Form IT-2104 and instructions	
contributions (line 20)		
NY City IRC 125 amounts; A-20 (line 21)	Index to instructions inside back cover	
New York subtractions (lines 23-28)		
Pensions of NYS, local & federal govts 21	Need help? (phone and fax numbers,	
Pension and annuity income exclusion	internet access) back cover	
Tax computation (lines 32-36)	Resolving tax problems back cover	
Standard or itemized deduction 25		

4 Form IT-201 highlights for tax year 1999

Repeal of city of New York nonresident earnings tax for residents of New York State

The city of New York nonresident earnings tax has been eliminated for New York State residents for wages or self-employment income earned in New York City on or after July 1, 1999. For more information, see page 5 and Form NYC-203, City of New York Nonresident Earnings Tax Return.

New York City tax rate reduced

The city of New York highest effective tax rate is reduced to **3.8276%**.

Yonkers resident income tax surcharge rate decreased

For tax year 1999, the city of Yonkers resident income tax surcharge rate has been decreased from 15 percent to **10** percent of your New York State tax, reduced by certain credits.

New line 72; taxpayer authorization for paid preparers

If you are using a paid preparer to complete your 1999 Form IT-201, you may now authorize your paid preparer (or other employees of his or her firm) to receive confidential information from the Tax Department relevant to your income tax return. For more information, see the instructions for **new line 72** on page 33 and be sure to mark an "X" in either the *Yes* or *No* box.

Innocent spouse relief

You may qualify for relief from liability for tax on a joint return if 1) there is an understatement of tax because your spouse omitted income or claimed false deductions or credits, or 2) you are divorced, separated, or no longer living with your spouse, or 3) given all the facts and circumstances, it would be unfair to hold you liable for the tax. For more information, see new Form IT-285, Request for Innocent Spouse Relief.

New York State child and dependent care credit income limits increased

You may now have New York adjusted gross income up to \$35,000 and receive 100% of the federal child care credit. If your New York adjusted gross income is more than \$35,000 but less than \$50,000, the credit is phased down to 20% of the federal credit. For more information, see **Form IT-216**, *Claim for Child and Dependent Care Credit*.

New York's college savings program

New York's college savings program is an easy way for anyone to save for higher education expenses. You can deduct up to a maximum of \$5,000 per year of the amount you contributed to the account. If you and your spouse are each account owners, you each may deduct up to a maximum of \$5,000. The program offers other significant tax benefits, low investments, and professional investment management. Savings can be used at any eligible school in the country. For more information, call 1-877-NYSAVES or visit

www.nysaves.org

Also, see subtraction **S-26**, *College tuition savings deduction*, and subtraction **S-27**, *College tuition savings distributions*, on page 24.

Pension and annuity income exclusion changed

If you received pension and annuity income of a decedent, regardless of your age, you may reduce your income by the amount of the pension or annuity (up to \$20,000) if the decedent would have been entitled to make this subtraction had the decedent continued to live. For more information, see the instructions for **line 27** on page 21.

Distributions or items of income related to Nazi persecution

The New York State Tax Law has been amended and now also exempts amounts paid by eligible settlement funds, or eligible grantor trusts, to victims or targets of Nazi persecution from all state and local taxes. For more information, see the instructions for subtractions **S-28** and **S-29** on page 24.

Recent court decision affecting the ACRS deduction

As a result of a recent court decision (R. J. Reynolds Tobacco Co. v City of New York Department of Finance) taxpayers will now be allowed to claim the same depreciation as was claimed on the federal tax return for property placed in service outside New York State in tax years 1985 through 1993.

Since it may be burdensome or unfair to require all taxpayers to switch to Internal Revenue Code (IRC) section 168 depreciation for the subject property, the Tax Department will allow taxpayers, at their option, to continue to use the IRC section 167 depreciation deduction, or to switch to the IRC section 168 depreciation deduction. For more information, see New York addition **A-13** on page 19 and subtraction **S-17** on page 23.

Use Form IT-201-ATT to claim certain tax credits

If you qualify to claim certain tax credits not listed directly on Form IT-201, you must complete and attach **Form IT-201-ATT**, *Itemized Deduction, and Other Taxes and Tax Credits*. Please review the instructions for Form IT-201-ATT that begin on page 36 to be sure that you correctly claim any credits you may be entitled to.

Refund status

You can now check the status of your refund on the Tax Department's website. (See *Internet access* in the *Need help?* section on the back cover.)

Paid preparers

The Internal Revenue Service allows paid preparers to use either their social security number (SSN) or the new federal preparer tax identification number (PTIN) in the paid preparer signature area of 1999 income tax returns. When signing a taxpayer's New York State income tax return, you must enter the same identification number that you used on the taxpayer's federal return, either your social security number or your federal preparer tax identification number (PTIN). If you did not prepare a federal income tax return for the taxpayer, you must use your PTIN if you have one; otherwise, use your social security number.

Watch for your Census questionnaire

On April 1, 2000, the U.S. Bureau of Census will conduct the 22nd Census of the United States. It is critical that all New Yorkers respond to the Census to ensure an accurate count and to see that New York gets its fair share of federal fund allocations and congressional representation. Answer the Census – be part of the count.

- The Census Bureau expects to count more than 18 million people and nearly eight million households in New York State.
- The Census determines the number of representatives that each state will have in the U.S. House of Representatives.
- The Census is used for the distribution of billions of dollars in federal and state funding.
- For every one percent of non-response to the Census mailing, it costs taxpayers \$25 million for needed follow-up activities.
- Most households in New York will receive their Census questionnaire in the mail in mid-March 2000.
- Confidentiality of Census responses is guaranteed under Title 13 of the U.S. Code. Your responses are locked away for 72 years, at which time they become part of the National Archives.

For up-to-the-minute information on New York State tax matters, including matters that may affect your New York State personal income tax return, visit our website at www.tax.state.nv.us.

Who must file

New York residents

You must file a New York State resident return if you meet any of the following conditions:

- You have to file a federal return.
- You did not have to file a federal return but:

your federal filing status would have been:

return or

and you had federal adjusted gross income (plus New York additions)* of more than:

single, and you can be claimed as a dependent on another taxpayer's federal

married filing joint return **or** married filing separate return **or**

head of household or

qualifying widow(er) \$4,000

*(New York additions are explained on pages 18 through 20 of these instructions; see the federal instructions to find your filing status and figure your federal adjusted gross income.)

- You want to claim a refund of any New York State, city of New York or city of Yonkers income taxes withheld from your pay.
- You want to claim a refund of any of the following New York State, city of New York, or Yonkers credits:
 - New York State earned income credit;
 New York State child and dependent
 - New York State child and dependent care credit;
 - Farmers' school tax credit;
 - Investment credit for new businesses;
 - Financial services industry investment credit for new businesses;
 - EDZ investment tax credit and EDZ employment incentive credit for new businesses;
 - Financial sérvices industry EDZ investment tax credit and EDZ employment incentive credit for new businesses
 - EDZ wage tax credit for new businesses;
 - ZEA wage tax credit for new businesses; or
 - Claim of right credit (New York State, city of New York, and Yonkers).
- You are subject to the minimum income tax.
- You are subject to the separate tax on lump-sum distributions.

Did you use federal Form 8814 or federal Form 8615 to report your child's investment income?

If you elected to file federal Form 8814 with your federal return, the amount of your child's investment income over \$1,400 that was included in your federal gross income will be reported on your New York return and taxed at your rate. In this case, you will not file a New York return for your child. However, it will be to your advantage to file a New York return for your child since there will not be any New York tax on the first \$3,000 of your child's investment income. To qualify for filing a New York return for your child, you must first file a federal Form 8615 (instead of federal Form 8814) to report your child's investment income.

Residents of New York City and Yonkers

If you were a New York City or Yonkers resident for the tax year and you have to file a New York State return, report your New York City income tax or your Yonkers resident income tax surcharge on your state return.

Nonresidents of New York City and Yonkers

If you were not a New York City resident for all or part of 1999 but you earned wages or self-employment income from within New York City prior to July 1, 1999, and you have to file a New York State income tax return, you must also file Form NYC-203, *City of New York Nonresident Earnings Tax Return.*

The city of New York nonresident earnings tax for New York State residents has been eliminated for wages or self-employment income earned in New York City on or after July 1, 1999. However, New York State nonresidents are still subject to the nonresident earnings tax on wages or self-employment income earned in New York City on or after July 1, 1999. For more information, see the instructions for Form NYC-203.

If you were not a Yonkers resident for 1999 but you earned wages or self-employment income from within the city of Yonkers, and you have to file a New York State income tax return, you must also file Form Y-203, *City of Yonkers Nonresident Earnings Tax Return*.

If you are married, you cannot file jointly on Form NYC-203 or Form Y-203. If you each have taxable earnings, you must each file a separate Form NYC-203 and/or Form Y-203. Forms NYC-203 and Y-203 are due at the same time as your state return and must be attached to it. For more information, see the instructions for these forms.

Partnerships/limited liability partnerships or companies

Partnerships, limited liability partnerships (LLP) and limited liability companies (LLC), limited liability investment companies (LLIC) and limited liability trust companies (LLTC) that are treated as partnerships for federal purposes, are not subject to the New York State personal income tax but individual members of the partnerships are.

If your partnership has a partner who is a New York State resident, or if the partnership has any income from New York State sources, it must file Form IT-204, *Partnership Return*. If you were a partner, transfer your share of income or loss, deductions and adjustments from Form IT-204 to your Form IT-201. If your partnership carried on a business in New York City, it may also be required to file Form NYC-204, *City of New York Unincorporated Business Tax Partnership Return*.

Since New York State does not administer the New York City unincorporated business tax, do not file your NYC-204 with your state return.

How to get New York City forms

If you need to get forms and instructions from the NYC Department of Finance, you can get them by calling New York City Tax Fax at (718) 935-6114 from the telephone connected to your fax machine or modem (24 hours a day, 7 days a week); by calling New York City Taxpayer Assistance at (718) 935-6000 Monday through Friday between the hours of 9:00 a.m. and 4:30 p.m.; or by using the *Access Finance* kiosks inside the borough offices of the City Collector to print the forms you need. For hours and locations, call (718) 935-6736 and select message 414. You can also access the New York City government website, *NYC LINK*, at

http://www.ci.nyc.ny.us/finance for NYC Department of Finance forms, applications and information.

Estates and trusts

Estates and trusts are subject to the New York State personal income tax. The fiduciary for an estate or trust must file Form IT-205, Fiduciary Income Tax Return. Each beneficiary of an estate or trust must include his or her share of the estate or trust income on Form IT-201. For more information on responsibilities of beneficiaries, see Beneficiaries (estates and trusts) on page 17 of these instructions.

Homeowners and renters

If you are a New York State resident and if your household gross income was \$18,000 or less, you may be entitled to a state tax credit for part of the real property taxes or rent you paid during the year. Qualified persons 65 or older can claim a credit of up to \$375. For qualified persons under 65, the maximum credit is \$75. To claim the credit, complete Form IT-214, Claim for Real Property Tax Credit for Homeowners and Renters, and attach it to your return.

Even if you do not have to file an income tax return, you may still claim the real property tax credit by filing only Form IT-214. For more information, see Instructions for Form IT-214 on page 48 and Publication 22, General Information on New York State's Real Property Tax Credit for Homeowners and Renters.

Who must file (continued)

Farmers' school tax credit

If you are engaged in the business of farming, you may be entitled to an income tax credit for the school district property taxes you paid. To see if you qualify and for more information, see the instructions for Form IT-217, Claim for Farmers' School Tax Credit, and Publications 51, Questions and Answers on New York State's Farmers' School Tax Credit, and 51.1, Update to Publication 51.

Residents of New York State claiming the earned income credit



If you are a New York State resident and claimed a federal earned income credit, you may

be entitled to a state earned income credit. To claim the credit, complete Form IT-215, Claim for Earned Income Credit, and attach it to your return. For more information, see page 51.

Residents of New York State claiming the child and dependent care credit

If you are a New York State resident and claimed the federal child and dependent care credit, you may be entitled to a state child and dependent care credit.

You may still be entitled to claim the state credit even if you did not claim the credit on your federal return or did not have to file a federal return. To be eligible to claim the credit, complete Form IT-216, Claim for Child and Dependent Care Credit, and attach it to your return. For more information, see page 53.

New York City residents

If you are a New York City resident or part-year resident and cannot be claimed as a dependent on another taxpayer's federal return, you are entitled to the **city of New York school tax credit**. The amount of the credit can be as much as \$125, depending on your filing status and age.

If you or your spouse (if married) are a part-year New York City resident and qualify to claim the city of New York school tax credit, you are allowed a portion of the above amounts.

See the instructions for line 60 on page 29.

Even if you do not have to file an income tax return, you may still claim the city of New York school tax credit by filing only Form NYC-210, Claim for City of New York School Tax Credit. For more information, see Form NYC-210. If you are filing a tax return on Form IT-100, IT-201, or IT-203, do not complete Form NYC-210; you claim the credit directly on your return (on Form IT-100, it is computed automatically for you).

Deceased taxpayers

If a taxpayer died before filing a return for 1999, the taxpayer's spouse or personal representative may have to file and sign a return for that taxpayer. A personal representative can be an executor, administrator or anyone who is in charge of the deceased taxpayer's property. If a taxpayer did not have to file a federal return but had New York State tax withheld, a New York return must be filed to get a refund. If a joint federal income tax return was filed for the deceased taxpayer and the surviving spouse, a joint New York State return can be filed on Form IT-200 or Form IT-201, depending on which federal form was filed. The filing due date is the same as if the taxpayer had lived. The person who files the return for the deceased taxpayer should write the taxpayer's first name and date of death in the area indicated at the top of the return.

If a fiduciary or court-appointed representative is filing a return claiming a refund for a deceased taxpayer, the fiduciary or representative must attach a copy of the certificate showing his or her appointment. If you are the surviving spouse, and the refund is not more than \$1,000, the refund will be issued to you. All other filers must attach Form AU-281.17, *Survivor's Affidavit*. Call or write us for this form. See *Need help?* on the back cover of these instructions.

Innocent spouse relief

You may qualify for relief from liability for tax on a joint return if (1) there is an understatement of tax because your spouse omitted income or claimed false deductions or credits, (2) you are divorced, separated, or no longer living with your spouse, or (3) given all the facts and circumstances, it would be unfair to hold you liable for the tax. See new Form IT-285, *Request for Innocent Spouse Relief*, for more information. New Form IT-285 is used only for innocent spouse relief under the three circumstances stated above.

If you want to disclaim your spouse's past-due support or a past-due legally enforceable debt to the Internal Revenue Service or a New York State agency because you do not want to apply your part of a joint refund or refundable credit to a debt owed solely by your spouse, use Form IT-280, Nonobligated Spouse Allocation. Form IT-280 must be completed and attached to the front of your original return when filed. (Also see Disclaiming of spouse's debt at line 68 on page 32.)

Members of the armed forces

If you are a member of the military and a New York State resident, the amount of your military pay that is subject to federal income tax is also subject to New York income tax.

If your permanent home (domicile) was in New York State when you entered the military but you were assigned to duty outside the state, you are still a New York State resident and must file a resident return even if you are presently serving outside New York State.

If your permanent home (domicile) was in New York State when you entered the military but you meet the conditions for nonresident status, your military pay is not subject to New York income tax.

If you are stationed in a foreign country when your return is due and you qualify for an automatic two-month extension of time to file your return, you are automatically granted a two-month extension of time to file your New York return. If you are or were a member of the armed forces or support personnel who served in a qualified hazardous duty area as part of Operation Allied Force, see Publication 361, New York State Income Tax Information for Military Personnel and Veterans, for more information regarding tax relief

City taxes — If you were a New York City or Yonkers resident when you entered the military and if your military pay is subject to New York State income tax, it is also subject to New York City or Yonkers taxes. However, if you meet the conditions for nonresident status, your military pay is not subject to the New York City or Yonkers nonresident earnings tax.

Nonresidents and part-year residents

If you were a nonresident of New York State and received income in 1999 from New York State sources, or if you moved into or out of New York State in 1999 (see *Resident*, nonresident and part-year resident defined below), you must file Form IT-203, Nonresident and Part-Year Resident Income Tax Return. For more information, see the instructions for Form IT-203.

City taxes — If you changed your New York City or Yonkers resident status during the year, you must complete Form IT-360.1, Change of City Resident Status, and pay the New York City resident tax or a Yonkers resident income tax surcharge for the part of the year that you lived in New York City or Yonkers. For more information, see IT-360.1-I, Instructions for Form IT-360.1.

If you earned wages in New York City or conducted a trade or business there (either as an individual or a member of a partnership) during the part of the year that you were not a New York City resident, you may have to complete Form NYC-203, *City of New York Nonresident Earnings Tax Return*, and pay any tax due. For more information, see Form NYC-203-I, *Instructions for Form NYC-203*.

If you earned wages in the city of Yonkers or conducted a trade or business there (either as an individual or a member of a partnership) during the part of the year that you were not a Yonkers resident, you must complete Form Y-203, City of Yonkers Nonresident Earnings Tax Return, and pay any tax due. For more information, see Form Y-203-1, Instructions for Form Y-203.

Who must file (continued)

Resident, nonresident and part-year resident defined

You may have to pay income tax as a New York State resident even if you are not considered a resident for other purposes. For income tax purposes, your resident status depends on where you were domiciled and where you maintained a permanent place of abode during the taxable year.

In general, your domicile is the place you intend to have as your permanent home. Your domicile is, in effect, the state where your permanent home is located. It is the place you intend to return to whenever you may be away (as on vacation abroad, business assignment, educational leave, or military assignment).

You can have only one domicile. Your New York domicile is not changed until you can demonstrate that you have abandoned your New York domicile and established a new permanent domicile outside New York State.

A change of domicile must be clear and convincing. Easily controlled factors such as where you vote, where your driver's license and registration are issued, where your will is located or similar items are not the primary factors to be taken into consideration in determining where you are domiciled. To properly determine whether you have changed your domicile, you should first consider a comparison of your primary ties in both locations. For example, compare (1) the size, value, and nature of use of your first residence to the size, value, and nature of use of your newly acquired residence; (2) your employment and/or business connections in both locations; (3) the amount of time spent in both locations; (4) the physical location of items that have significant sentimental value to you in both locations; and (5) your close family ties in both locations. A change of domicile is clear and convincing only when your primary ties are clearly **greater** in the new location. When weighing your primary ties keep in mind that depending upon your overall lifestyle, some may weigh more heavily than others. It is the responsibility of the taxpayer to make available, if required by the Tax Department, documentation showing the necessary intention to effect a change of domicile.

If you move to a new location but intend to stay there only for a limited amount of time (no matter how long), your domicile does not change. For example, Mr. Green of ABC Electronics in Elmira, New York was temporarily assigned to the Atlanta, Georgia branch office for two years. After his stay in Atlanta, he returned to his job in New York. His domicile did not change during his stay in Georgia; it remained New York State.

If your domicile is New York State and you go to a foreign country because of a business assignment by your employer, or for study, research or any other purpose, your domicile does not change unless you show that you definitely do not intend to return to New York.

A permanent place of abode is a residence (a building or structure where a person can live) you permanently maintain, whether you own it or not, and usually includes a residence your husband or wife owns or leases. A place of abode is not permanent if you maintain it only during a temporary or limited period of time for a particular purpose.

Resident — You are a New York State resident if:

- a) Your domicile is not New York State but you maintain a permanent place of abode in New York and spend 184 days or more in New York during the taxable year.
 - However, if you are a member of the armed forces, and your domicile is not New York State, you are not a resident under this definition; or
- b) Your domicile is New York State. However, even if your domicile is New York, you are not a resident if you meet all three of the conditions in either Group A or Group B as follows:

Group A

- 1) You did not maintain any permanent place of abode in New York State during the taxable year; and
- 2) You maintained a permanent place of abode outside New York State during the entire taxable year; and
- You spent 30 days or less in New York State during the taxable year.

Group B

- 1) You were in a foreign country for at least 450 days during any period of 548 consecutive days; and
- You spent *90 days or less* in New York State during this 548-day period, and your spouse (unless legally separated) or minor children spent 90 days or less in New York during this 548-day period in a permanent place of abode maintained by you; and
- During the nonresident portion of the taxable year in which the 548-day period begins, and during the nonresident portion of the taxable year in which the 548-day period ends, you were present in New York State for no more than the number of days which bears the same ratio to 90 as the number of days in such portion of the taxable year bears to 548. This condition is illustrated by the following

Number of days in the nonresident portion

× 90 =

548

Maximum number of days allowed in New York State

Nonresident — You are a New York State nonresident if you were not a resident of New York State for any part of the year.

Part-year resident — You are a New York State part-year resident if you meet the definition of resident or nonresident for only part of the year.

For more information on nonresidents and part-year residents, see the instructions for Form IT-203.

Your rights under the Tax Law

The Taxpayer Bill of Rights requires, in part, that the Tax Department advise you, in writing, of your rights and obligations during an audit, when appealing a Tax Department decision and when your appeal rights have been exhausted and you need to understand enforcement capabilities available to the Tax Department to obtain payment. For a complete copy of the information contained in all of these statements, you may request Publication 131, Your Rights and Obligations Under the Tax Law. For a copy of Publication 131, see Need help? on the back cover of these instructions.

Which form to file

General information

If the federal income tax return you filed was:

And you were a full-year resident of New York State, file your New York income tax return on:

Form 1040EZ or you filed Telefile

Form IT-100 if you want us to figure your tax and, if applicable, the earned income credit, the New York State child and dependent care credit, or the city of New York school tax credit,

or
Form IT-200 if you want to figure
your tax yourself or claim the real property tax credit (see Homeowners and renters on page 5) or you want to disclaim a spouse's debt (see Collection of debts from your refund, page 32) or you want to claim the New York State earned income credit (see page 29), or the city of New York school tax credit (see page 29).

Form 1040A

Form IT-100 if you want us to figure your tax and, if applicable, the earned income credit, the New York State child and New York State child and dependent care credit, or the city of New York school tax credit, and you did not have IRA distributions, pension or annuity income or social security benefits included in your federal adjusted gross income. (You must use Form IT-200 if you are married and filing a separate federal and filing a separate federal return and you did not have IRA distributions, pension or annuity income or social security benefits included in your federal adjusted gross income.)

Form IT-200 if you want to figure your tax yourself and you did not have IRA distributions, pension or annuity income or social security benefits included in your federal adjusted gross income, or you want to claim the real property tax credit (see Homeowners and renters on page 5) or you want to renters on page 5) or you want to disclaim a spouse's debt (see Collection of debts from your refund, page 32) or you want to claim the New York State earned income credit (see page 29), the New York State child and dependent care credit (see page 29), or the city of New York school tax credit (see page 29).

Form 1040

Form IT-201 (but see Can you file Form IT-200 instead of Form IT-201? below).



Can you file Form IT-200 instéad of Form IT-201?

Even though you filed federal Form 1040, you should file New York's shorter return, Form IT-200, instead of Form IT-201 if:

you itemized your deductions on federal Form 1040, but your New York standard deduction is larger than your New York itemized deduction (use the worksheet on this page); and

your income was only from wages, interest
dividends, taxable refunds, credits or
offsets of state and local income taxes or
unemployment compensation; and

- up your adjustments to income are only for IRA deductions, public employee 414(h) retirement contributions, IRC 125 amounts deducted or deferred from your salary under a flexible benefits program established by the city of New York and certain other New York City public employers, interest income on U.S. government bonds or taxable refunds, credits or offsets of state and local income taxes; and
- ☐ your taxable income is less than \$65,000;
- your only New York State tax credits are the child and dependent care, household earned income, or real property tax credits;
- your only city of New York credits are the city of New York household credit and the city of New York school tax credit; and
- your only other income taxes are full-year New York City or Yonkers income taxes;
- up you did not make estimated tax payments, you do not need to extend the time to file your return, and you are a calendar-year



Worksheet for figuring which deduction is larger

a. Total itemized deductions		
from federal Schedule A,		
line 28	a.	_

- b. State, local and foreign income taxes from federal Schedule A, lines 5
- c. Subtract line b from line a.
- d. Enter the standard deduction that applies to your filing status:
 - Single and can be claimed as a
 - dependent \$3,000 Single and cannot be claimed as a
 - dependent 7,500
 - Married filing joint return 13,000
 - Married filing separate return . 6,500 Head of
 - household 10,500
 - Qualifying widow(er) 13,000

d.	

If line d is larger than line c, you meet the first requirement in Can you file Form IT-200 instead of Form IT-201?, and you should file Form IT-200 if you meet the other requirements. If line c is larger than line d, your tax will be less if you file Form IT-201 and take the itemized deduction. If you itemize your deductions on federal Form 1040, fill in lines 1 through 14 of Form IT-201-ATT. If any of the other adjustments to federal itemized deductions apply to you (see pages 36 and 37 of these instructions), adjust line c appropriately.

No matter which federal form you filed, you must use New York Form IT-201 if:

- ☐ You have IRA distributions, pension or annuity income or social security benefits included in your federal adjusted gross income.
- ☐ You have any of the following New York adjustments to income: subtractions for taxable social security benefits, pension and annuity income exclusion, allowable contributions to a tuition savings account established under the New York State college choice tuition savings program, and any withdrawal from a New York State college choice tuition savings program account (the subtraction for interest income on U.S. government bonds can be made on all New York returns); additions to income for interest income on state and local bonds and obligations (but not those of New York State and local governments within the state), a nonqualified withdrawal from a New York State college choice tuition savings program account, and the accelerated cost recovery system (ACRS) deduction. For information on all New York adjustments to income, see New York adjustments on page 17.
- ☐ You can claim any of these New York State tax credits:
 - resident credit
 - accumulation distribution credit
 - investment credits
 - special additional mortgage recording tax credit carryover
 - solar and wind energy credit carryover
 - economic development zone credits (including zone equivalent areas)
 - historic barns credit
 - farmers' school tax credit
 - claim of right credit
 - employment of persons with disabilities credit
 - alternative fuels credit
 - solar electric generating equipment credit.
- ☐ You can claim the credit for city of New York unincorporated business tax

The New York State household credit, earned income credit, child and dependent care credit, city of New York household credit, and city of New York school tax credit can be claimed on all returns. The real property tax credit can be claimed only on Forms IT-200 and IT-201.

- ☐ You are subject to any of these taxes:
- minimum incomé tax
- separate tax on lump-sum distributions
- add-back of investment credit on early dispositions
- part-year city of New York resident tax part-year city of Yonkers resident
- income tax surcharge add-back of EDZ investment tax credit add-back of financial services industry
- investment credit on early dispositions add-back of financial services industry EDZ investment tax credit and EDZ
 - employment incentive credit on early dispositions add-back of EDZ capital tax credit add-back of resident credit for taxes
- paid to a province of Canada
- add-back of farmers' school tax credit add-back of alternative fuels credit.

Which form to file (cont)

You are claiming a 1999 estimated tax payment or an overpayment credit from your 1998 return.
You want to apply any part of your 1999 overpayment to your estimated tax for 2000.
You were a New York State resident for all of 1999, but a New York City or Yonkers resident for only part of the year. For more information on change of city resident status, see IT-360.1-I, <i>Instructions for Form IT-360.1</i> .
You are filing for a taxable period other than the calendar year January 1, 1999, through December 31, 1999.
☐ You need an extension of time to file your

If you did not have to file a federal return but you must file a New York return, use your federal instructions to choose the federal form you would have filed if one had been required. Then use these instructions to choose your New York form. You will also need your federal instructions to determine your filing status, your income, adjustments to income, and the number of exemptions you may claim. If you need help, see the back cover of these instructions.

If you did not have to file a federal return but are required to file a New York State return, you may qualify for simplified filing. See page 16 of these instructions.

Separate returns are required for some married taxpayers who file a joint federal return. If one of you was a New York State resident and the other was a nonresident or part-year resident, you must each file a separate New York return. The New York State resident must use Form IT-200 or Form IT-201. The nonresident or part-year resident, if required to file a New York return, must use Form IT-203. However, if both of you choose to file as New York residents, you may file a joint New York State return; use Form IT-200 or Form IT-201. For the definition of resident, nonresident and part-year resident, see pages 6 and 7. Some federal Form 1040 filers can use Form IT-200. See *Can you file Form IT-*200 instead of Form IT-201? on page 8.

Also, if you filed a joint federal return but are unable to file a joint New York return because the address or whereabouts of your spouse is unknown, you may be able to file a separate return. See Line Instructions for Form IT-201, Item A, on page 15.



You can file your income tax return electronically, using your personal computer and one of the many

commercially available software packages, or you can choose to have a tax professional electronically file your return for you.

Electronic filing is the fastest way to receive your refund, if you are entitled to one. The speed and accuracy of computers allow electronic returns to be processed faster than paper returns, and since all electronic returns are prepared using software programs that have been approved by the Tax Department, the possibility of errors and delays is greatly reduced. To receive your refund even faster, you can choose to have it deposited directly into your savings or checking account.

The following forms may be filed electronically:

- IT-200, Resident Income Tax Return
- IT-201, Resident Income Tax Return
- IT-201-ATT, Itemized Deduction, and Other Taxes and Tax Credits
- IT-203, Nonresident and Part-Year Resident Income Tax Return
- IT-203-ATT, Itemized Deduction, and Other Taxes and Tax Credits
- IT-112-R, New York State Resident Tax
- IT-112.1, New York State Resident Credit Against Separate Tax on Lump-Sum Distributions
- IT-212, Investment Credit
- IT-212-ATT, Claim for Historic Barn Rehabilitation and Employment Incentive
- IT-214, Claim for Real Property Tax Credit for Homeowners and Renters
- IT-215, Claim for Earned Income Credit
- IT-216, Claim for Child and Dependent Care Credit
- IT-217, Claim for Farmers' School Tax Credit
- IT-219, Credit for City of New York Unincorporated Business Tax IT-220, Minimum Income Tax
- IT-230, Separate Tax on Lump-Sum Distributions
- IT-280, Nonobligated Spouse Allocation - IT-360.1, Change of City Resident Status
- IT-370, Request for Extension of Time to
- · IT-2105.9, Underpayment of Estimated Income Tax by Individuals and Fiduciaries
- IT-2102-G, Report of Certain Gambling Winnings
- NYC-203, City of New York Nonresident Earnings Tax Return
- Y-203, City of Yonkers Nonresident Earnings Tax Return.

Payments for balance-due returns may be submitted any time between the date you file and the deadline for filing your return by using Form IT-201-V, Pament Voucher for Income Tax Returns Filed Electronically. Form IT-201-V will be provided to you by your electronic tax professional or printed by your software.



You may be eligible for free e-file!!

E-file is faster and more accurate than paper filing, and now, if you meet certain criteria, it may be free. Several tax preparers and tax preparation software providers are offering free or discounted electronic tax filing. You may also be able to file your return over the internet. For more details, visit our electronic filing website at:

www.tax.state.ny.us/elf

Other forms you may have to file

Form IT-2105, Estimated Income Tax Payment Voucher

The total amount you must pay for 2000 through withholding and estimated tax is the lesser of:

- 1. 90% of the tax shown on the 2000 return, or
- 100% of the tax shown on the 1999 return (110% of that amount if you are not a farmer or fisherman and the New York adjusted gross income shown on that return is more than \$150,000 or, if married filing separately, more than \$75,000).
 - However, if you do not file a 1999 tax return, or your 1999 return did not cover all 12 months, item 2 above does not apply.

For more information, see the instructions for Form IT-2105.

You do not have to pay estimated tax if you expect to owe less than \$300 of New York State or New York City or Yonkers tax after deducting tax withheld and credits you are entitled to claim.

If you paid estimated tax for 1999 and filed a 1998 New York State income tax return, you will automatically receive a 2000 estimated tax packet in the mail. Included in your packet will be your account statement for tax year 1999. It will show the total amount recorded in your account as of the date shown on the statement. Review this statement carefully. If you disagree with any of the information, complete Form IT-2105.1 and fax or mail it immediately. Fax: (518) 457-2249 or mail: NYS Tax Department, Estimated Tax Unit, Building 8, Room 539, W A Harriman Campus, Albany NY 12227. Do not use a pre-addressed peel-off label for this form.

If you do not receive your 2000 estimated tax packet by the date your first payment is due (generally April 15), call or write us for forms and instructions. See *Need help?* on the back cover.

Estimated income tax for estates and trusts — Estates and trusts are required to make estimated tax payments. However, estates (and certain grantor trusts that receive the residue of the decedent's estate under the decedent's will) are exempt from paying estimated tax for the first two years after the decedent's death. Generally, an estate or trust must pay estimated tax if the estate or trust is expected to owe, after subtracting its withholding and credits, at least \$300 in New York State income tax for 2000.

A fiduciary of an estate or trust who makes an election to allocate any portion of the estate's or trust's estimated tax payment among the beneficiaries must file Form IT-205-T. For more information, see the instructions for Form IT-205.

Notice to estimated tax filers

The Tax Department plans to begin mailing estimated tax vouchers in mid-February. Estimated tax filers can expect to receive their IT-2105 payment vouchers in late February or early March. The first installment is due on or before April 17, 2000.

Form IT-201-ATT, Itemized Deduction, and Other Taxes and Tax Credits

Complete this form if you claimed itemized deductions on your federal return or are subject to any other New York State or New York City taxes. You must also use this form if you are claiming any New York State, New York City, or Yonkers credits other than the household credit(s), the child and dependent care credit, the earned income credit, the real property tax credit, or the city of New York school tax credit. For more information, see the *Instructions for Form IT-201-ATT* on page 36.

Form IT-220, Minimum Income Tax

Complete this form if you have federal tax preference items totaling more than your specific deduction of \$5,000 (\$2,500 if you are married and filing separately). You may have to file Form IT-220 even if you are not required to file federal Form 6251, *Alternative Minimum Tax - Individuals*. For more information, see the instructions for Form IT-220.

Form IT-221, Disability Income Exclusion

Complete this form to figure the amount of your disability income that may be excluded from income on Form IT-201. To qualify, you must have retired due to permanent and total disability and you must not have reached age 65 when your tax year ended. If you claim this exclusion, the *Physician's statement* at the bottom of Form IT-221 must also be completed and signed by your doctor. For more information, see Form IT-221.

Form IT-230, Separate Tax on Lump-Sum Distributions

Complete Form IT-230 if you used federal Form 4972 to figure your federal tax on a lump-sum distribution from a qualified retirement plan. For more information, see the instructions for Form IT-230.

Form IT-399, New York State Depreciation Schedule

Complete this form if you are an individual, partnership, estate or trust to figure your New York depreciation deduction for property placed in service during taxable years beginning in 1981, 1982, 1983, and 1984. New York State does not allow ACRS depreciation for property placed in service (whether inside or outside New York State) during these years.

For property placed in service outside New York State for taxable years beginning after December 31, 1984, but before January 1, 1994, see addition A-13 on page 19.

Form IT-201-X, Amended Resident Income Tax Return

Generally, an amended return claiming credit for, or a refund of, an overpayment must be filed within three years of the date that the original return was filed, or within two years of the date the tax was paid, whichever is later. However, if you file an amended federal return showing a change in your taxable income, tax preference items, total taxable amount or capital gain or ordinary income portion of a lump-sum distribution, the amount of your earned income credit or credit for child and dependent care expenses, or the amount of your foreign tax credit affecting the computation of the resident credit for taxes paid to a province of Canada, you must also file an amended New York State return within 90 days from the date you amend your federal return.

You must also file an amended return to correct any error on your original state return and to report changes made by the Internal Revenue Service.

If the Internal Revenue Service changes the

- taxable income,
- · tax preference items,
- total taxable amount or capital gain or ordinary income portion of a lump-sum distribution,
- · amount of your earned income credit, or
- amount of any claim of right adjustment, or if the IRS disallows
- · your refund claim,
- your credit for child and dependent care expenses, or
- the amount of your foreign tax credit affecting the computation of the resident credit for taxes paid to a province of Canada that you reported on your federal return

you must report these changes to the New York State Tax Department within 90 days from the date the IRS makes its final determination.

For more specific information regarding the timeliness of filing a refund claim, making changes to your original New York State return, or reporting changes made by the Internal Revenue service, see Form IT-201-X-I, Instructions for Form IT-201-X.

To amend your 1999 return, you must use 1999 Form IT-201-X. Since we cannot process your amended return until we have completed the processing of all original returns, there may be some delay in completing the review of your amended return. If you need forms, see *Need help?* on the back cover.

When to file

File your return as soon as you can after January 1, 2000, but not later than the filing deadline, April 17, 2000. (If you are required to file your 1999 federal return at the IRS service center in Andover, Massachusetts, the deadline to file your New York State return is April 18, 2000.) If you file late, you may have to pay penalties and interest. See *Penalties* and interest on page 13.

Extension of time to file -

If you know that you cannot meet the filing deadline, ask for an extension of time by filing New York State Form IT-370, Application for Automatic Extension of Time to File for Individuals. The time to file will be automatically extended for four months if you file Form IT-370 on time and, if required, pay any tax you owe with it.

Extension requests may also be filed via the Internet; access the Tax Department's website for information or to submit an extension request. See Need help? on the back cover for the website address.

If you expect to receive a refund or anticipate having no amount of New York State, New York Čity or Yonkers income tax remaining unpaid as of the due date of the return, we will accept a copy of federal Form 4868, Application for Automatic Extension of Time to File U.S. Individual Income Tax Return. Send us a copy of federal Form 4868 on or before the due date of the return. Attach another copy to your return when you file it. Write New York State Copy at the top of the form.

If you are enclosing a payment with your extension request, mail Form IT-370 with your payment to:

> Extension Request PO Box 15106 Albany NY 12212-5106.*

If the balance due with your extension request is "0," mail Form IT-370 (or the copy of your federal Form 4868) to:

> Extension Request - NR PO Box 15105 Albany NY 12212-5105.*

When you file, you must use Form IT-201; you cannot file Form IT-100 or Form IT-200.

If you qualify for an automatic two-month extension of time to file your federal income tax return because (1) you are a U.S. citizen or resident and live outside the U.S. and your main place of business or post of duty is outside the U.S. and Puerto Rico or (2) you are in the military service outside the U.S. and Puerto Rico when your 1999 return is due, you are entitled to a similar two-month automatic extension to file your New York income tax return. The time to pay your New York State, New York City and city of Yonkers tax is similarly automatically extended. You must attach to your New York State return a statement showing that you qualify for the federal automatic two-month extension.

If you cannot file on or before the end of this automatic two-month extension, file Form IT-370 and pay any tax due with it to receive an additional two months to file. If you still need more time, you must file Form IT-372 Application for Additional Extension of Time to File for Individuals.

Where to file

Use the preaddressed envelope that came with your tax packet. If you do not have one, address your envelope as follows:

For refund returns —

STATE PROCESSING CENTER — REFUND '99 PO BOX 61000 ALBANY NY 12261-0001

For all other returns -

STATE PROCESSING CENTER PO BOX 61000 ALBANY NY 12261-0001

Private delivery services

If you choose, you may use a private delivery service, instead of the U.S. Postal Service, to file your return. However, if, at a later date, you need to establish the date you filed your return, you cannot use the date recorded by a private delivery service unless you used a delivery service that has been designated by the U.S. Secretary of the Treasury or the Commissioner of Taxation and Finance. If you have used a designated private delivery service and need to establish the date of delivery, contact that private delivery service for instructions on how to obtain written proof of the date of delivery. If you use any private delivery service, whether it is a designated service or not, address your return to: State
Processing Center, 431C Broadway, Albany NY 12204-4836.

The current designated private delivery services are:

- 1. Airborne Express (Airborne): Overnight Air Express Service Next Afternoon Service Second Day Service
 2. DHL Worldwide Express (DHL):
- DHL Same Day Service **DHL USA Overnight**
- 3. Federal Express (FedEx): FedEx Priority Overnight FedEx Standard Overnight
- FedEx 2 Day
 4. United Parcel Service (UPS):
 UPS Next Day Air UPS Next Day Air Saver UPS 2nd Day Air UPS 2nd Day Air A.M.

Privacy notification

The right of the Commissioner of Taxation and Finance and the Department of Taxation and Finance to collect and maintain personal information, including mandatory disclosure of social security numbers in the manner required by tax regulations, instructions, and forms, is found in Articles 22, 26, 26-A, 26-B, 30, 30-A, and 30-B of the Tax Law; Article 2-E of the General City Law; and 42 USC 405(c)(2)(C)(i).

The Tax Department uses this information primarily to determine and administer tax liabilities due the state and city of New York and the city of Yonkers. We also use this information for certain tax offset and exchange of tax information programs authorized by law, and for any other purpose authorized by law.

Information concerning quarterly wages paid to employees and identified by unique random identifying code numbers to preserve the privacy of the employees' names and social security numbers is provided to certain state agencies, for research purposes to evaluate the effectiveness of certain employment and training programs.

Failure to provide the required information may subject you to civil or criminal penalties, or both, under the Tax Law.

This information is maintained by the Director of the Registration and Data Services Bureau, NYS Tax Department, Building 8 Room 924, WA Harriman Campus, Albany NY 12227; telephone 1 800 225-5829. From areas outside the U.S. and outside Canada, call (518) 485-6800.

If you use a delivery service other than the U.S. Postal Service, see Private delivery services under Where to file to the right.

Reminders



Available New York tax credits

You may be eligible for one or more of the following New York State, New York City, or Yonkers tax credits.

Credits that reduce tax but cannot be carried over to future years:

- NY State household credit (see page 26)
- Resident tax credit (page 39)
- Resident credit against separate tax on lump-sum distributions (page 38)
- NY State accumulation distribution credit (page 39)
- City of New York household credit (page 27)
- City of New York UBT credit (page 41)
- City of New York accumulation distribution credit (page 41).

Credits that reduce tax, and any excess may be carried over to future years (see pages 39 and 40):

- Solar electric generating equipment credit
- Investment credit
- Financial services industry investment credit
- EDZ investment tax credit and EDZ employment incentive credit
- Financial services industry EDZ investment tax credit and EDZ employment incentive credit
- EDZ wage tax credit
- ZEA wage tax credit
- EDZ capital tax credit
- Special additional mortgage recording tax credit carryover
- Solar and wind energy credit carryover
- Employment of persons with disabilities credit
- Alternative fuels credit.

Credits that may be refunded to you:

- NY State child and dependent care credit (see page 29)
- NY State earned income credit (page 29)
- Real property tax credit (page 29)
- City of New York school tax credit (page 29)
- Farmers' school tax credit (page 41)
- Investment credit for new businesses (page 41)
- Financial services industry investment credit for new businesses (page 41)
- EDZ investment tax credit and EDZ employment incentive credit for new businesses (page 41)
- Financial services industry EDZ investment tax credit and EDZ employment incentive credit for new businesses (page 41)
- EDZ wage tax credit for new businesses (page 41)
- ZEA wage tax credit for new businesses (page 41)
- NY State claim of right (page 41)
- City of New York claim of right (page 41)
- City of Yonkers claim of right (page 41).



Refunds and refundable credits

Even if you do not have to file a return, you should file to get a refund if New York State, New York City or Yonkers income taxes were withheld from your pay, or you are eligible to claim a credit that may be refunded (see Credits that may be refunded to you above).

Name and social security number

You must enter your name and social security number on all forms you send to us. If you are making a payment, write your social security number and 1999 Income Tax on your check or money order.

Whole dollar amounts

You may round all money items on your return to the nearest dollar. For example, round \$10.49 to \$10.00; round \$10.50 to \$11.00. If you round to the nearest dollar, round for all amounts.

Wage and tax statements

Your employer must give you a wage and tax statement — either federal Form W-2 or New York State Form IT-2102. This statement shows your total earnings and the amount of New York State, New York City and Yonkers taxes withheld from your pay during the year.

If you received periodic annuity, pension, retired pay or IRA payments and income tax was withheld, the payer must give you a statement, either federal Form 1099-R or New York State Form IT-2102-P. This statement shows the amount of your gross and taxable retirement plan payments, and the New York State, New York City and Yonkers tax withheld from your payments during the year.

If you received payments of lottery distributions and income tax was withheld from those payments, you will receive federal Form W-2G, or New York State Form IT-2102-G, Report of Certain Gambling Winnings. This statement shows your total payments and the amount of New York State, New York City and Yonkers taxes withheld during the year.

You must staple your wage and tax statement(s), New York State Form IT-2102 (Copy 1) or federal Form W-2 (Copy 2), to the back of your return as shown in Step 7 on page 35 of these instructions. If you have not received your wage and tax statement(s) by February 15, 2000, or if the statement(s) you received is incorrect, contact your employer.

Estimated tax paid

Enter the amount of estimated tax payments made for New York State, city of New York and Yonkers. Before completing this section of your return, review the account statement that was included with your estimated tax packet. Report any discrepancies by completing Form IT-2105.1 provided in your packet and fax or mail it immediately. Fax: (518) 457-2249 or mail: NYS Tax Department, Estimated Tax Unit, Building 8, Room 539, W A Harriman Campus, Albany NY 12227.

Paid preparers must sign your return

Anyone you pay to prepare your return must sign it and fill in the other blanks in the paid preparer's area of your return. The preparer required to sign your return must sign it by hand; signature stamps or labels are not acceptable. If someone prepares your return and does not charge you, that person should not sign it

Paid preparers may be subject to a penalty for failure to comply with certain requirements. For more information, see *Penalties and interest* on page 13.

Computer filled-in returns

If you use a computer to fill in your return, be sure you meet these requirements:

- ☐ If you do not use the official income tax forms that we provide, any computer-generated form you use must comply with the guidelines in Publication 75, Specifications for Reproduction of 1999 New York State Income Tax Forms.
- Your software must conform to current federal and state income tax laws.

Check your withholding for 2000

If, after completing your 1999 tax return, you want to change the amount of tax withheld from your paycheck, complete Form IT-2104, *Employee's Withholding Allowance Certificate*, and give it to your employer. Form IT-2104 is included in this booklet.

Keep copies of your tax records

Please remember to keep a copy of your completed income tax return. Also keep copies of any books, records, schedules, statements or other related documents.

You may be asked by the Tax Department to provide copies of these records after you have filed your income tax returns.

Federal/state tax agreement

Under authority of federal and New York State laws, the New York State Department of Taxation and Finance and the Internal Revenue Service have entered into a federal/state agreement for the mutual exchange of tax information.

For up-to-the-minute information on New York State tax matters, including matters that may affect your New York State personal income tax return, visit our website at www.tax.state.nv.us

Penalties and interest

Interest — Interest will be charged on income tax that is not paid on or before the due date of your return, even if you received an extension of time to file your return. Interest is a charge for the use of money and in most cases may not be waived. Interest is compounded daily and the rate is adjusted quarterly.

If you are due a refund, you may also be entitled to receive interest on your overpayment. Interest is compounded daily and the rate is adjusted quarterly. If the refund is made within 45 days after the due date of your return, no interest will be paid. If you file your return after the due date (including extensions), no interest will be paid if the refund is made within 45 days after the date you filed. If the refund is not made within this 45-day period, interest will be paid from the due date of the return or from the date you filed, whichever is later. However, interest will not be paid to you:

- on the portion of your refund that is attributable to the real property tax credit, the earned income credit, the child and dependent care credit, the farmers' school tax credit, or the city of New York school tax credit; or
- if your return cannot be processed.

To be processed, your return must show your name, address, social security number, signature and the information needed to mathematically verify your tax liability.

Late filing penalty — If you file late, you will be charged a penalty of 5% of the tax due for each month, or part of a month, the return is late, up to a maximum of 25%, unless you extend the time to file or attach to your return an explanation showing reasonable cause for the delay. If your return is more than 60 days late, this penalty will not be less than the lesser of \$100 or 100% of the amount required to be shown as tax due on the return, reduced by any tax paid and by any credit that may be claimed. For information on getting an extension of time to file your return, see When to file on page 11 of these instructions.

Late payment penalty — If you do not pay your tax when due, you will be charged a penalty of 1/2 of 1% of the unpaid amount for each month or part of a month it is not paid, up to a maximum of 25%. This penalty is in addition to the interest charged for late payments.

This penalty may not be charged if you attach to your return an explanation showing reasonable cause for paying late.

If you figure your tax incorrectly — You may have to pay a penalty if the tax you report on your return is **less** than your correct tax. If you are off by more than 10% or \$2,000, whichever is more, you may have to pay this penalty. The penalty is 10% of the difference between the tax you reported and the tax you actually owe.

Underpayment of estimated tax penalty —

If your 1999 withholding and estimated tax payments do not equal at least 90% of the tax shown on your return for the taxable year or 100% of the tax shown on your return for the preceding taxable year (110% of that amount if you are not a farmer or fisherman and the New York adjusted gross income shown on that return is more than \$150,000 or, if married filing separately, more than \$75,000) based on a return covering 12 months, you may be subject to a penalty for underpayment of estimated income tax.

You will not be subject to underpayment of estimated tax penalty if you owe less than \$300 of New York State, New York City, or Yonkers tax after deducting tax withheld, estimated tax payments, and credits you are entitled to claim.

For more information, see Form IT-2105.9, Underpayment of Estimated Tax by Individuals and Fiduciaries, and its instructions, to see if you owe the penalty, how to figure the penalty and which exceptions to the penalty apply.

Negligence penalty — If your return does not show all of the tax imposed under the Tax Law, its rules or regulations, due to negligence or intentional disregard but not with intent to defraud, you will be charged a penalty of 5% of any deficient amount. In general, a deficiency is the difference between the correct tax and the tax shown on your return. In addition, 50% of the interest due on any underpayment resulting from negligence will be added to your tax.

Fraudulent returns — If any part of a deficiency is due to fraud, you will be charged a penalty of 50% of the deficiency.

In general, a deficiency is the difference between the correct tax and the tax shown on your return. In addition, 50% of the interest

due on any deficiency resulting from a fraudulent act will be added to your tax.

Frivolous returns — A penalty of up to \$500 will be imposed on any person who files a frivolous tax return. A return is considered frivolous when it does not contain information needed to judge the correctness of the tax return, or reports information that is obviously and substantially incorrect, and intended to delay or impede the administration of Article 22 of the Tax Law or the processing of the return.

This penalty is added to any other penalty provided by law.

Failure of paid preparers to conform to certain requirements - A penalty of \$50 per return or claim for refund will be assessed a paid preparer for failure to comply with any of the following requirements:

- failure to sign the tax return or claim for refund:
- failure to include the identifying number of the paid preparer (if an individual paid preparer is an employee of an employer or a partner in a partnership that is a paid preparer, the return or claim for refund must also include the identifying number of the employer or partnership)
- failure to furnish a completed copy of the tax return or claim for refund to the taxpayer not later than the time presented for the taxpayer's signature;
- failure to keep a completed copy of the return or claim for refund prepared for each taxpayer or to keep the name and identification number of each taxpayer for whom a return or claim for refund was prepared on a list and to make the copy or list available for inspection upon request.

The period for keeping a completed copy of the return or information on the list is three years after the due date of the return (without regard to extensions) or three years after the date the return was presented to the taxpayer for signature, whichever is later.

The period for keeping a completed copy of a claim for refund is three years from the time the claim for refund was presented to the taxpayer for signature.

For each of the requirements listed above, a paid preparer may be subject to a maximum penalty of \$25,000.



Steps for preparing your return

TIP

Prepare your federal return first; much of the information

on your New York State return will be the same. In many cases when New York State and federal tax laws are similar, the New York instructions do not repeat all the requirements, but instead, explain the differences.

If you used federal Form 8814 or 8615 to report your child's investment income, see page 5 for more information.

Step 1

Get all forms and publications you need.

If you need any forms or publications, see *Need help?* on the back cover.

Step 2

Get your tax records together.

If you received a salary or wages, get all your 1999 wage and tax statements together. These can be either New York Form IT-2102 or federal Form W-2. Only your employer can issue or correct these forms. If you have not received your wage and tax statements by

February 15, 2000, or if the form you received is incorrect, contact your employer.

If you had tax withheld from annuities, pensions, retired pay or IRA payments, get together all of your New York Form(s) IT-2102-P or federal Form(s) 1099-R.

If you had tax withheld from your lottery distributions, you will need your federal Form W-2G or New York State Form IT-2102-G.

If you paid income taxes to another state, a local government within another state, the District of Columbia or province of Canada, get a copy of the income tax return you filed with that taxing authority.

If you made payments during the year for New York State, New York City or Yonkers estimated tax, compare your account statement (included in your estimated tax packet) with your records.

If you plan to take any credits or deductions, get all the supporting information and records you will need.

Step 3

Fill in your return.

Fill in your return using the line instructions for Form IT-201 that begin on page 15. Then continue with Step 4 on page 34.

Lake Placid Olympic Training Center Fund

New York State is home to one of just three U.S. Olympic Training



Centers. The \$16 million Lake Placid complex, constructed by the New York State Olympic Regional Development Authority, features 96

hotel-style rooms, a gymnasium, sports medicine, weight training and dining facilities. Your voluntary contribution on your tax return to the *Olympic Fund* will help provide the necessary facilities for America's Olympic hopefuls. The Lake Placid training center is used principally by the Olympic winter sports of bobsled, biathlon, luge, speed skating, figure skating, ice hockey and skiing as well as certain summer Olympic sports.



Your voluntary contribution helps the New York State Missing and Exploited Children Clearinghouse to provide direct assistance to parents, law enforcement officials and others when searching for missing and abducted children. Contributions also support statewide dissemination of informational and educational materials, and advanced training for law enforcement officers in the area of missing, abducted and exploited children. Additional information, including a listing of all available services, can be obtained by contacting the Clearinghouse at **1 800 FIND-KID** or via the Internet

http://criminaljustice.state.ny.us

Make Breast Cancer a Disease of the Past

Your gifts to the Breast Cancer Research and Education Fund now support 28 ground-breaking research projects in New York State. More dollars will support more studies that bring us closer to the cures and the prevention of breast cancer. Look for the line on your state tax form and write in a tax-deductible donation that could help put an end to this dreaded disease.

Line instructions for Form IT-201

All information on your return, except for your mailing address, should be for the calendar year January 1, 1999, through December 31, 1999, or for your fiscal year. If you are filing for a fiscal year, enter the month and day your tax year began, and the month, day and year that it ended at the top of the front page.

Filling in your tax return

You may notice that Form IT-201, its attachment Form IT-201-ATT, and other selected forms and attachments (Forms IT-200, 214, 215, etc.), are designed to let us use the latest scanning and image-processing equipment.

Boxes have been printed on the forms to guide you in making your handwritten entries. This will enable our scanning equipment to read your return more accurately and let us process it more efficiently. Please spend a moment reviewing the method below for making your entries:

- Please print (using a blue or black ballpoint pen; no pencils, please) or type all "X" marks and money amounts in the boxes and spaces provided.
- Write your numbers and "X" marks like this:

1234567890 X

- Do not use dollar signs (\$), commas (,), decimal points (.), or any other punctuation marks or symbols. We have already printed the appropriate commas and the decimal points to assist you.
- If you show a loss on lines 1 through 16 or on lines 18, 22 or 30, place a negative sign — in the box immediately to the left of the loss amount. Do not use brackets or parentheses. For example, a business loss of \$1,024.81 on line 6 should look as follows:

6. | | -1,024.81

- Carefully enter your money amounts so that the dollar amount ends in the box immediately to the left of the decimal point and the cents amount starts in the box immediately to the right of the decimal point.
- Make your money amount entries in the boxes allowing one numeral for each box.
- Leave blank any spaces and boxes that do not apply to you.

Example: If your total amount of Wages, salaries, tips, etc. for line 1 of Form IT-201 is \$32,406.18, your money field entry on line 1 of your Form IT-201 should look like this:

1. 32406.18

If you are **rounding all money items** on your return (see *Whole dollar amounts* on page 12) to the nearest dollar, it should look like this:

1. 32406.00

 When rounding or when entering a whole dollar amount, please enter "00" in the cents boxes. Do not leave the cents boxes blank.

Name and address box

Do not write in this box or attach your label until you have completed and checked your return.

Step 5 on page 34 of these instructions will tell you how to complete this section of your return

After you have completed and checked your return, be sure to use your preprinted label; if you do not, it may cause a delay in processing your return and your refund, if you are entitled to one.

Deceased taxpayers

Enter the first name of the deceased taxpayer and, in the boxes provided, list the date of death in month, day, and last 2 digits of year order.

Item A

Filing status

Show your filing status by marking an "X" in only **one** box. In nearly all cases, you must use the same filing status on your state return that you used on your federal return. If you did not have to file a federal return, use the same filing status that you would have used for federal income tax purposes.

The only exceptions to this rule apply to married individuals who file a joint federal return and:

- (1) one spouse is a New York State resident and the other is a nonresident or part-year resident. In this case you must either:
 - (a) file separate New York returns using filing status ③; **or**
 - (b) file jointly, as if you both were New York State residents, using filing status ②.
- (2) are unable to file a joint New York return because the address or whereabouts of your spouse is unknown or your spouse refuses to sign a joint New York return. In this case, you may file a separate New York return using filing status ③.

Caution A separate return may be filed using exception (2) above only if you meet at least one of the following conditions:

- you can demonstrate that the address or whereabouts of your spouse is unknown, reasonable efforts have been made to locate your spouse and good cause exists for the failure to file a joint New York return;
- reasonable efforts have been made to have your spouse sign a joint return, there exists objective evidence of alienation from your spouse such as judicial order of protection, legal separation under a decree of divorce or separate maintenance, or living apart at all times during the preceding year, and good cause exists for the failure to file a joint return.

Joint and several tax liability — If you file a joint return, both you and your spouse are generally responsible for the tax and any interest or penalties due on the return. This means that if one spouse does not pay the tax due, the other may have to. However, see *Innocent spouse relief* on page 6.

Item B

Did you itemize your deductions on your 1999 federal return?

If you itemized your deductions on your 1999 federal income tax return, mark an "X" in the Yes box. If you claimed the standard deduction on your federal return, mark an "X" in the No box.

Item D

Do you need a tax packet (IT-201-P) sent to you next year?

If you use a paid preparer, or if you use computer software to prepare your return, or if for any other reason you do not need a tax packet mailed to you for the next year's taxes, please mark an "X" in the box at item D of your Form IT-201. By marking this box, you will help us reduce printing and mailing costs.

When you mark an "X" in the box, we will send you a preprinted peel-off label that you or whoever prepares your return should use on your 2000 return. Be sure to use your peel-off label; if you do not, it may cause a delay in processing your return and your refund, if you are entitled to one.

Item E

City of New York residents or part-year residents only:

If you enter an amount on line 60, *City of New York school tax credit,* answer question 1 and, if applicable, question 2.

- (1) Were you 65 or older on 1/1/2000? If you were 65 or older, mark an "X" in the Yes box. If not, mark the No box.
- (2) Was your spouse 65 or older on 1/1/2000? If you were married and marked an X in box 2 of Item A (Married filing joint return) and your spouse was 65 or older, mark an "X" in the Yes box. If your spouse was not 65 or older, mark the No box. However, if your spouse died in 1999 and was 65 or older at the date of death, mark an "X" in the Yes box.

We need this information to help verify your New York City school tax credit.

All other taxpayers should leave the boxes at item E blank.

Federal income and adjustments

Simplified instructions for resident taxpayers who do not have to file a federal return but may have to file a New York State return.

Even if you did not have to file a federal return, you do have to file a New York State return if:

your federal filing status would have been:	and you had federal income (plus New Yothan:		
single, and you can be claimed as a dependent on another taxpayer's federal return		\$3,000	
single, and you cannot be claimed as a dependent on another taxpayer's federal return or			
married filing joint return or			
married filing separate return or			
head of household or qualifying widow(er)		\$4,000	
If your income consists only of wages, salaries, t compensation, you may qualify for simplified filin questions:	ips, interest, dividends g. To see if you qualify,	and unemploy answer the fo	ment llowing
		Yes	No
Are you required to file a federal return?			
Did you have New York State, New York City, or from your wages?	Yonkers tax withheld		
Are you claiming the earned income tax credit?			
Are you claiming the child and dependent care c	redit?		
Does your income consist only of wages, salaries, alimony, pensions and annuities, and unemployme			

If you checked a **shaded box, stop**; you do not qualify for this simplified filing method. You must file Form IT-100, Form IT-200, or Form IT-201 in its entirety. If you did **not** check any shaded box, continue with the worksheet below.

Worksheet

	Amount	Enter on Form IT-201, line #
Wages, salaries, tips, etc. Taxable interest income Ordinary dividends Alimony Pensions and annuities Unemployment compensation Total. This is your federal adjusted gross income Enter from the table below the standard deduction	\$	11-201, line # 1 2 3 5 10 13 18
amount that applies to your filing status		
Filing status	Standar	rd deduction amount
Single (and can be claimed as a dependent on another taxpayer's return)		\$ 3,000
Single (and cannot be claimed as a dependent on another taxpayer's return) .		7,500
Married filing joint return		13,000
Married filing separate return		6,500
Head of household		10,500
Qualifying widow(er) with dependent child		13,000
		41

If your federal adjusted gross income (plus New York additions*) is less than your standard deduction amount, all you have to do is enter the amounts from the above worksheet on the corresponding lines of your Form IT-201, sign the return, and mail it. You do not owe any New York State tax.

If you are a New York City resident and cannot be claimed as a dependent on another taxpayer's federal return, we will compute your city of New York school tax credit and send you a refund.

If your federal adjusted gross income (plus New York additions*) is more than your standard deduction amount, you must complete Form IT-100, IT-200, or Form IT-201 in its entirety.

* New York additions are explained on pages 18 through 20 of these instructions.

Lines 1 through 18

Mote The amounts on lines 1 through 18 must be the same as the income, losses, total adjustments and adjusted gross income reported on your federal return. If you show a loss on lines 1 through 16 or on lines 18, 22, or 30, place a negative sign — in the box immediately to the left of the loss amount. Do not use brackets or parentheses.

Example:

6. -1024.81

If you did not have to file a federal return, report the same income you would have reported for federal income tax purposes.

If you filed your federal return by telephone, report the same information on Form IT-201 that you would have reported had you filed a federal paper return.

(Be sure to carefully enter your money amounts in the boxes on lines 1 through 71. See *Filling in your tax return* on page 15 for more information.)

Line 1

Wages, salaries, tips, etc.

Enter the total of all wages, salaries, fees, commissions, bonuses, tips, fringe benefits, etc., reported on your 1999 federal return. Include all of these items even if they were not reported by your employer on a wage and tax statement or other income statement.

Line 6

Business income or loss

Enter your business income or loss reported on your federal return and attach a copy of your federal Schedule C or C-EZ.

How to get New York City forms

If you are self-employed and carry on a trade, business or profession in New York City, you may also be required to file Form NYC-202, City of New York Unincorporated Business Tax Return. If you need to get forms and instructions from the NYC Department of Finance, you can get them by calling New York City Tax Fax at (718) 935-6114 from the telephone connected to your fax machine or modem (24 hours a day, 7 days a week); by calling New York City Taxpayer Assistance at (718) 935-6000 Monday through Friday between the hours of 9:00 a.m. and 4:30 p.m.; or by using the Access Finance kiosks inside the borough offices of the City Collector to print the forms you need. For hours and locations, call (718) 935-6736 and select message 414. You can also access the NYC government website, NYC LINK, at

http://www.ci.nyc.ny.us/finance for NYC Department of Finance forms, applications and information.

Since New York State does not administer the New York City unincorporated business tax, do not file your Form NYC-202 with your state return.

Line 7

Capital gain or loss

Enter your capital gain or loss from the sale or exchange of property, including securities, as reported on your federal return, and attach a copy of federal Schedule D, if one was required to be completed for federal purposes, and any related schedules.

Line 8

Other gains or losses

Enter the other gains or losses from the sale or exchange of assets used in a trade or business, as reported on your federal return, and attach a copy of federal Form 4797.

Line 14

Taxable amount of social security benefits

Enter the amount of taxable social security benefits (and tier 1 railroad retirement benefits) reported on your federal return. Also enter this amount on line 25.

Line 15

Other income

Enter the total other income reported on your federal return. Write each type of income and its amount in the white area on line 15. If you need more room, make a list showing each type of income and its amount and attach the list to your New York return.

Line 17

Total federal adjustments to income

Enter the total adjustments to income reported on federal Form 1040, line 32, or Form 1040A, line 17. Write each adjustment and its amount in the white area on line 17. If you need more room, make a list showing each adjustment and its amount and attach the list to your New York return.

If you did not have to file a federal return, claim the same adjustments to income you would have claimed for federal income tax purposes.

Line 18

Federal adjusted gross income

Subtract line 17 from line 16 and enter the result on line 18. This amount must be the same as the adjusted gross income from your federal return.

New York adjustments/ New York adjusted gross income

Lines 19 through 28

Certain items of income not taxed by the federal government are taxed by New York State. These *New York Additions* must be added to your federal adjusted gross income. Enter any of the listed additions on lines 19 through 21. There are also certain items of income taxed by the federal government but not taxed by New York State. These *New York Subtractions* must be deducted from your federal adjusted gross income. Enter any of the listed subtractions on lines 23 through 28. See the instructions for these lines to identify any additions and subtractions that apply to you.

Partners — If you have income from a partnership, include any New York additions and subtractions that apply to that income. Determine your share of partnership additions and subtractions from the partnership return, Form IT-204.

Beneficiaries (estates and trusts) — If you have income from an estate or trust, any New York additions and subtractions that apply to that income, as well as any additions to or subtractions from federal itemized deductions, will be shown in your share of a single fiduciary adjustment. If the adjustment is a net addition, enter this amount on line 21; if the adjustment is a net subtraction, enter this amount on line 28. Identify this item as a fiduciary adjustment.

If you filed federal Form 4970, Tax on Accumulation Distribution of Trusts, the income you reported on line 1 of Form 4970 is not included on Form IT-201, line 11. The Internal Revenue Code (IRC) considers the distribution part of federal gross income. Therefore, you must include on line 21 the amount of income you reported on Form 4970, line 1, less any interest income on state and local bonds and obligations of New York State and its local governments (that was included on Form 4970, line 5). Be sure to identify the source of this income as Form 4970 income.

S corporation shareholders — If you are a shareholder of a federal S corporation for which the election to be a New York S corporation was in effect for the taxable year, include any of the following additions and subtractions that apply to your pro rata share of S corporation items of income, loss or deduction. Additions A-16, A-17, and A-18, and subtraction S-20 do not apply to you since they apply only to nonelecting S corporations. If the election to treat the corporation as a New York S corporation terminated during the taxable year, you must allocate those items. Obtain your share of S corporation items of income, loss and deduction from the S corporation.

If you are a shareholder of an S corporation that was eligible to make the election to be a New York S corporation for the taxable year but did not make the election, include additions A-16, A-17, and A-18, and subtraction S-20 only.

If you were not eligible to make the election to treat your corporation as a New York S corporation because the corporation was not subject to Article 9-A, general business corporation franchise tax, or Article 32, banking corporation franchise tax, include any of the following additions and subtractions that apply to your pro rata share of S corporation items of income, loss or deduction. Additions A-15, A-16, A-17, and A-18, and subtractions S-19 and S-20 do not apply to you since they apply only to electing and nonelecting New York S corporations.

If gain or loss is recognized on your federal income tax return due to the disposition of stock or indebtedness of an S corporation that did not elect to be a New York S corporation for any taxable year after December 31, 1980, make addition A-18 or subtraction S-19, whichever applies to you.

You must make the adjustments for the taxable year of the S corporation that ends in your taxable year.

For up-to-the-minute information on New York State tax matters, including matters that may affect your New York State personal income tax return, visit our website at www.tax.state.ny.us.

New York additions

Line 19

Interest income on state and local bonds and obligations (but not those of New York State or its local governments)

Enter any interest income on obligations of other states or political subdivisions of those states that you received or that was credited to you during 1999 that was **not** included in your federal adjusted gross income. This includes interest income on state and local bonds (but not those of New York State and local governments within the state), interest and dividend income from tax-exempt bond mutual funds and tax-exempt money market funds that invest in obligations of states other than New York.

Line 20

Public employee 414(h) retirement contributions

Enter the amount of 414(h) retirement contributions shown on your wage and tax statement(s), New York State Form IT-2102 (Copy 1) or federal Form W-2 (Copy 2), made by:

- a Tier 3 or Tier 4 member of the New York State and Local Retirement Systems, which include the New York State Employees' Retirement System and the New York State Police and Fire Retirement System: or
- a Tier 3 or Tier 4 member of the New York State Teachers' Retirement System; or
- an employee of the State or City University of New York who belongs to the Optional Retirement Program; or
- any tier member of the New York City Employees' Retirement System, the New York City Teachers' Retirement System, the New York City Board of Education Retirement System, the New York City Police Pension Fund or the New York City Fire Department Pension Fund.
- members of the Manhattan and Bronx Surface Transit Operating Authority (MABSTOA) Pension Plan.

Do not enter on line 20 contributions to a section 401(k) deferred arrangement, section 403(b) annuity or section 457 deferred compensation plan.

Line 21

Other additions

Some additions that are not as common as those identified on Form IT-201 are reported on line 21 as *Other* additions. The requirement for these additions to federal adjusted gross income is provided for in New York State Tax Law sections 612(b)(1) through 612(b)(35).

Identify any of the following additions (below and on pages 19 and 20) that apply to you by writing the item number (A-1 through A-24) and the amount of each addition in the white area on line 21. Enter the total amount of these other additions on line 21 in the money column.

A-1 Investment income from certain obligations of U.S. government agencies or affiliations — Federal laws specifically exempt investment income from certain

obligations of U.S. government agencies or affiliations from federal taxation but not from state taxation.

If, during 1999, you received or were credited with any interest or dividend income from any United States authority, commission or instrumentality that federal laws exempt from federal income tax but do not exempt from state income tax, then include that income on line 21. If you are uncertain whether a particular federal bond or obligation is subject to state income tax, contact the New York State Tax Department (see Need help? on the back cover of these instructions).

A-2 Personal income taxes and unincorporated business taxes deducted in determining federal adjusted gross income — No personal income taxes or unincorporated business taxes can be deducted in the computation of New York taxable income.

If you included a deduction for state, local or foreign income taxes, including unincorporated business taxes, when figuring your federal adjusted gross income, then you must include the amount of that deduction on line 21. For example, if you operated a business and deducted New York City unincorporated business tax on your federal Form 1040, Schedule C, as an expense of doing business, include this tax on line 21.

Partners — Include on line 21 your distributive share of state, local or foreign income taxes, including unincorporated business taxes, deducted in figuring net income. S corporation shareholders — If you are a shareholder of a federal S corporation for which the election to be a New York S corporation was in effect, and if that corporation deducted taxes imposed by Article 9-A, general business corporation, or Article 32, banking corporation franchise tax, of the New York State Tax Law, then include your pro rata share of those taxes on line 21. (However, no state or local taxes of another state, political subdivision of another state, or the District of Columbia need be included.)

- A-3 Interest expense on loans used to buy obligations exempt from New York State tax, amortized bond premium on bonds that are exempt from New York State tax and other expenses relating to the production of income exempt from New York State tax —
- (a) If your federal adjusted gross income includes a deduction for interest expense used to buy bonds, obligations or securities whose interest income is taxable for federal purposes but exempt from New York State tax, then include that interest expense on line 21.
- (b) If your federal adjusted gross income includes a deduction for the amortization of bond premiums on bonds whose interest income is taxable for federal purposes but exempt from New York State tax, then include that amortized premium on line 21.
- (c) If your federal adjusted gross income includes a deduction for expenses relating to the production of income which is taxable for federal purposes but exempt

from New York State tax, **then** include that interest expense on line 21.

- A-4 Special additional mortgage recording tax deduction If you excluded or deducted special additional mortgage recording tax in figuring your federal adjusted gross income and you were previously allowed a New York State personal income tax credit for that tax, then include on line 21 the amount excluded or deducted.
- A-5 Special additional mortgage recording tax basis adjustment If property on which you paid a special additional mortgage recording tax is sold or disposed of, and you claimed the New York State credit in a prior year for the special additional mortgage recording tax paid on that property, and the federal basis of the property was not adjusted to reflect the amount of the credit allowed, then include on line 21 the amount of the basis that was not adjusted for the amount of the credit claimed.
- A-6 Special depreciation If you made an election for tax years beginning before 1987 for:
 - special depreciation
 - research and development expenditures,
 - waste treatment facility expenditures,
 - air pollution control equipment expenditures, or
- acid deposition control equipment,

then include on line 21 the amount of depreciation or expenditures relating to these items that was deducted in determining your federal adjusted gross income. Also see subtraction S-12 on page 22 of these instructions.

- A-7 Percentage depletion If you claimed a deduction on your federal return for percentage depletion on mines, oil and gas wells, and other natural deposits, then include on line 21 the amount deducted in figuring your federal adjusted gross income. Also see subtraction S-11 on page 22 of these instructions.
- A-8 Sales or dispositions of assets acquired from decedents In certain cases involving assets of decedents, the assets can acquire different bases for state and federal tax purposes. In those cases, adjustments in the gains or losses on the sales or disposition of those assets must eventually be made.
- **If,** during the tax year, there was a sale or other disposition of any stocks, bonds, property or other assets that had been either inherited or sold or disposed of directly by the estate of a decedent, and if the estate of the decedent who left behind those assets was not large enough to require the filing of a federal estate tax return, and if the executor or administrator of that estate had valued those assets for New York State purposes at less than their value for federal purposes, then include on line 21 the difference between (a) the gain or loss on that sale or disposition that you figured into your federal adjusted gross income for the tax year and (b) the gain or loss that would have resulted if the executor or administrator had valued the assets for federal purposes at the same value that he or she valued them for New York State purposes.

Fiscal year filers — This adjustment will no longer be required for property acquired from decedents who die on or after February 1, 2000

New York additions (continued)

A-9 Disposition of solar and wind energy systems — In certain cases, because the federal government did not have a similar credit to adjust the basis of the system being acquired, New York State credits taken for the purchase and installation of a solar and wind energy system have to be added to federal adjusted gross income when the system is sold or disposed of.

If in any tax year beginning on or after January 1, 1981, you took a New York State solar and wind energy credit on property, and if that property was sold or otherwise disposed in 1999, and if a reportable gain resulted for federal income tax purposes from that sale or disposition, and if you had included the cost of the energy system in the federal basis of the property but not reduced the federal basis by the state credit, then include on line 21 the amount of the credit you had previously claimed.

- A-10 New business investment; deferral recognition If, in any tax year beginning on or after January 1, 1982, and before 1988, you chose to subtract all or a portion of a long term capital gain from your federal adjusted gross income because that amount had been reinvested in a new New York business, and if that reinvestment was sold in 1999, then include on line 21 the amount that you had previously subtracted.
- A-11 Deductions attributable to safe harbor leases (Such a lease is a financial arrangement between either a corporation, partnership, or certain grantor trusts and a person, firm, estate, or trust to acquire and use an asset; the arrangement is allowed for federal tax purposes, but is not allowed for state tax purposes unless it involves mass transit vehicles.) —
- If, in figuring your federal adjusted gross income, you took deductions attributable to a safe harbor lease (except for mass transit vehicles) made under an election provided for by section 168(f)(8) of the Internal Revenue Code as it was in effect for agreements entered into prior to January 1, 1984, then include those deductions on line 21, and see A-12, S-15, and S-16.
- **A-12** Safe harbor leases; election for qualified leased property (see A-11 above for a definition of safe harbor leases) —

If your financial matters in 1999 involved a safe harbor lease (except for mass transit vehicles) made under an election provided for by section 168(f)(8) of the Internal Revenue Code as it was in effect for agreements entered into prior to January 1, 1984, then you must include on line 21 the income that you would have included in your federal adjusted gross income if such an election had not been made. Also see A-11, S-15, and S-16.

A-13 Accelerated cost recovery system (ACRS) deduction — New York State does not allow ACRS depreciation for property placed in service inside or outside New York State during tax years 1981, 1982, 1983, and 1984. You must figure your New York depreciation by using one of the methods provided for in section 167 of the Internal Revenue Code as it was in effect on December 31, 1980 (e.g., straight line, declining balance, etc.).

For property (except for property classified as IRC section 280F property) placed in service

outside New York State for tax years beginning after 1984 but before 1994, New York did not allow ACRS or MACRS depreciation under section 168 of the IRC. Instead, New York allowed the depreciation deduction that would have been allowed under IRC section 167 as it was in effect on December 31, 1980.

However, as a result of a recent court decision, if you claimed ACRS depreciation on your federal return for property not classified as IRC section 280F property and that property was placed in service outside New York State in tax years beginning after December 31, 1984, but before January 1, 1994 (including property on which ACRS depreciation was figured in accordance with the Federal Tax Reform Act on 1986), then you may:

- continue using the pre-1981 IRC section 167 depreciation on that property, making the applicable depreciation addition and subtraction: or
- choose to switch to the IRC section 168 depreciation deduction.

If you choose to switch to the IRC section 168 depreciation deduction, you are no longer responsible for making the New York depreciation addition and subtraction adjustments since you will now be allowed to claim the same depreciation as was claimed on the federal tax return for property placed in service outside New York State during tax years 1985 through 1993. If you switch to IRC section 168 depreciation, you must use IRC section 168 depreciation from this taxable year forward, and you must use it for all subject property owned by the taxpayer. For more information concerning this property, see TSB-M-99(1)I. This TSB-M is available on the Department website (see *Need help?* on the back cover of these instructions).

If you claimed ACRS depreciation on your federal return for:

- property placed in service during tax years 1981 through 1984 (other than 280F property); or
- Property placed in service outside New York State for 1985 through 1993 (other than 280F property) and you elect to continue using IRC 167 depreciation;

then include on line 21 the amount that was deducted in figuring your federal adjusted gross income. You must complete and attach Form IT-399, *New York State Depreciation Schedule.*

A-14 Accelerated cost recovery property; year of disposition adjustment — If you disposed of property which was depreciated for federal purposes using ACRS, and if ACRS depreciation was not allowed for state purposes, then you must complete Part II of Form IT-399, New York State Depreciation Schedule, to figure the amount to include on line 21.

Additions A-15, A-16, A-17, and A-18 apply to S corporation shareholders only. For additional information, see New York State Publication 35, New York Tax Treatment of S Corporations and Their Shareholders.

A-15 S corporation shareholders; reduction for taxes — If you are a shareholder of an S corporation for which the election to be a New York S corporation is in effect for the taxable year, then include on

line 21 your pro rata share of the S corporation's reductions for taxes imposed on built-in gains and reductions for taxes imposed on excess net passive income as described in sections 1366(f)(2) and (3) of the Internal Revenue Code.

A-16 S corporation shareholders; pass-through loss or deduction items — If you are a shareholder of an S corporation for which the election to be a New York S corporation was not in effect for the taxable year, then include on line 21 any S corporation pass-through items of loss or deduction taken into account in figuring your federal adjusted gross income, pursuant to section 1366 of the Internal Revenue Code.

A-17 S corporation shareholders; distributions relating to stock, cash distributions during post termination transition period, and distributions of undistributed taxable income — If you had S corporation distributions that were not included in federal adjusted gross income due to the application of Internal Revenue Code sections 1368, 1371(e) or 1379(c), and if these distributions were not previously subject to New York personal income tax because the election to be a New York S corporation was not in effect, then include these distributions on line 21.

A-18 S corporation shareholders; disposition of stock or indebtedness with increased basis - If you had a gain or loss reported on your federal income tax return because of the disposition of stock or indebtedness of an S corporation, and if that S corporation did **not** have an election to treat the corporation as a New York S corporation in effect for any taxable year beginning, in the case of a corporation taxable under Article 9-A, general business corporation, after December 31, 1980, and, in the case of a corporation taxable under Article 32, banking corporation franchise tax, beginning after December 31, 1996, then include on line 21 the increase in basis of stock or indebtedness that is due to the application of Internal Revenue Code sections 1376(a) (as it was in effect for taxable years beginning before January 1, 1983) and 1367(a)(1)(A) and (B) for each taxable year that the New York election was not in effect.

Note: The Internal Revenue Code sections referenced above pertain to S corporation undistributed taxable income that was required to be included in the shareholder's federal adjusted gross income.

A-19 Interest related to a corporate acquisition — New York State law specifically requires that, in some cases, up to 5% of interest that is related to a corporate acquisition and that is deducted in figuring New York adjusted gross income (without regard to this modification) be added to federal adjusted gross income.

If you figured in a deduction for interest expense relating to a corporate acquisition when figuring either your federal adjusted gross income or a subtraction modification used to determine your New York adjusted gross income, then include this interest expense on line 21. Attach a separate schedule to your return showing your computation. For more information, see TSB-M-89(10)I, Mergers and Acquisitions, dated February 20, 1990.

New York additions (con't)

A-20 New York City flexible benefits program (IRC 125) — If your wage and tax statement(s), New York State Form IT-2102 (Copy 1, Box 6) or federal Form W-2 (Copy 2, Box 14), show(s) that an amount was deducted or deferred from your salary under a flexible benefits program established by the city of New York or certain other New York City public employers on your behalf, then include this amount on line 21.

Note: For purposes of this addition, certain other New York City public employers include:

- City University of New York;
- New York City Health and Hospitals Corporation;
- New York City Transit Authority;
- New York City Housing Authority;
- New York City Off-Track Betting Corporation;
- New York City Board of Education;
- New York City School Construction Authority;
- New York City Rehabilitation Mortgage Insurance Corporation;
- Manhattan and Bronx Surface Transit Operating Authority; and
- Staten Island Rapid Transit Authority.

A-21 Health insurance and the welfare benefit fund surcharge — If you were a career pension plan member of the New York City Employees' Retirement System or the New York City Board of Education Retirement System, and if you have an amount shown on your wage and tax statement(s), New York State Form IT-2102 (Copy 1) or federal Form W-2 (Copy 2) that was deducted from your salary for health insurance and the welfare benefit fund surcharge, then include this amount on line 21.

A-22 Farmers' school tax credit — If you claimed the farmers' school tax credit on your 1998 New York State tax return, and if you deducted your school taxes in figuring your federal adjusted gross income on your 1998 federal return, then you must include the amount of the credit claimed for 1998 on line 21 of this year's return. However, do not make this modification if you were required to report the amount of the credit as income on your 1999 federal return.

A-23 College tuition savings distributions
— If you made a nonqualified withdrawal from a New York State college choice tuition program account, **then** include that amount on line 21.

A withdrawal is nonqualified if the funds are used for purposes other than the higher education of the designated beneficiary.

A-24 Qualified emerging technology investments (QETI) — If you elected to defer the gain from the sale of QETI, then you must add to federal adjusted gross income the amount previously deferred when the reinvestment in the New York qualified emerging technology company which qualified you for that deferral is sold. See subtraction S-30 on page 24.

New York subtractions

Line 24

Pensions of New York State and local governments and the federal government

Any pension you received, or distributions made to you from a pension plan which represents a return of contributions in a year prior to retirement, as an officer, employee, or beneficiary of an officer or employee of:

- New York State which includes:◆ State and City University of New York and New York State Education Department employees who belong to the Optional Retirement Program; and
 - Manhattan and Bronx Surface Transit Operating Authority (MABSTOA); and
 - Long Island Railroad Company.
- ☐ Local governments within the state;

☐ the United States, its territories or possessions, political subdivisions of these territories or possessions, the District of Columbia or any agency or instrumentality of any of the above (including the military) that was included in your federal adjusted gross income (section 612(c)(3) of the Tax Law).

Caution — In the case of the Optional Retirement Program, only that portion of the pension payments or return of contributions that is attributable to your employment with the State or City University of New York or New York Education Department would qualify for the above subtraction.

The portion of pension payments or return of contributions that was attributable to your employment by an employer other than a New York public employer, such as a private university, and any portion attributable to contributions you made to a supplemental annuity plan which was funded through a salary reduction program do not qualify for the subtraction. However, if these payments are periodic and the individual is 59½ or older, those payments, up to a maximum amount of \$20,000, would qualify for the pension and annuity income exclusion under section 612(c)(3-a) of the Tax Law. For more information, see the instructions for line 27 below.

Line 26

Interest income on U.S. government bonds

Enter the amount of interest income from U.S. government bonds or other U.S. government obligations that is included in the amount you reported on line 2. (This may be all or part of the line 2 amount, or it may be zero. Check your interest income records to determine the correct amount to enter on line 26.) Interest income on bonds or other obligations of the U.S. government is **not** taxed by New York

Dividends you received from a regulated investment company (mutual fund) that invests in obligations of the U.S. government and meets the 50% asset requirement each quarter qualify for the subtraction at line 26 Once this requirement is met, the portion of the dividends you receive that may be subtracted is based upon the portion of taxable income received by the mutual fund that is derived from federal obligations (section 612(c)(1) of the Tax Law).

Further information relating to meeting the 50% asset requirement and figuring your allowable subtraction (if any), can be obtained from the mutual fund.

If you include an amount on line 26 from more than one line on Form IT-201, attach a schedule showing the breakdown from each

Do not list the same interest more than once on lines 26 and 28; see the instructions for line 28, subtraction S-1 below, and subtraction S-3 on page 22.

Line 27

Pension and annuity income exclusion

If you were age 59½ before January 1, 1999, enter the qualifying pension and annuity income included in your 1999 federal adjusted gross income, but not more than \$20,000. If you became 591/2 during 1999, enter only the amount received after you became 59½, but not more than \$20,000.

Do **not** enter any pension income you received from New York State, local governments within the state, and the United States here; see the instructions for line 24 on this page.

Special rule for conversions of conventional IRAs to Roth IRAs - If you converted your traditional IRA to a Roth IRA during 1998, and you qualified to report the IRA income over a four-year period for federal tax purposes, you may exclude up to \$20,000 of that IRA income for each of the four years in which you are age 59½ or older for the entire year. If you reach age 59½ during the tax year, you must prorate the IRA income for that year based on the number of days that you were age 591/2 or older.

Example: you converted your \$40,000 traditional IRA to a Roth IRA during 1998, and will report \$10,000 of the income in each of the tax years 1998 through 2001. You reach age 59½ on November 1, 1999, and therefore were age 59½ for 61 days during 1999. The portion of your 1999 IRA income that qualifies for the exclusion is \$1,671 (\$10,000 x 61/365).

If you convert your traditional IRA to a Roth IRA and do not qualify to include the income over a four-year period, you may take the exclusion only if you were age 591/2 at the time the conversion took place.

Qualifying pension and annuity income includes:

- periodic payments for services you performed as an employee before you
- periodic and lump-sum payments from an IRA, but **not** payments derived from contributions made after you retired;
- periodic payments from an HR-10 (Keogh) plan, but **not** payments derived from contributions made after you retired;
- lump-sum payments from an HR-10 (Keogh) plan, but only if federal Form 4972 is not used. Do **not** include that part of your payment that was derived from contributions made after you retired;

distributions of benefits from a cafeteria plan (IRC section 125) or a qualified cash or deferred profit-sharing or stock bonus plan (IRC section 401(k)), but not distributions derived from contributions made after you retired.

If you and your spouse both qualify, each of you can subtract up to \$20,000 of your own pension and annuity income. However, you cannot claim any unused part of your spouse's exclusion.

If you received the pension and annuity income of a decedent, you may make this subtraction if the decedent would have been entitled to it, had the decedent continued to live, regardless of the age of the beneficiary. If the decedent would have become 59½ during 1999, enter only the amount received after the decedent would have become 59½, but not more than \$20,000.

If you are also claiming the disability income exclusion, the total of your pension and annuity income exclusion and disability income exclusion cannot exceed \$20,000.

For more information, see Publication 36, General Information for Senior Citizens and Retired Persons.

Line 28

Other subtractions

Some subtractions that are not as common as those identified individually on Form IT-201 are reported on line 28 as *Other* subtractions. The requirement for these subtractions from federal adjusted gross income is provided for in New York Tax Law sections 612(c)(1) through 612(c)(36).

Identify any of the following subtractions (below and on pages 22, 23, and 24) that apply to you by writing the item number (S-1 through S-30) and the amount of each subtraction in the white area on line 28. Enter the total amount of these other subtractions on line 28 in the money column.

- S-1 Certain investment income from U.S. government agencies If you included in your federal adjusted gross income any interest or dividend income on bonds or securities of any United States authority, commission or instrumentality that is exempt from state income taxes under federal laws, then include that income on line 28. If you are uncertain whether a particular federal bond or security is exempt from state income tax, contact the New York State Tax Department (see Need help? on the back cover of these instructions).
- S-2 Certain railroad retirement income and railroad unemployment insurance benefits — If you included in your 1999 federal adjusted gross income either:
- supplemental annuity or Tier 2 benefits received under the Railroad Retirement Act of 1974; or
- benefits received under the Railroad Unemployment Insurance Act;

and if those benefits are exempt from state income taxes under Title 45 of the United States Code, then include that income on line 28.

New York subtractions (continued)

- Certain investment income exempted by other New York State laws - If you included in your federal adjusted gross income any interest or dividend income from any obligations or securities authorized to be issued by the laws of New York State, and if that income is exempt from state taxation by those laws (such as income received from bonds, mortgages, and income debenture certificates of limited dividend housing corporations organized under the Private Housing Finance Law), then include that income on line 28. If you are uncertain whether a particular obligation or security is exempt from state income tax, contact the New York State Tax Department at the number on the back cover of these instructions.
- Trade or business interest expense on loans used to buy federally tax exempt obligations that are taxable to New York **State** — If investment income from an obligation is taxable to a trade or business, then interest expense incurred to buy that obligation is deductible when determining New York adjusted gross income.

If you are including, on either line 19 or line 21, interest income from bonds or other obligations that are federally tax exempt but taxable to New York State, and if that interest expense is attributable to a trade or business carried on by you (as opposed to personal investments), then include that interest expense on line 28.

Trade or business expenses (other than interest expense) connected with federally tax-exempt income that is taxable to New York State — If income from an obligation is taxable to a trade or business. then expenses incurred to acquire or maintain that income is deductible when determining New York adjusted gross income.

If you are including, on either line 19 or line 21, income that is federally tax exempt but taxable to New York State, and if you incurred expenses to either produce or collect that income or manage, conserve or protect the assets that produce that income that were not deducted for federal purposes, and if those expenses are attributable to a trade or business carried on by you (as opposed to personal investments), **then** include that expense on line 28.

Amortizable bond premiums on bonds that are owned by a trade or business and the interest on which is federally tax-exempt income but taxable to New York State — If investment income from an obligation is taxable to a trade or business, then expenses incurred to buy that obligation are deductible when determining New York adjusted gross income.

If you are including, on either line 19 or line 21, interest income that is federally tax exempt but taxable to New York State, and if those bonds were bought for more than their face value (i.e., at a premium), and if you did not reduce your federal adjusted gross income by deducting the amortization of that premium attributable to 1999, and if those bonds were owned by a trade or business carried on by you in 1999 (as opposed to personal investments), then include that amortization on line 28.

Professional service corporation shareholders — Between 1969 and 1988 New York State did not allow certain expenses of professional service corporations that were deductible on federal returns. When income attributable to those expenses is eventually received, it is not taxable to New York State.

If you received or were credited with pension or annuity income or other income or gain from a plan acquired through a professional service corporation (PSC) that was both

- · based on membership in that PSC, and
- included in your federal adjusted gross income for 1999,

and if, in a taxable year ending after 1969 and beginning before 1988, you included deductions made by that PSC for contributions to plans that produced that pension, annuity or other income, then include on line 28 the portion of those previously added deductions that can be allocated to the income you included in your 1999 federal adjusted gross

Wage and salary expenses allowed as federal credits but not as federal expenses —The federal government allows certain wage and salary payments to others to be taken as credits against taxes instead of as expenses against income. New York State does not have comparable credits, but does allow the expenses.

If you are entitled to take either a federal Indian employment credit, a work opportunity credit, or an empowerment zone employment credit for wages and salaries paid in 1999 to one or more people in certain groups, then include the amount of wages not deducted on line 28.

Sales or dispositions of assets acquired before 1960 with greater state than federal bases — When federally taxable gains are realized from the sale of certain assets that have higher adjusted bases for state tax purposes, subtraction adjustments must be made to reduce the gain for state tax purposes. State income tax laws prior to 1960 and currently existing state income tax laws about depletion can cause these differences in adjusted bases.

If your federal adjusted gross income included gain that was from either:

- property that had a higher adjusted basis for New York State income tax purposes than for federal tax purposes on December 31, 1959 (or on the last day of a fiscal year ending during 1960); **or**
- property that was held in connection with mines, oil or gas wells, and other natural deposits and that had a higher adjusted basis for New York State income tax purposes than for federal tax purposes when sold:

then include on line 28 of your return the lesser of:

- the gain itself; or
- the difference in the adjusted bases.

Note: If you divide the gain on the sale or other disposition of jointly owned property between you and your spouse, then you must also divide any subtraction for different adjusted bases between you and your spouse as well.

S-10 Income earned before 1960 and previously reported to New York State Due to a different set of state income tax laws for any tax year ending before 1960 (and any fiscal tax year ending during 1960), income that is reportable for federal purposes for 1999 that was reported for New York State tax purposes then, is not subject to New York State tax again.

If you included any income (including annuity income) or gain in your 1999 federal adjusted gross income that was properly reported as income to New York State prior to 1960 (or during a fiscal year ending in 1960) by either:

- vourself: or
- the decedent or estate or trust from whom you acquired that income or gain;

then include that income or gain on line 28.

S-11 Cost depletion — New York State does not allow percentage depletion of natural resource holdings (see A-7 on page 18) but does allow cost depletion.

If you are making addition number A-7, for any percentage depletion deducted for property in determining your federal adjusted gross income, then:

- compute the cost depletion that would be allowed on that property by section 611 of the Internal Revenue Code without any reference to either section 613 or 613-a of that code: and
- include that amount on line 28 of your return.

S-12 Special depreciation expenditures — The excess expenditures incurred in taxable years beginning before 1987 in connection with depreciable, tangible business property located in New York State may be carried over to the following taxable year or years and subtracted from federal adjusted gross income for that year(s) if those expenses exceeded your New York adjusted gross income before the allowance of those expenditures.

If you incurred such expenditures, then complete Form IT-211, Special Depreciation Schedule, to figure the amount to include on line 28.

S-13 Loss from the sale or disposition of property that would have been realized if a federal estate tax return had been required

— If you acquired property from a decedent and the property was valued by the executor of the estate in such a manner where the estate was insufficient to require the filing of a federal estate tax return, and a loss on the sale would have been realized if a federal estate tax return had been required, then include on line 28 the amount of the loss that would have been realized.

S-14 Gain to be subtracted from the sale of a new business investment reported on vour federal income tax return — If you reported a capital gain on your federal income tax return from the sale of a new business investment that was issued before 1988 and was held at least four years but less than five years, **then** you must include on line 28 twenty-five percent (25%) of that federal gain. If the investment was held at least five years but less than six years, include fifty percent (50%) of that federal gain. If the investment was held at least six years, include one-hundred percent (100%) of that federal

23

New York subtractions (continued)

S-15 Amount that was included in federal adjusted gross income because the IRC 168(f)(8) election was made (see A-11 for a definition of safe harbor leases) - If an amount was included in federal adjusted gross income (except for mass transit vehicles) solely because you made the safe harbor election on your federal return for agreements entered into before January 1, 1984, then you must include that amount on line 28.

S-16 Amount that could have been excluded from federal adjusted gross income had the IRC 168(f)(8) election not been made (see A-11 for a definition of safe harbor leases) — If an amount could have been excluded from federal adjusted gross income (except for mass transit vehicles) had the safe harbor election not been made on your federal return for agreements entered into before January 1, 1984, then you must include that amount on line 28.

S-17 New York depreciation allowed — New York does not allow ACRS depreciation for property placed in service inside or outside New York State during tax years 1981, 1982, 1983, and 1984. You must figure your New York State depreciation by using one of the methods provided for in section 167 of the Internal Revenue Code as it was in effect on December 31, 1980 (e.g., straight line, declining balance, etc.).

For property (except for property classified as IRC section 280F property) placed in service outside New York State for tax years beginning after 1984 but before 1994, New York did not allow ACRS or MACRS depreciation under section 168 of the IRC. Instead, New York allowed the depreciation deduction that would have been allowed under IRC section 167 as it was in effect on December 31, 1980.

However, as a result of a recent court decision, **if** you claimed ACRS depreciation on your federal return for property not classified as IRC section 280F property and that property was placed in service **outside** New York State in tax years beginning after December 31, 1984, but before January 1, 1994 (including property on which ACRS depreciation was figured in accordance with the Federal Tax Reform Act of 1986), **then** you

- continue using the pre-1981 IRC section 167 depreciation on that property, making the applicable depreciation addition and subtraction; or
- choose to switch to the IRC section 168 depreciation deduction.

If you choose to switch to the IRC section 168 depreciation deduction, you are no longer responsible for making the New York depreciation addition and subtraction adjustments since you will now be allowed to claim the same depreciation as was claimed on the federal tax return for property placed in service outside New York State during tax years 1985 through 1993. If you switch to IRC section 168 depreciation, you must use IRC section 168 depreciation from this taxable year forward, and you must use it for all subject property owned by the taxpayer. For more information concerning this property, see

TSB-M-99(1)I. This TSB-M is available on the Department website (see Need help? on the back cover of these instructions).

If you claimed ACRS depreciation on your federal return for:

- property placed in service during tax years 1981 through 1984 (other than 280F property); or
- property placed in service outside New York State for 1985 through 1993 (other than 280F property) and you elect to continue using IRC 167 depreciation;

then include on line 21 the amount that was deducted in figuring your federal adjusted gross income. You must complete and attach Form IT-399, New York State Depreciation Schedule.

S-18 Amount of ACRS deduction which is greater than depreciation claimed for New York State (year of disposition adjustment) — If you dispose of property that was placed in service inside or outside New York State after December 31, 1980, but before January 1, 1985, or property that was placed in service outside New York State after December 31, 1984, but before January 1, 1994 (except for section 280F property), and your total federal ACRS deduction is more than your New York depreciation deduction for that property, **then** complete Part II of Form IT-399, New York State Depreciation Schedule, to figure the amount of the adjustment to enter on line 28. See addition A-14 on page 19.

Subtractions S-19 and S-20 apply to S corporation shareholders only. For additional information see New York State Publication 35, New York Tax Treatment of S Corporations and Their Shareholders.

S-19 S corporation shareholders; disposition of stock or indebtedness with a reduced basis/New York additions previously made for distributions relating to stock, cash distributions during post termination transition period, and distributions of undistributed taxable income — If you had a gain or loss reported on your federal income tax return because of the disposition of stock or indebtedness of an S corporation, and if that S corporation did **not** have an election to treat the corporation as a New York S corporation in effect for any taxable year beginning, in the case of a corporation taxable under Article 9-A, general business corporation, after December 31, 1980, and, in the case of a corporation taxable under Article 32, banking corporation franchise tax, beginning after December 31, 1996, then include on line 28 the reduction in basis of stock or indebtedness that is due to the application of Internal Revenue Code sections 1376(b) (as it was in effect for taxable years beginning before January 1, 1983) and 1367(a)(2)(B) and (C) for each taxable year that the New York election was **not** in effect.

If you previously made any New York additions to federal adjusted gross income required under addition A-17 on page 19 (section 612(b)(20) of the New York Tax Law) that were made with respect to the stock described above, then include the total of those additions on line 28.

Note: The Internal Revenue Code sections referenced above pertain to the shareholder's pro rata share of S corporation loss and deduction that was required to be taken into account in figuring the shareholer's federal adjusted gross income.

S-20 S corporation shareholders pass-through income — If you are a shareholder of an S corporation for which the election to be a New York S corporation was not in effect for the taxable year, then include on line 28 any S corporation pass-through income that was included in your federal adjusted gross income pursuant to section 1366 of the Internal Revenue Code.

S-21 Certain disability income that could have been deducted under former IRC section 105(d) — Disability income included in your federal adjusted gross income may be subtracted when figuring your New York adjusted gross income.

If you were not yet 65 when your tax year ended and you retired on disability and were permanently and totally disabled when you retired, then complete Form IT-221, Disability Income Exclusion, to compute your disability income exclusion to enter on line 28.

S-22 Accelerated death benefits received that were includable in federal gross income - If you included in your federal adjusted gross income an amount received by any person as an accelerated payment or payments of part or all of the death benefit or special surrender value under a life insurance policy or a payment received as a viatical settlement, as a result of terminal illness defined as life expectancy of 12 months or less, or of a medical condition requiring extraordinary medical care of treatment, regardless of life expectancy, **then** include that amount on line 28.

S-23 Contributions for Executive Mansion, natural & historical resources, not deducted elsewhere — If you made contributions for the purpose of the preservation, improvement, and promotion of the Executive Mansion as a historical and cultural resource of the state of New York, or if you made contributions to the Natural Heritage Trust for the purpose of the preservation and improvement of the natural and historical resources constituting the natural heritage of the people of the state of New York in furtherance of their welfare and prosperity, and you did not deduct the amounts in determining federal adjusted gross income or New York itemized deductions, then include that amount on line 28 (sections 54.15 and 55.15 of the Arts and Cultural Affairs Law).

New York subtractions (continued)

S-24 Qualified long-term care insurance — Qualifying long-term care insurance means a policy that is both approved by the New York State superintendent of insurance (pursuant to section 1117(g) of the Insurance Law) and is a qualified long-term care insurance contract under section 7702B of the Internal Revenue Code which entitles you to claim the premiums paid as a federal itemized deduction.

If you paid premiums for qualifying long-term care insurance, **then** include on line 28 the amount of premiums paid, up to the limitation shown below.

If you are married and both you and your spouse have qualifying long-term care premiums, both of you may claim the subtraction up to the qualifying amounts. However, you may not claim any unused part of your spouse's subtraction.

Limitation

If your age at the end of 1999 was:	You cannot claim more than:
40 or younger	\$ 210
at least 41 but not older than 50	400
at least 51 but not older than 60	800
at least 61 but not older than 70	2,120
71 or older	2,660

If you are figuring your New York itemized deduction on Form IT-201-ATT, see the instructions for Form IT-201-ATT, line 9, on page 36.

- S-25 Long-term residential care deduction If you were a resident in a continuing care retirement community that was issued a certificate of authority by the New York State Department of Health to operate as a continuing care retirement community, then include in line 28 the portion of the fees you paid during the year that are attributable to the cost of providing long-term benefits to you under a continuing care contract. However, do not enter more than the premium limitation shown for your age in the table for S-24 above. If you and your spouse both qualify, you may each take the subtraction. However, you cannot claim any unused part of your spouse's subtraction.
- S-26 College tuition savings deduction If you made contributions as the account owner to one or more tuition savings account(s) established under the New York State college choice tuition savings program, and the contributions were not deductible or eligible for a credit for federal income tax purposes, then include that amount, up to \$5,000, on line 28.

For a husband and wife who are each account owners, each may enter on line 28 up to \$5,000 of contributions to a family tuition account. However, one spouse may not claim the unused part of the other spouse's subtraction.

S-27 College tuition savings distributions
— If you made a withdrawal from a New York
State college choice tuition savings program
account and part of the withdrawal was
included in your federal adjusted gross
income, then include on line 28 the amount
included in federal adjusted gross income.

S-28 Distributions made to a victim of Nazi persecution — If you included in your federal adjusted gross income amounts received from an eligible settlement fund or grantor trust as defined by section 13 of the Tax Law (because you were an individual who was persecuted or targeted for persecution by the Nazi regime because of race, religion, ethnicity, sexual orientation, national origin or physical or mental disability or handicap), or distributions received because of your status as a victim of Nazi persecution, or as a spouse or heir of the victim (successors or assignees, if payment is from an eligible settlement fund or grantor trust), then include that amount on line 28.

S-29 Items of income related to assets stolen from, hidden from, or otherwise lost to a victim of Nazi persecution — If you received items of income attributable to. derived from, or in any way related to assets stolen from, hidden from, or otherwise lost to a victim of Nazi persecution immediately prior to, during, and immediately after World War II, including but not limited to interest on the proceeds receivable as insurance under policies issued to a victim of Nazi persecution by European insurance companies immediately prior to and during World War II, or as a spouse or heir of such victim, and that income was included in your federal adjusted gross income, then include on line 28 the amount of that income included in federal adjusted gross income.

However, do not include on line 28 income attributable to assets acquired with assets as described above or with the proceeds from the sale of any asset described above. Also, do not enter on line 28 any income if you were not the first recipient of the asset, or if you are not a victim of Nazi persecution, or a spouse or descendent of a victim.

- **S-30** Qualified emerging technology investments (QETI) You may defer the gain on the sale of qualified emerging technology investments (QETI) that are:
 - (1) held for more than 36 months; and
 - (2) rolled over into the purchase of a QETI within 365 days.

Replacement QETI must be purchased within the 365-day period beginning on the date of sale. Gain is not deferred and must be recognized to the extent that the amount realized on the sale of the original QETI exceeds the cost of replacement QETI. The gain deferral applies to any QETI sold on or after March 12, 1998, that meets the holding-period criteria. The gain deferred must be added back in the year the replacement QETI is sold.

If you elect to defer the gain from the sale of QETI, then include on line 28 the amount of the gain deferral to the extent the gain was included in federal adjusted gross income. If purchase of the replacement QETI within the

365-day period occurs in the same taxable year as the sale of the original QETI, or in the following taxable year and before the date your personal income tax return is filed, then, take the deduction on that return. If purchase of the replacement QETI within the 365-day period occurs in the following taxable year and on or after the date your personal income tax return is filed, then you must file an amended return to claim the deduction (see Form IT-201-X, Amended Resident Income Tax Return, on page 10).

A QETI is an investment in the stock of a corporation or an ownership interest in a partnership or limited liability company (LLC) that is a qualified emerging technology company. A QETI is also an investment in a partnership or an LLC to the extent that such partnership or LLC invests in qualified emerging technology companies. The investment must be acquired by the taxpayer as provided in Internal Revenue Code (İRC) section 1202(c)(1)(B), or from a person who acquired it pursuant to this section. IRC section 1202(c)(1)(B) requires the acquisition to be original issue from the company, either directly or through an underwriter, and in exchange for cash, services, or property (but not in stock).

A qualified emerging technology company is a company that is located in New York State, that has total annual product sales of 10 million dollars or less, and meets either of the following criteria:

- its primary products or services are classified as emerging technologies; or
- it has research and development activities in New York State and its ratio of research and development funds to net sales equals or exceeds the average ratio for all surveyed companies classified (as determined by the National Science Foundation in the most recently published results from its Survey of Industry Research and Development, or any comparable successor survey, as determined by the Tax Department.

For up-to-the-minute information on New York State tax matters, including matters that may affect your New York State personal income tax return, visit our website at www.tax.state.ny.us

Tax computation

The lines for entering your federal itemized deductions are on **Form IT-201-ATT.** If you itemized your deductions on federal Form 1040, fill in lines 1 through 14, Part I, of Form IT-201-ATT. Compare the line 14 amount to your allowable standard deduction amount from the **Standard deduction table** below and enter the larger amount on line 32.

If you claim the standard deduction on line 32 and if the only entries made on Form IT-201-ATT are in Part I, do not attach Form IT-201-ATT to Form IT-201.

Line 32

Standard or itemized deduction

The deduction you take on line 32 depends on which deduction you took on federal Form 1040.

☐ If you took the standard deduction on your federal return or you did not have to file a federal return, you must take the standard deduction on line 32. Find the correct amount for your filing status in the Standard deduction table below and be sure to mark an "X" in the standard deduction box on line 32;

Standard deduction table Standard deduction enter on Form IT-201, line 32 Filing status

① Single and you marked item C Yes	\$ 3,000
① Single and you marked item C No	7,500
② Married filing joint return	13,000
Married filing separate return	6,500
Head of household (with qualifying person)	10,500
⑤ Qualifying widow(er) with	

dependent child 13,000

☐ If you itemized your deductions on federal Form 1040, compare the Form IT-201-ATT, line 14 amount to your standard deduction from the table above. Your tax will be less if you enter on line 32 the larger of these amounts (if you marked filing status ③, see Caution below). To show which deduction you are taking, be sure to mark an "X" in either the standard or the itemized deduction box on line 32.

Caution If you are married and filing separate returns (filing status 3), both of you must take the standard deduction unless both of you itemized deductions on your federal returns and both of you elect to itemize deductions on your New York returns.

If you elect to itemize deductions on line 32 of your New York return, you must attach your completed Form IT-201-ATT to your Form IT-201.

Line 34

Need help? See the phone numbers on the back cover of these instructions.

Dependent exemptions

Enter on line 34 the number of your dependent exemptions from the Dependent exemption worksheet below.

Caution: Unlike on your federal return, personal exemptions for yourself and for your spouse are **not** allowed on your New York State return.

If you did not have to file a federal return, enter on lines a and b of the worksheet the number of exemptions that would be allowed for federal income tax purposes.



Dependent exemption worksheet -

- a. Enter the number of exemptions claimed on federal Form 1040 or 1040A, line 6d a. _
- b. Enter the total number of boxes checked on federal Form 1040 or 1040A, line 6a and line 6b b.
- c. Subtract line b from line a. This is the number of your dependent exemptions to enter in the box(es) on Form IT-201, line 34 c. _

Personal exemptions for you and for your spouse are not allowed.

Example — If the result on line c above was "2," the entry on Form IT-201, line 34 would

2,000.00 🛮 34.

Since the value of each dependent exemption is \$1,000, the total value of dependent exemptions in this example is \$2,000.

Line 35

Taxable income

Subtract line 34 from line 33. The result is your taxable income. Use this amount to find your tax on line 36. If line 34 is more than line 33, leave line 35 blank.

Line 36

New York State tax

Find your New York State tax by using either the red **New York State Tax Table** on pages 57 through 64 or, if applicable, Tax computation worksheet 1 or 2 below:

If your New York adjusted gross income
(amount on Form IT-201, line 31) is
\$100,000 or less, find your New York State
tax on the amount on line 35 by using the
New York State Tax Table on red pages 57
through 64 of these instructions. Be sure
you use the correct column. After you have
found the correct tax, enter that amount on
line 26

☐ If the amount on Form IT-201, line 31, is more than \$100,000 but not more than \$150,000, you must compute your tax using Tax computation worksheet 1 below; do not use the New York State Tax Table.



Tax computation worksheet 1 —

1.	Enter your New York adjusted gross
	income from Form IT-201, line 31

- 2. Enter your taxable income from Form IT-201, line 35 2. ___
- 3. Multiply line 2 by
- Enter your New York State tax on the line 2 amount above from the New York State Tax Table on red pages 57 through 64 4.
- 5. Subtract line 4 from line 3 5. _
- 6. Enter the excess of line 1 over \$100,000 (cannot exceed \$50,000) 6. _
- 7. Divide line 6 by \$50,000 and carry the result to four decimal places (cannot exceed 1.0000) 7. _
- 8. Multiply line 5 by line 7 8.
- 9. Add lines 4 and 8.

Enter	here and on	
Form	IT-201, line 36	. :

☐ If the amount on Form IT-201, line 31, is more than \$150,000, you must compute your tax using Tax computation worksheet 2 below; do not use the New York State Tax Table.



Tax computation worksheet 2 —

- 1. Enter your taxable income from Form IT-201, line 35 1. ___
- 2. Multiply line 1 by 6.85% (.0685).

Enter here and on Form IT-201, line 36 ... 2. ____

Credits and other taxes

Line 37

\$

2 2

2

2

3

New York State household credit

Enter your New York State household credit. You qualify to claim this credit if you marked the No box for item C on the front page of your Form IT-201 and if you marked

filing status ① **only (Single)** and the amount on Form IT-201, line 18, is **not** over \$28,000; or

☐ filing status ②, ③, ④, or ⑤ and the amount on Form IT-201, line 18, is not over \$32,000.

Filing status ① only (Single) - Use Household credit table I below to find the amount of your New York State household credit.

Filing status 2, 4 and 5 - Use Household credit table II below to find the amount of your New York State household credit. Married 1040EZ filers use column 2.

Filing status @ only (Married filing separate return) - Use Household credit table III below to find the amount of your New York State household credit.

New York State Household credit table I Filing status ① only (Single)

If Form IT-201, line 18 is:		
Over	but not	enter on Form IT-201, line 37:
	over	
\$	\$ 5,000*	\$ 75
5,000	6,000	60
6,000	7,000	50
7,000	20,000	45
20,000		40
25,000	28,000	20
28,000		No credit is allowed; do
,		not make an entry on
		Form IT-201, line 37.
		,

* This may be any amount up to \$5,000, including "0" or a negative amount. New York State

Filing status 2, 4 and 5

Household credit table II

And the number of exemptions from your federal return, If Form IT-201,

ine 18 is:		line 6d,	(married	1040E	Z filers	use col	umn 2),	is:	
Over	but not over	1 Enter or	2 n Form I	З Г-201, li	4 ne 37:	5	6	7	over 7**
\$	\$ 5.000*	\$ 90	105	120	135	150	165	180	15
5,000	+ - /	75	90	105	120	135	150	165	15
6,000	7,000	65	80	95	110	125	140	155	15
7,000	20,000	60	75	90	105	120	135	150	15
20,000	22,000	60	70	80	90	100	110	120	10
22,000	25,000	50	60	70	80	90	100	110	10
25,000	28,000	40	45	50	55	60	65	70	5
28,000	32,000	20	25	30	35	40	45	50	5
32,000		No credi	t is allow	ed; do n	ot make	e an enti	ry on		
		Form IT-	201, line	37.			-		

- * This may be any amount up to \$5,000, including "0" or a negative amount.
- ** For each exemption over 7, add amount in this column to column 7 amount.

New York State Household credit table III

Filing status 3 only (Married filing separate return)

If Form IT-201, line 18 *** And the number of exemptions from both

total from both r	eturns is:	tederai returns, iine		iine ba,	ine 6a, is:				
Over	but not over	1 Enter or	 2 n Form I	3 T-201, li	4 ne 37:	5	6	7	over 7**
\$	\$ 5,000*	\$ 45	52.50	60	67.50	75	82.50	90	7.50
5,000		37.50	45	52.50	60	67.50	75	82.50	7.50
6,000	7,000	32.50	40	47.50	55	62.50	70	77.50	7.50
7,000	20,000	30	37.50	45	52.50	60	67.50	75	7.50
20,000	22,000	30	35	40	45	50	55	60	5
22,000	25,000	25	30	35	40	45	50	55	5
25,000	28,000	20	22.50	25	27.50	30	32.50	35	2.50
28,000	32,000	10	12.50	15	17.50	20	22.50	25	2.50
32,000		No credi	it is allow	red; do r	ot make	e an enti	ry on		
		Form IT-	·201, line	37.					

- This may be any amount up to \$5,000, including "0" or a negative amount.
- For each exemption over 7, add amount in this column to column 7 amount.
- If spouse is filing Form IT-203, use the amount from the Federal amount column, line 18.

Line 39

New York State nonrefundable credits

Enter the total amount of New York State nonrefundable credits from Form IT-201-ATT, Part IV, Section B, line 52. These are: resident credit, accumulation distribution credit, solar electric generating equipment credit, investment credit, financial services industry investment credit, EDZ investment tax credit, EDZ employment incentive credit, financial services industry EDZ investment tax credit, financial services industry EDZ employment incentive credit, EDZ wage tax credit, ZEA wage tax credit, EDZ capital tax credit, special additional mortgage recording tax credit carryover, solar and wind energy credit carryover, employment of persons with disabilities credit, and alternative fuels credit. For more information, see Instructions for Form IT-201-ATT, Part IV, Other tax credits, on page 39.

Line 41

Net other New York State taxes

Enter the total amount of other New York State taxes from Form IT-201-ATT, Part II, line 32. These are: New York State tax on capital gain portion of lump-sum distributions, add-back of investment credit on early dispositions, add-back of financial services industry investment credit on early dispositions, add-back of financial services industry EDZ investment tax credit and EDZ employment incentive credit on early dispositions, add-back of EDZ capital tax credit, EDZ investment tax credit and EDZ employment incentive credit on early dispositions, add-back of resident credit for taxes paid to a province of Canada, add-back of farmers' school tax credit on converted property, add-back of alternative fuels credit, New York State separate tax on lump-sum distributions, and New York State minimum income tax. For more information, see Instructions for IT-201-ATT, Part II, Other New York taxes, on page 38.

Lines 43 through 50 apply only to New York City taxes. If you are not subject to New York City taxes, do not fill in these lines.

Line 43

City of New York resident tax

Find your New York City resident tax on the amount on line 35 by using the City of New York Tax Table on white pages 65 through 72 of these instructions. Be sure you use the correct column. After you have found the correct tax, enter that amount on line 43.

There is an example at the beginning of the table to help you find the correct tax.

Do not complete line 43 if you were a New York City resident for only part of 1999. Use Form IT-360.1, Change of City Resident Status, to figure your part-year New York City resident tax, and transfer it to Form IT-201-ATT, Part III, Other city of New York taxes, line 33. For more information, see IT-360.1-I, Instructions for Form IT-360.1.

If you are married and filing a joint New York State return and only one of you was a resident of New York City for all of 1999, do not enter an amount here. See the instructions for line 46 on page 27.

Credits and other taxes (continued)

Line 44

City of New York household credit

Enter your New York City household credit. You qualify to claim this credit if you marked the *No* box for item C on the front page of your Form IT-201 and if you marked......

☐ filing status <u></u> onl	y (Single) and the
amount on Form I	T-201, line 18, is not
over \$12,500; or	

☐ filing status ②, ③, ④, or ⑤ and the amount on Form IT-201, line 18, is **not** over \$22,500.

Caution: If you are married and filing a joint New York State return and only one of you was a resident of New York City for all of 1999, do not enter an amount here. See the instructions for line 46 below.

Filing status 1 only (Single) - Use $Household\ credit\ table\ IV$ below to find the amount of your New York City household credit.

Filing status ②, ④ and ⑤ - Use Household credit table V below to find the amount of your New York City household credit. Married 1040EZ filers use column 2.

Filing status ③ only (Married filing separate return) - Use Household credit table VI below to find the amount of your New York City household credit.

City of New York Household credit table IV Filing status ① only (Single)

If Form IT-201, line 18 is:

Over	but not over	enter on Form IT-201, line 44:

* This may be any amount up to \$5,000, including "0" or a negative amount.

City of New York Household credit table V Filing status 2, 4 and 5 And the number of exemptions from your federal return, If Form IT-201. line 18 is: line 6d, (married 1040EZ filers use column 2), is: over 7** Over but not 1 2 3 4 5 7 Enter on Form IT-201, line 44: over \$ \$15,000* \$ 30 60 90 120 150 180 210 30 25 25 15,000 17,500 50 75 100 125 150 175 17,500 20,000 15 30 45 60 75 90 105 15 20,000 22,500 10 20 30 40 50 60 70 10 No credit is allowed; do not make an entry on 22,500 Form IT-201, line 44.

- * This may be any amount up to \$15,000, including "0" or a negative amount.
- ** For each exemption over 7, add amount in this column to column 7 amount.

City of New York Household credit table VI Filing status ③ only (Married filing separate return)

If Form IT-201, line 18 *** total from both returns is: And the number of returns, line 6d, is:

And the number of exemptions from both federal returns, line 6d, is:

		,	,					
Over	but not over	1 Enter or			5	6	7	over 7**
\$	17,500 20,000		25	50 30	75 62.50 37.50 25	45	105 87.50 52.50 35	12.50 7.50
22,500			lit is allov -201, line	not mak	e an ent	ry on		

- * This may be any amount up to \$15,000, including "0" or a negative amount.
- ** For each exemption over 7, add amount in this column to column 7 amount.
- If spouse is filing Form IT-203, use the amount from the **Federal amount column**, line 18.

Line 46

Other city of New York taxes

Enter on this line the total amount of other New York City taxes from Form IT-201-ATT, line 37. These are: part-year city of New York resident tax, city of New York minimum income tax, full-year city of New York resident separate tax on lump-sum distributions, and full-year city of New York tax on capital gain portion of lump-sum distributions. For more information, see *Instructions for Form IT-201-ATT, Part III, Other city of New York taxes*, on page 39.

If you are self-employed and carry on a trade, business or profession in New York City, you may also be required to file Form NYC-202, City of New York Unincorporated Business Tax Return.

Since New York State does not administer the New York City unincorporated business tax, do not file your Form NYC-202 with your state return.

If you are married and filing a joint New York State return and only one of you was a resident of New York City for all of 1999, figure the New York City resident tax on the New York State taxable income of the city resident as would be required if separate federal returns were filed, reduced by the city of New York household credit (if applicable). Attach a separate piece of paper showing the computations. The spouse that was a part-year city of New York resident in 1999 should figure his or her part-year city of New York resident tax on Form IT-360.1. Transfer the combined tax amounts of both spouses from your separate piece of paper to line 46. Be sure to write the name and social security number of the New York City resident and Taxable income of New York City resident on the piece of paper.

How to get New York City forms

If you need to get forms and instructions from the NYC Department of Finance, you can get them by calling New York City Tax Fax at (718) 935-6114 from the telephone connected to your fax machine or modem (24 hours a day, 7 days a week); by calling New York City Taxpayer Assistance at (718) 935-6000 Monday through Friday between the hours of 9:00 a.m. and 4:30 p.m.; or by using the *Access Finance* kiosks inside the borough offices of the City Collector to print the forms you need. For hours and locations, call (718) 935-6736 and select message 414. You can also access the NYC government website, *NYC LINK*, at

http://www.ci.nyc.ny.us/finance for NYC Department of Finance forms, applications and information.

Line 48

City of New York nonrefundable credits

Enter the total amount of city of New York nonrefundable credits from Form IT-201-ATT, Part IV, Section C, line 55. These are: full-year city of New York resident UBT credit, and the city of New York accumulation distribution credit.

Credits and other taxes (continued)

Line 50

City of New York nonresident earnings tax Complete line 50 only if you are subject to the

New York City nonresident earnings tax.

If you were a nonresident of New York State but earned wages or conducted a trade or business in New York City (either as an individual or a member of a partnership), you are subject to the New York City nonresident earnings tax.

If you were a New York State resident who was not a resident of the city of New York but you earned wages or conducted a trade or business in the city of New York, you are no longer subject to the city of New York nonresident earnings tax beginning on and after July 1, 1999. Also, if you were a New York State resident who was not a resident of the city of New York but began earning wages or conducting business in the city of New York on or after July 1, 1999, you will not be subject to the city of New York nonresident earnings tax.


Fill in Form NYC-203, City of New York Nonresident Earnings Tax Return, and enter the tax on line 50. Attach Form NYC-203 to the back of your Form IT-201. For more information, see the instructions for Form NYC-203.

Lines 51, 52, and 53 apply only to Yonkers taxes. If you are not subject to Yonkers taxes, do not fill in these lines.

Line 51

City of Yonkers resident income tax surcharge

Enter on line 51 your Yonkers resident income tax surcharge from the Yonkers worksheet, line i, below. However, if you did not make an entry on line 42, leave line 51 blank also.



and Tax Credits,

Yonkers resident tax rate

line 63, if any e. -Add lines b, c, d, and e f. _ Subtract line f from line a g. _

(10 percent) h. _ Multiply line g by line h. Enter this amount on Form IT-201, line 51 i.

Do not complete line 51 if you were a Yonkers resident for only part of 1999. Use Form IT-360.1, Change of City Resident Status, to figure your part-year Yonkers resident income tax surcharge, and transfer it to Form IT-201, line 53. For more information, see IT-360.1-I, Instructions for Form IT-360.1.

If you are married and filing a joint New York State return and only one of you was a resident of Yonkers for all of 1999, figure the Yonkers resident income tax surcharge on the New York State tax of the city resident as would be required if separate federal returns were filed. Attach a separate schedule showing your computations. Be sure to write the name and social security number of the Yonkers resident, and Yonkers resident income tax surcharge on the schedule.

Line 52

City of Yonkers nonresident earnings tax

Complete line 52 only if you are subject to the Yonkers nonresident earnings tax.

If you were not a Yonkers resident but earned wages or conducted a trade or business there (either as an individual or a member of a partnership), you are subject to the Yonkers nonresident earnings tax. Fill in Form Y-203, City of Yonkers Nonresident Earnings Tax Return, and enter the tax on line 52. Attach Form Y-203 to the back of your Form IT-201. For more information, see the instructions for Form Y-203.

Line 53

Part-year city of Yonkers resident income tax surcharge

Enter your part-year Yonkers resident income tax surcharge. If you were a Yonkers resident for only part of 1999, fill in Form IT-360.1 and attach it to your return. If you were subject to the Yonkers nonresident earnings tax for the remainder of the year, see the instructions for Form Y-203. For more information, see IT-360.1-I, Instructions for Form IT-360.1.

Voluntary gifts/contributions

Line 55

You may elect to make a voluntary gift or contribution to any of the four funds listed below. Enter your gift/contribution in the amount boxes to the right of the fund you wish to contribute to. Enter on line 55 the total amount of gifts/contributions made to one or more of the funds. For more information and a brief description of each fund, also see pages 13 and 14.

Your contributions/gifts will reduce your refund or increase your tax payment. You cannot change the amount(s) you give after you file your return.

Return a Gift to Wildlife

If you want to return a gift to wildlife, enter the amount of your gift in the designated boxes at the left of line 55. The amount you give must be in whole dollars: \$5, \$10, \$20, or any other amount. Include this amount in the total gifts/contributions on line 55.

Missing and Exploited Children Clearinghouse (MECC) Fund (Missing/Exploited Children Fund)

If you want to contribute to the Missing and Exploited Children Clearinghouse (MECC) Fund, enter any whole dollar amount in the designated boxes at the left of line 55. Include this amount in the total gifts/contributions on line 55.

Breast Cancer Research and Education Fund

(Breast Cancer Research Fund)

If you want to contribute to the Breast Cancer Research and Education Fund, enter any whole dollar amount in the designated boxes at the left of line 55. Include this amount in the total gifts/contributions on line 55.

United States Olympic Committee/ Lake Placid Olympic Training Center (Olympic Fund)

If you want to contribute to the U.S. Olympic Committee/Lake Placid Olympic Training Center Fund, enter \$2 in the designated box at the left of line 55. (If you are filing jointly, filing status ②, and your spouse also wants to contribute, enter \$4.) Include this amount in the total gifts/contributions on line 55.

Payments and refundable credits

Line 57

New York State child and dependent care credit

Enter the amount of New York State child and dependent care credit from Form IT-216, line 14. Attach Form IT-216 to your return. You can claim this credit if you were allowed a credit on your federal income tax return.

You may be eligible to claim a New York State child and dependent care credit even if you did not claim the credit on your federal return or did not have to file a federal return. For married taxpayers, if you did not have to file a federal return, you must file a joint New York State return to be eligible to claim the credit. For more information, see the instructions for Form IT-216 on page 53.

Line 58

New York State earned income credit

Enter the amount of New York State earned income credit. You can claim this credit if you were allowed an earned income credit on your federal income tax return.

To claim this credit, fill in Form IT-215, *Claim for Earned Income Credit*, and transfer the amount from Form IT-215 to Form IT-201, line 58. Attach Form IT-215 to your return. For more information, see *Instructions for Form IT-215* on page 51 of these instructions.

If you are having the IRS compute your federal earned income credit, complete lines 1 through 10, of Form IT-215, and write *EIC* in the white area (not in the boxes) to the left of line 58 of Form IT-201. Be sure to fill in the rest of the payment section of your Form IT-201 (lines 59 through 65). Do **not** complete lines 66 through 70. The Tax Department will figure your New York State earned income credit for you.

If you are due a refund, we will send you the refund along with a statement that shows how the refund was computed. If you owe tax, you will receive a bill that must be paid within 21 days, or by April 17, 2000 (April 18, 2000, if you file your federal return at the IRS Service Center in Andover, Massachusetts), whichever is later.

Line 59

Real property tax credit

If you qualify, enter on this line your real property tax credit.

To claim this credit, fill in Form IT-214, Claim for Real Property Tax Credit for Homeowners and Renters, and transfer the amount from Form IT-214, line 17, to Form IT-201, line 59. Attach Form IT-214 to your return. For more information, see Instructions for Form IT-214 on page 48 of these instructions.

Line 60

City of New York school tax credit

Please note: If you qualify for the city of New York school tax credit, answer question 1 and, if applicable, question 2 at *Item (E)* on the front of your Form IT-201.

Enter on line 60 your city of New York school tax credit. You qualify to claim this credit if you or your spouse, if filing a joint return, were city of New York residents or part-year residents, and you marked an X in the No box for Item (C) on the front of your Form IT-201.

If you are claiming filing status ①, ③, ④, or ⑤, figure your credit using *Table 1* if you were a full-year city resident, or *Table 2* if you were a part-year city resident. If you were at least age 65 by January 1, 2000, use the category for *65 or over* in either *Table 1* or *Table 2* on page 30 to determine your city of New York school tax credit to enter on Form IT-201, line 60.

If you are claiming filing status ②, figure your credit using *Table 1* if both spouses were full-year city residents. Generally, if either you or your spouse were at least age 65 by January 1, 2000, use the category for *65 or over* in *Table 1*. If both spouses were not full-year city residents, see the special rule below.

Married taxpayers (filing status ② and ③) – If your spouse died in 1999 and was 65 or older at the date of death, your spouse is deemed to be 65 for the purposes of figuring the city of New York school tax credit.

If you are figuring your city of New York tax separately, you must determine your city of New York school tax credit from the applicable table below using filing status ③. In addition, each spouse must use **his or her own** age in determining whether each is eligible for the higher credit for ages 65 or over.

Special rule for filing status ② - If both spouses were part-year residents, find your part year city of New York school tax credit using filing status ② and *Table 2*. If both spouses do not have the same resident period, figure the credit using the spouse with the longer city resident period. If only one spouse is 65, you are both deemed to be 65.

Example 1: You were a 5-month city of New York resident and your spouse was an 8-month city of New York resident, and you marked filing status ②, married filing joint return. You are entitled to a credit of \$83.33 (using the 8-month period and 65 or over from Table 2).

If one spouse is a city resident and the other is a city nonresident for the entire year, and you are figuring your city of New York tax as married filing separately, then determine the city of New York school tax credit for the city resident spouse using *Table 1* and filing status ③. The nonresident spouse is not entitled to a credit.

If one spouse is a resident and the other is a nonresident but you **elect** to figure your city of New York tax as if both were residents for the entire year, determine your credit using *Table 1* and filing status ②.

If one spouse is a resident and the other is a part-year resident, and you are figuring your city of New York tax as married filing separately, then determine your credit using the *City of New York school tax credit worksheet* and *Table 1*, filing status ③, for the resident spouse; use the worksheet and *Table 2*, filing status ③, for the part-year resident spouse.

If one spouse was a city of New York part-year resident and the other spouse was a city nonresident for the entire year, determine your credit using *Table 2* and filing status ③. The nonresident spouse is not entitled to the credit.

Payments and refundable credits (continued)

Line 60 (continued) -

Table 1 - Full-year city of New York residents:

city of New York school tax credit table				
Filing Status:	Age as of 1/1/2000:	Your credit is:		
- Single, filing status ①				
- Married filing separate return, filing status ③; or	Under 65	\$ 39		
- Head of household, filing status 4				
- Married filing joint return, filing status ②;				
 Qualifying widow(er) with dependent child, 	Under 65	\$ 35		
filing status ®				
 Single, filing status ① Married filing separate return, filing status ③; or Head of household, filing status ④. 	65 or over	\$ 62.50		
 Married filing joint return, filing status ②*; Qualifying widow(er) with dependent child, filing status ⑤. 	65 or over	\$ 125		
* 14 1 4111	 			

^{*} If using filing status ② to compute your credit, only one spouse needs to be 65 or over in order to be eligible to claim the \$125 credit.

Table 2 - Part-year city of New York residents:

		ork school ta	x credit proratio	n chart		
Resident	Under 65 (as	Under 65 (as of 1/1/2000) 65 or over (as of 1/1/2000)				
period (# of months)	Filing status ①, ③ and ④ only	Filing status ②, and ⑤ only	Filing status ①, ③ and ④ only	Filing status ②, * and ⑤ only		
1 2 3 4 5 6 7 8 9	\$ 3.25 6.50 9.75 13.00 16.25 19.50 22.75 26.00 29.25 32.50	\$ 2.92 5.83 8.75 11.67 14.58 17.50 20.42 23.33 26.25 29.17	\$ 5.21 10.42 15.63 20.83 26.04 31.25 36.46 41.67 46.88 52.08	\$ 10.42 20.83 31.25 41.67 52.08 62.50 72.92 83.33 93.75 104.17		
11 12	35.75 39.00	32.08 35.00	57.29 62.50	114.58 125.00		

^{*} If using filing status ② to compute your credit, only one spouse needs to be 65 or over in order to be eligible to claim the \$125 credit.

City of New York school tax credit worksheet — filing status ② only_

Example 2 — Full-year resident and a part-year resident spouse:

You and your spouse are filing a joint New York State income tax return (filing status ②) on Form IT-201. You were a resident of New York City for the entire 1999 tax year. However, your spouse was a New York City resident for only 3 months during the year. On January 1, 2000, you each were under 65 years of age.

If one spouse is a full-year city resident and one spouse is a part-year city resident, you must figure your credit separately. To figure your combined school tax credit, you will have to get your amount from the full-year resident table above using filing status ③, and your spouse's from the proration chart using filing status ③. You are allowed a credit of \$39, and your spouse is allowed a credit of \$9.75. Therefore your total combined city of New York school tax credit to be entered on line 60 for tax year 1999 is \$48.75.

Line 61

Other refundable credits

Enter the total amount of other refundable credits from Form IT-201-ATT, Part IV, Section D, line 67. These are: farmers' school tax credit, investment credit for new businesses, financial services industry investment credit for new businesses, EDZ investment tax credit for new businesses, EDZ employment incentive credit for new businesses, financial services industry EDZ investment tax credit for new businesses, financial services industry EDZ employment incentive credit for new businesses, New York State claim of right credit, city of New York claim of right credit, and city of Yonkers claim of right credit. For more information, see Instructions for Form IT-201-ATT, Part IV Section D, Refundable New York State, city of New York, and Yonkers credits, on page 41.

Line 62

Total New York State tax withheld

Enter your total **New York State** tax withheld as shown on your wage and tax statement(s), New York State Form IT-2102 or federal Form W-2.

If you marked filing status ②, enter the total New York State tax withheld for you and your spouse.

Staple your wage and tax statement(s), New York State Form IT-2102 (Copy 1) or federal Form W-2 (Copy 2), to the back of your return as shown in Step 7 on page 35 of these instructions. The amount on line 62 should be the same as the total **New York State** tax withheld on your statement(s).

If New York State tax was withheld from annuities, pensions, retirement pay or IRA payments, staple Copy 1 of New York State Form IT-2102-P or Copy 2 of federal Form 1099-R to your return.

If New York State tax was withheld from New York State lottery distributions, staple Copy 1 of New York State Form IT-2102-G or Copy 2 of federal Form W-2G to your return.

If you did not have New York City tax withheld skip line 63.

Line 63

Total city of New York tax withheld

Enter your total **New York City** tax withheld as shown on your wage and tax statement(s).

If you marked filing status ②, enter the total New York City tax withheld for you and your spouse.

Staple your wage and tax statement(s), New York State Form IT-2102 (Copy 1) or federal Form W-2 (Copy 2), to the back of your return as shown in Step 7 on page 35 of these instructions. The amount on line 63 should be the same as the total **city of New York** tax withheld on your statement(s).

If New York City tax was withheld from annuities, pensions, retirement pay or IRA payments, staple Copy 1 of New York State Form IT-2102-P or Copy 2 of federal Form 1099-R to your return.

If New York City tax was withheld from New York State lottery distributions, staple Copy 1 of New York State Form IT-2102-G or Copy 2 of federal Form W-2G to your return.

Payments and refundable credits (continued)

If you did not have Yonkers tax withheld skip line 64.

Line 64

Total city of Yonkers tax withheld

Enter your total **Yonkers** tax withheld as shown on your wage and tax statement(s).

If you marked filing status ②, enter the total Yonkers tax withheld for you and your spouse.

Staple your wage and tax statement(s), New York State Form IT-2102 (Copy 1) or federal Form W-2 (Copy 2), to the back of your return as shown in Step 7 on page 35 of these instructions. The amount on line 64 should be the same as the total **city of Yonkers** tax withheld on your statement(s).

If Yonkers tax was withheld from annuities, pensions, retirement pay or IRA payments, staple Copy 1 of New York State Form IT-2102-P or Copy 2 of federal Form 1099-R to your return.

If Yonkers tax was withheld from New York State lottery distributions, staple Copy 1 of New York State Form IT-2102-G or Copy 2 of federal Form W-2G to your return.

Line 65

Total of estimated tax payments, and amount paid with Form IT-370

Enter on this line the total of your estimated tax payments for New York State, New York City and Yonkers. Also enter the amount you paid with Form IT-370, Application for Automatic Extension of Time to File for Individuals.

☐ Estimated tax paid

Include on line 65 the total of your 1999 estimated tax payments (include your last installment, even if paid in 2000) and any overpayment that you asked us to apply from your 1998 return to your 1999 estimated tax. If this amount was adjusted by the Tax Department after you filed your 1998 return, please enter the adjusted amount.

If you marked filing status ② but made separate 1999 estimated tax payments (Form IT-2105), enter your combined total estimated tax paid. If you have separate estimated tax accounts, you will receive separate account statements. If the amount does not agree with the account statement(s) included in your estimated tax packet(s), complete Form IT-2105.1 for each account in error and fax or mail the Form(s) IT-2105.1 immediately. Fax: (518) 457-2249 or mail: NYS Tax Department, Estimated Tax Unit, Building 8, Room 539, W A Harriman Campus, Albany NY 12227. Do not use a preaddressed peel-off label for this form.

If you are a beneficiary of an estate or trust and are claiming your portion of any payment of estimated taxes allocated to you by the estate or trust, include your amount on line 65 and attach a copy of the notification issued by the estate or trust to the front of your return. This notification must include the name and identifying number of the estate or trust and the amount allocated to you.

Do not include any amounts you paid for the **New York City** unincorporated business tax. File the New York City unincorporated business tax return directly with the New York City Department of Finance.

☐ Amount paid with Form IT-370

If you filed Form IT-370 to get an extension of time to file Form IT-201, include on line 65 the amount you paid with Form IT-370. If you marked filing status ② but filed **separate** Forms IT-370, enter the total amount you and your spouse paid with your separate Forms IT-370.

For up-to-the-minute information on New York State tax matters, including matters that may affect your New York State personal income tax return, visit our website at www.tax.state.nv.us.

Refund or amount you owe

Line 67

Overpayment

If line 66 is more than line 56, subtract line 56 from line 66. This is your overpayment.

If you have to pay an estimated tax penalty (see line 71 instructions on page 33), subtract the penalty amount from the overpayment and enter the net result on line 67.

Your net overpayment can be:

- 1) refunded to you (enter refund amount on line 68); or
- deposited directly into your bank account (enter refund amount on line 68 and fill in lines 68a, b, and c; see instructions for line 68 below); or
- applied to your 2000 estimated tax (enter on line 69); or
- 4) apportioned between 1) and 3), or 2) and 3).

You cannot request an overpayment credited toward your 2000 estimated tax to be refunded after April 17, 2000 (April 18, 2000, if you file your federal return at the IRS Service Center in Andover, Massachusetts).

Enter the amount of your estimated tax penalty on line 71. If it is greater than your overpayment (line 67), enter the difference on line 70.

Line 68 Refund

Your refund

Enter the amount of your overpayment from line 67 that you want refunded to you. You must file a return to get a refund. The Tax Department will not refund an amount of one dollar or less unless you attach to your return a signed statement asking for it.

If you want us to deposit your refund directly into your bank account, see *Direct deposit* below.

Collection of debts from your refund — We will keep all or part of your refund if you owe past-due support or a past-due legally enforceable debt to the Internal Revenue Service or a New York State agency. This includes any state department, board, bureau, division, commission, committee, public authority, public benefit corporation, council, office, or other entity performing a governmental or proprietary function for the state or a social services district. Any amount over your debt will be refunded.

Disclaiming of spouse's debt — If you checked filing status ② and you do not want to apply your part of the refund to your spouse's debt because you are not liable for it, complete Form IT-280, Nonobligated Spouse Allocation and attach it (not a photocopy) to your original return. We need the information on it to process your refund as quickly as possible. Once you have filed your return, you cannot file an amended return to disclaim your spouse's defaulted student loan or past-due support liability or past-due legally enforceable debt owed to a state agency. (However, you will be notified if your refund is applied against your spouse's defaulted student loan or

past-due support or past-due legally enforceable debt owed to a state agency and you did not attach Form IT-280 to your return. You will then have ten days from the date of notification to file Form IT-280. However, this will result in a delay in your refund and extra work for you.) For more information, see Form IT-280.

If you have any questions about whether you

owe a past-due legally enforceable debt to the Internal Revenue Service or a state agency, contact the IRS or that particular state agency.

For New York State, New York City or Yonkers tax liabilities **only**, call 1 800 835-3554 (outside the U.S. and outside Canada call (518) 485-6800) or write to: NYS TAX DEPARTMENT, TAX COMPLIANCE DIVISION, W A HARRIMAN CAMPUS, ALBANY NY 12227.

Direct deposit —

Complete lines 68a through 68c if you want us to deposit your refund directly into your bank account.

On line 68a, enter the routing number shown on the checks issued by your bank (see sample check below). The routing number **must** be nine digits. If the first two digits are not 01 through 12, or 21 through 32, the direct deposit will be rejected and a check sent instead. On the sample check below, the routing number is 090090099.

Your check may state that it is payable through a bank different from the one where you have your checking account. If so, do not use the routing number on that check. Instead, contact your bank for the correct routing number to enter on this line.

On line 68b, check the box for the type of account, checking or savings.

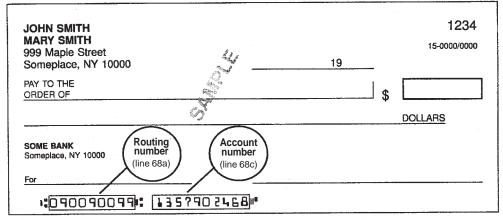
On line 68c, enter your account number shown on your checks (see sample check below). The account number can be up to 17 characters (both numbers and letters). Include

hyphens but omit spaces and special symbols. Enter the number from left to right and leave any unused boxes blank. On the sample check below, the account number is 1357902468.

The Tax Department will not notify you that your refund has been deposited. However, if the amount we deposit is different from the amount of refund you claimed on your return, we will send you a written explanation of the adjustment within two weeks from the date your refund is deposited.

We will make every effort to comply with your request for direct deposit. However, we cannot be responsible when a bank refuses a direct deposit. Some financial institutions, for example, do not allow a joint refund to be deposited into an individual account. If your bank refuses the direct deposit or the deposit cannot be made for any other reason, we will send a check to the mailing address shown on your return.

If you encounter any problem with the direct deposit of your refund to your account, call toll free 1 800 321-3213. The processing time for an income tax return is approximately six to eight weeks.



Note: The routing and account numbers may appear in different places on your check.

Refund or amount you owe (continued)

Line 69

New York State, city of New York and city of Yonkers estimated tax only for 2000

Enter the amount of overpayment from line 67 that you want applied to your New York State, New York City and Yonkers estimated tax for 2000. Do not include any amount that you claimed as a refund on line 68.

This election to apply all or part of the amount overpaid to your 2000 estimated tax generally **cannot** be changed after April 17, 2000 (April 18, 2000, if you file your federal return at the IRS Service Center in Andover, Massachusetts).

Line 70 Owe

Amount you owe

If line 66 is less than line 56, subtract line 66 from line 56. This is the amount you owe.

If you owe more than one dollar, include full payment with your return. (You do not have to pay one dollar or less.) Make your check or money order payable to *New York State Income Tax* and write your social security number and *1999 Income Tax* on it. **Do not send cash**

If you also have to pay an estimated tax penalty (see line 71 instructions below), that amount must be included on line 70 with any tax you owe. Send one check or money order for the total amount (estimated tax penalty plus tax due).

Staple your payment to the front of your return.

If you include penalties or interest with your check or money order, identify and enter those amounts in the right margin on the back page of Form IT-201.

Installment payments — If you cannot pay the full amount you owe as shown on line 70 of your 1999 income tax return, you can ask to make monthly installment payments. However, you will be charged interest and may be charged a late payment penalty on any tax not paid by April 17, 2000 (April 18, 2000, if you file your federal return at the IRS Service Center in Andover, Massachusetts), even if your request to pay in installments is granted.

To limit the interest and penalty charges, file your return on time and pay as much of the tax as possible with your return.

Before you request an installment payment agreement, you should consider other alternatives such as a commercial or private loan.

To be considered for an installment agreement, you must complete New York State Form DTF-383, Income Tax Installment Payment Agreement Request. To get Form DTF-383, use the Income Tax Forms Order Blank (Form IT-86) that came with your income tax packet. If you do not have an order blank, see Need help? on the back cover.

You must attach your completed DTF-383 to the front of the 1999 income tax return you file. Your request for an income tax installment payment agreement will be considered based upon the information you provide. We will notify you if your request is approved or denied.

Line 71

Estimated tax penalty

Generally, you are not subject to a penalty if your 1999 prepayments equal at least 100% of your 1998 tax (110% of that amount if you are not a farmer or fisherman and the New York adjusted gross income shown on that return is more than \$150,000 or, if married filing separately, more than \$75,000) based upon a return covering 12 months. However, if line 70 is at least \$300 and, in addition, represents more than 10% of the tax shown on your 1999 return or you underpaid your estimated tax liability for any payment period, you may owe a penalty. For more information, get Form IT-2105.9, *Underpayment of Estimated Tax by Individuals and Fiduciaries*, to see if you owe a penalty and how to figure the amount.

If you owe an estimated tax penalty, enter the penalty amount on line 71. Also add the penalty amount to any tax due and enter the total on line 70. If you are due a refund, subtract the estimated tax penalty amount from the overpayment and enter the net result on line 67. Be sure to attach Form IT-2105.9 to your return.

Do not include any other penalty or interest amounts on line 71. If you include penalties or interest with your check or money order, identify and enter these amounts in the right margin on the back page of Form IT-201.

New line 72 applies only to taxpayers who use a paid preparer to complete their Form IT-201. If you are using a paid preparer, complete line 72. If you are not using a paid preparer, skip line 72 and continue with *Step 4* on page 34.

Line 72

New for 1999

Authorization for paid preparer

If you want to authorize the Tax Department to discuss this return with the paid preparer listed at the bottom of your Form IT-201, mark an "X" in the Yes box. If you do **not** want to authorize the Tax Department to discuss your return with that paid preparer, mark an "X" in the No box.

By marking an "X" in the Yes box (and only the Yes box), you authorize the paid preparer or other employees of a designated tax return preparer firm to receive confidential information from the Tax Department relevant to this return. This does not provide a paid preparer with authority to make any binding commitments on your behalf with the Tax Department.


If you want to designate an individual to represent you or otherwise act on your behalf, such as by executing waivers, consents, or closing agreements, you must file Form DTF-14, Power of Attorney, making that designation with the Tax Department.

Copies of statutory tax notices or documents (such as *Notice of Deficiency*) will not be sent to paid preparers. If you want copies of statutory tax documents sent to a representative, you must file Form DTF-14.

Now continue with *Step 4* on page 34.

Refund mailer

If you prefer not to have your refund deposited directly into your bank account, it will be mailed to you as in the past. However, it will arrive in a mailer, as illustrated below. The mailer was designed to provide increased security and to help facilitate refund processing



Don't delay your refund

We want to send your refund to you as soon as possible. You can help us by filing an error-free return. Be sure that you have checked your correct filing status and that you have signed your return and attached your wage and tax statements so that we do not have to send your return back to you. Please check the figures on your return and carefully follow steps 5, 6, 7, 8, and 9 on pages 34 and 35 of these instructions.

Step 4

Check the figures on your return and any attachments.

Step 5

Complete the top of the front page of your return.

Peel-off label —

Remove the peel-off label from under the flap on the inside front cover of your packet (or from your postcard if you received one instead of a packet) and place it in the name and address box at the top of your return. Check the label to make sure the information on it is complete and correct. The label is designed to include 2 bar codes which represent the numeric information on the label. It will allow us to take advantage of the latest technology available to process your return.

School distric	ct code	County	
Social securi	ty number(s)	•	
Your name			
Spouse's nar	me		
Number and	street		
City	State		ZIP code

On the label is a series of numbers which shows your social security number(s) and a single letter that indicates the form you filed last year.

If your name or your spouse's name or your address is wrong, cross it out and make the corrections directly on the label. Space for each name on the label is limited to 36 characters. Do not correct the label if
it is correct except for some missing final characters.
If any other information is incorrect or

☐ If any other information is incorrect or	
missing - or if you do not have a peel-	off
label - enter the correct information in	the
white spaces and boxes.	

Please keep your name and address entries within the spaces provided. For example, your first name and middle initial should not go past the vertical line separating them from your last name, and your last name should start to the right of the vertical line. Similarly, your mailing address, ZIP code, etc., should be kept within the boxes provided.

Do not enter information in the white spaces and boxes to the right of the peel-off label if all the information on the peel-off label is correct. Be sure your social security numbers are in the same order as your names. (Your social security number(s) is printed directly above your name; your county of residence is in the middle.) If this information is not on your label, enter it in the white spaces and boxes at the top of the form.

School district name and code number —

If your public school district code number is missing or incorrect, enter the correct code number in the three boxes at the top of your return. Also enter in the white space above the code number the name of your public school district. This is the district where you were a resident on December 31, 1999. School districts and code numbers are on pages 73 through 76 of these instructions. If you do not know the name of your school district, contact your nearest public school.

You must enter your school district name and code number even if you were absent from the school district temporarily, if the school your children attended was not in your school district, or if you had no children attending school. School aid may be affected if the school district or code number is not correct.

Permanent home address —

Enter your permanent home address within New York State on December 31, 1999, if it is **not** the same as the address on your peel-off label.

We ask for your permanent home address to verify your school district name and code number, which are used in figuring state aid to local school districts.

Your permanent home address is the address of the dwelling place in New York State where you actually live, whether you or your spouse own or rent it. A summer or vacation home is not your permanent home.

Your permanent home address is not always the same as the mailing address that is entered on your income tax return. For example, you may use a post office box number for your mailing address; this is not your permanent home address.

- If you use a paid preparer and you use the preparer's address as your mailing address, enter the address of your permanent home in the space provided.
- If you are a permanent resident of a nursing home, enter the nursing home address as your permanent home address.
- If you are in the armed forces and your permanent home was in New York State when you entered the military, enter your New York permanent home address regardless of where you are stationed.
- If you are married and maintain separate New York State residences and are filing separate New York State returns, enter as your permanent home address the address of your own residence.
- If you moved after December 31, 1999, enter your permanent home address as of December 31, 1999, **not** your current home address.

Death of taxpayer —

If a taxpayer is deceased, enter the decedent's **first name** and also enter the **date of death** in the boxes provided.

If you do not have a peel-off label —

Enter all of the following information in the white spaces and boxes at the top of the front page of your return.

name (first name first, middle initial, and last name last) and address (both names
if filing a joint return);

permanent home address	(if different
from mailing address);	

the	decedent's	first	name	and	date	of
dea	ıth:					

Ш	social	security	number	(s));
---	--------	----------	--------	-----	----

L	New York Sta	te county	of residence	or
	December 31,			

□ school district name and code number.

Make sure you receive your refund -

Every year about 40,000 refund checks are returned to the Tax Department, largely because of mailing address problems. Many of these checks eventually reach their owners after this delay, but many others never do, despite our best efforts.

You can receive your refund check without delay. Please remember these important points:

- We mail the refund to the address shown on the return.
- Don't assume that we already have your correct address. Check it.
- Use the label supplied with the return whenever possible. Make any corrections directly on the label; see *Peel-off label* above for details.
- Make sure the address is complete include c/o if necessary, and P.O. Box and apartment numbers, if any.
- If you're moving, notify the U.S. Postal Service of the new address.
- If you use a computer, make sure your software is printing your address properly.
- · Make sure everything is legible.
- If someone else is preparing your return, make sure they have your correct address.

Step 6

Sign and date your return at the bottom on the back page.

You must sign and date your original return. If you are married and filing a joint return, you must both sign it. Your return cannot be processed if you do not sign it.

Enter your daytime telephone number including the area code. This voluntary entry will enable the Tax Department to correct minor errors or omissions by calling you rather than writing or sending back your return. You are not required to give your telephone number.

If the return is for someone who died and there is no surviving spouse to sign it, the name and address of the person signing it must be printed or typed below the signature.

You should keep a copy of your original return and attachments in a safe place in case you need to refer to them at a later date. If someone prepares your return for you, be sure to get a copy for your records.

A paid preparer must also sign your return.

If you pay someone to prepare your return, the paid preparer must also sign it and fill in the other blanks in the paid preparer's area of your return. A person who prepares your return and does not charge you should not fill in the paid preparer's area.

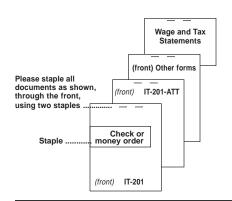
Note to paid preparers – When signing a taxpayer's New York State income tax return, you must enter the same identification number that you used on the taxpayer's federal return, either your social security number or your federal preparer tax identification number (PTIN). If you did not prepare a federal income tax return for the taxpayer, you must use your PTIN if you have one; otherwise, use your social security number.

Step 7

Return assembly

Illustrated below is the correct way to assemble your return and the various attachments for the most efficient handling. You can help ensure that your return (and your refund, if you are entitled to one) is processed as quickly as possible by taking a few moments to assemble your forms as shown.

- Staple payments, if any, to the front of your return.
- If you are filing Form IT-280, Nonobligated Spouse Allocation, please staple it, along with any correspondence and payments, to the front of your return, with the payments on top.
- Staple any other forms behind your Form IT-201, face up, with your wage and tax statements last, stapled to the center at the top of Form IT-201.



Step 8

Checklist

Before you mail your return, a quick check will help you avoid common errors that may delay your return. **Did you:**

- attach your peel-off label? If you do not have a label, did you enter your name(s), address and social security number(s), county of residence, school district name and school district code number in the white spaces and boxes at the top of your return?
- enter your permanent home address (if different from your mailing address)?
- ☐ mark an "X" in your filing status box?
- mark an "X" in the *Yes* or *No* box at items B and C of Form IT-201?
- mark an "X" in the box at item (D) on the front of Form IT-201 if you do not need a tax packet mailed to you for next year?
- mark an "X" in the Yes or No box(es) at item (E) if you entered an amount on line 60?
- mark an "X" in the Standard or Itemized deduction box on line 32 of Form IT-201?
- attach Form IT-201-ATT if you elected to claim the New York itemized deduction on line 32 of Form IT-201, or if you are claiming other New York State, New York City or Yonkers credits, or if you are subject to other New York State or New York City taxes?
- enter your dependent exemption amount on line 34 of Form IT-201?
- use the correct tax table(s) and column(s)?
- claim any credit(s) that you may qualify for and attach a copy of the credit form?
- mark an "X" in the Yes or No box on line 72 of Form IT-201 if you used a paid preparer to complete your return?
- sign your return (both husband and wife must sign a joint return)?
- staple your wage and tax statement(s), Form IT-2102 (Copy 1) or federal Form W-2 (Copy 2), to the top of the back of your return?
- make your check or money order payable to New York State Income Tax for the full amount you owe?
- write your social security number and 1999 Income Tax on your check or money order?

Step 9

Use the preaddressed mailing envelope

To speed your refund, use the preaddressed envelope that came with your tax packet. If you are claiming a refund, mark an "X" in the box on the front of the envelope. If you do not have a preaddressed envelope, address your envelope —

For refund returns:

STATE PROCESSING CENTER — REFUND '99 PO BOX 61000 ALBANY NY 12261-0001

For all other returns:

STATE PROCESSING CENTER PO BOX 61000 ALBANY NY 12261-0001

Private delivery services

If you choose, you may use a private delivery service, instead of the U.S. Postal Service, to file your return. However, if, at a later date, you need to establish the date you filed your return, you cannot use the date recorded by a private delivery service **unless** you used a delivery service that has been designated by the U.S. Secretary of the Treasury or the Commissioner of Taxation and Finance. If you have used a designated private delivery service and need to establish the date of delivery, contact that private delivery service for instructions on how to obtain written proof of the date of delivery. If you use **any** private delivery service, whether it is a designated service or not, address your return to: **State Processing Center**, **431C Broadway**, **Albany NY 12204-4836**.

The current designated private delivery services are:

- Airborne Express (Airborne):
 Overnight Air Express Service
 Next Afternoon Service
 Second Day Service
- 2. DHL Worldwide Express (DHL): DHL Same Day Service DHL USA Overnight
- 3. Federal Express (FedEx): FedEx Priority Overnight FedEx Standard Overnight FedEx 2 Day
- United Parcel Service (UPS): UPS Next Day Air UPS Next Day Air Saver UPS 2nd Day Air UPS 2nd Day Air A.M.

Instructions for Form IT-201-ATT, Itemized Deduction, and Other Taxes and Tax Credits

Purpose of Form IT-201-ATT — If you elect to claim the New York itemized deduction, or if you are subject to other New York State or New York City taxes, or if you are claiming other New York State, New York City, or Yonkers credits, fill in Form IT-201-ATT and attach it to your return. If you need more forms or schedules, see *Need help?* on the back cover

Be sure to carefully enter your money amounts in the boxes on lines 1 through 67. See *Filling in your tax return* on page 15 for more information.

Part I — New York State itemized deduction

If you itemized your deductions on federal Form 1040, fill in lines 1 through 14. Compare the line 14 amount to your allowable standard deduction amount from the *Standard deduction table* on page 25 of these instructions and enter the larger amount on line 32 of your Form IT-201.

If you completed the *Worksheet for figuring* which deduction is larger on page 8 of these instructions and you take the New York standard deduction, skip lines 1 through 14 of Form IT-201-ATT.

Lines 1 through 8

Enter on each line the total of each group of itemized deductions (medical and dental, taxes you paid, job expenses, etc.) and total itemized deductions exactly as you reported them on your federal *Schedule A — Itemized Deductions* (Form 1040).

If your federal adjusted gross income is more than \$126,600 (more than \$63,300 if married filing separately), you may not have been able to deduct all your itemized deductions. For those taxpayers with income above this amount, the total of Form IT-201-ATT, lines 1 through 7, in most instances will not equal the amount on line 8. The difference represents itemized deductions disallowed for federal purposes.

Line 9

State, local, and foreign income taxes and other subtraction adjustments

If your Form IT-201, line 18 amount is:

- □ \$126,600 or less (\$63,300 or less if you are married filing separately), and you itemized your deductions on your federal return, enter the amount of state, local and foreign income taxes included on line 2 of Form IT-201-ATT and any other subtraction adjustments (from itemized deductions), A through F, listed below.
- more than \$126,600 (more than \$63,300 if you are married filing separately), and you itemized your deductions on your federal return, complete Worksheet 1 and Worksheet 2 on page 37.

Exception for city of New York nonresident earnings tax — If you included the New York City nonresident earnings tax on federal Schedule A, line 5, you do not have to include on line 9 the difference between the New York City nonresident earnings tax on wages figured at the old rate (0.25%) and the tax figured at the current rate (0.45%). To figure the amount of New York City nonresident earnings tax you have to include on line 9, multiply your New York City taxable wages (from Form NYC-203, line 3) by .0020 and subtract the result from your state, local and foreign income tax deduction included on federal Schedule A, line 5.

Example — Your federal Schedule A, line 5 amount includes your New York City nonresident earnings tax, as well as other state, local and foreign income taxes, for a total income tax deduction of \$1,000. Your taxable wages from Form NYC-203, line 3, are \$16,000. Multiply \$16,000 by .0020 which equals \$32, the amount you do not have to include on line 9. Then subtract \$32 from \$1,000 to find the difference of \$968, the amount to enter on line 9.

The above also applies to the New York City nonresident earnings tax on net earnings from self-employment. The amount you do not have to include on line 9 is the difference between the tax figured at the old rate (0.375%) and the tax figured at the current rate (0.65%). To figure the amount you have to include on line 9, multiply your New York City taxable net earnings from self-employment (Form NYC-203, line 7) by .00275 and subtract the result from your state, local and foreign income tax deduction included on federal Schedule A, line 5.

Other subtraction adjustments from itemized deductions

On a separate sheet marked Form IT-201-ATT, line 9 — other subtraction adjustments, identify by item letter (from the list of subtractions below) other subtraction adjustments that apply to you. Show the amount of each and attach this sheet to your return. Total all your subtractions and include that amount in the total for line 9.

- A Ordinary and necessary expenses paid or incurred in connection with income, or property held for the production of income, which is exempt from New York income tax but only to the extent deducted in figuring your federal taxable income.
- **B** Amortization of bond premium attributable to 1999 on any bond whose interest income is exempt from New York income tax, but only to the extent deducted in figuring your federal taxable income.

- C Interest expense on money borrowed to purchase or carry bonds or securities whose interest is exempt from New York income tax.
- D If you are a shareholder of a federal S corporation that could elect but did not elect to be a New York S corporation, any S corporation deductions included in your federal itemized deductions. If an S corporation short year is involved, you must allocate those deductions.
- E Five percent of your deduction for interest, subject to the limitation amount, related to corporate acquisitions to the extent the interest was deducted in figuring the New York itemized deduction (section 615(c)(7) of the Tax Law). For more information, see TSB-M-89-(10)I, Mergers and Acquisitions, dated February 20, 1990. Attach a separate schedule to your return showing your computation.
- F Premiums paid for long-term care insurance to the extent deducted in determining federal taxable income. See subtraction S-24 on page 24 and then complete **Worksheet 1** on page 37.

Partners — Include on line 9 the subtractions described above that apply to your share of partnership deduction items (if not included in your New York subtractions on the front page of Form IT-201). Determine your share of partnership items from Form IT-204, Partnership Return.

S corporation shareholders — If you are a shareholder of a federal S corporation for which the election to treat the corporation as a New York S corporation was in effect for the tax year, or if you were not eligible to make the election to treat your corporation as a New York S corporation because the corporation is not subject to Article 9-A, general business corporation franchise tax, or Article 32, banking corporation franchise tax, include on line 9 subtractions A, B, C, E, and F, described above that apply to your pro rata share of S corporation items of income, loss or deduction. If the election to be a New York S corporation terminated during the tax year, you must allocate those items. Obtain your share of S corporation items from the S corporation.

If you are a shareholder of a federal S corporation that could elect but did not elect to be a New York S corporation, include subtraction D only.



Worksheet 1 Long-term care adjustment

	Long-term care adjustment
1.	Amount of long-term care premiums included on federal Schedule A, line 1 1
2.	Amount from federal Schedule A, line 1 2
3.	Divide line 1 by line 2 and carry the result to four decimal places
4.	Amount from federal Schedule A, line 4 4.
5.	Multiply line 4 by line 3
	more than \$126,600 (more than \$63,300 if you are married filing separately), also enter the line 5 amount on Worksheet 2, line 10,



below.

Worksheet 2 Subtraction adjustment limitation

١.	itemized deduction worksheet, line 9, in the federal Form 1040	
	instructions for Schedule A, line 28	1
2.	Enter amount from federal itemized deduction worksheet, line 3	2
3.	Divide line 1 by line 2 and carry the result to four decimal places	3

Enter amount from federal

- 4. Amount of state, local and foreign income taxes from federal Schedule A, lines 5 and 8.

 (If you file Form NYC-203, see Exception for city of New York nonresident earnings tax, on page 36.) ... 4.
- 5. Amount of subtraction adjustments (from itemized deductions) A and B listed on page 36 that are included in total federal itemized deductions from federal Schedule A, line 28, before any federal disallowance. Also include that portion of the deductions under subtraction adjustment D that is included in lines 18, 26, and 27 of federal Schedule A (e.g.,

6.	Add line 4 and line 5	6.	
7.	Multiply line 6 by line 3	7.	
8.	Subtract line 7 from line 6	8.	
9.	Enter other subtraction		

contributions) 5. -

Subtract line / from line 6
Enter other subtraction
adjustments to itemized
deductions C through E listed
on page 36, excluding that
portion of D included in
line 5 above

Λ	Enter the amount from	
o.	Litter the amount nom	
	Worksheet 1, line 5, above	10
	WOIRSHEEL I, IIIIE J, above	10.

	, , , , , , , , , , , , , , , , , , , ,	
1.	Add lines 8, 9, and 10.	
	Enter the total on	
	Form IT-201-ATT, line 9	 . 11.

Line 10

Subtract line 9 from line 8 and enter the result.

If you made no entry on line 9, enter the amount from line 8 on line 10.

Line 11

Addition adjustments for itemized deductions

On a separate sheet marked *Form IT-201-ATT, Line 11 - Addition Adjustments to Itemized Deductions,* identify by item letter (from the list of additions below) addition adjustments that apply to you. Show the amount of each and attach this sheet to your return. Total all your additions and include that amount in the total for line 11.

- G Interest expense on money borrowed to purchase or carry bonds or securities whose interest is subject to New York income tax, but exempt from federal income tax, if this interest expense was not deducted on your federal return or shown as a New York subtraction on the front page of your state return.
- H Ordinary and necessary expenses paid or incurred during 1999 in connection with income, or property held for the production of income, which is subject to New York income tax but exempt from federal income tax, if these expenses were not deducted on your federal return or shown as a New York subtraction on the front page of your state return.
- I Amortization of bond premium attributable to 1999 on any bond whose interest income is subject to New York income tax, but exempt from federal income tax, if this amortization was not deducted on your federal return or shown as a New York subtraction on the front page of your state return.

Partners — Include on line 11 the additions described above that apply to your share of partnership deduction items (if not included in your New York additions on the front page of Form IT-201). Determine your share of partnership items from Form IT-204, Partnership Return.

S corporation shareholders — If you are a shareholder of a federal S corporation for which the election to treat the corporation as a New York S corporation was in effect for the tax year, or if you were not eligible to make the election to treat your corporation as a New York S corporation because the corporation is not subject to Article 9-A, general business corporation franchise tax, or Article 32, banking corporation franchise tax, include on line 11 additions G through I, described above, that apply to your pro rata share of S corporation items of income, loss or deduction. If the election to be a New York S corporation terminated during the tax year, you must allocate those items. Obtain your share of S corporation items from the S corporation.

Line 12

Add lines 10 and 11 and enter the total on line 12.

If you made no entry on line 11, enter the amount from line 10 on line 12.

Line 13

Itemized	deduction	ı adiustmei	nt

adjustment. If Form IT-201, line 31 is:
\square \$100,000 or less, leave line 13 blank.
more than \$100,000 but not more than \$475,000, fill in Worksheet 3 below.
more than \$475,000 but not more than \$525,000, fill in Worksheet 4 below.
more than \$525,000, enter 50% (.50) of line 12 on line 13.



Worksheet 3 -

1.	New York adjusted gross income from Form IT-201, line 31	1
2.	Filing status ① or ③ enter \$100,000 or filing status ④ enter \$150,000, or filing status ② or ⑤ enter \$200,000	2
3.	Subtract line 2 from line 1. (If line 2 is more than line 1, leave line 13 on Form IT-201-ATT blank. Do not continue with this worksheet.)	3
4.	Enter the lesser of line 3 or \$50,000	4
5.	Divide line 4 by \$50,000 and carry the result to four decimal places	5
6.	Enter 25% (.25) of Form IT-201-ATT, line 12	6
7.	Multiply line 5 by line 6	7
	Transfer this amount to Form IT-201-ATT. line 13	



Worksheet 4 -

1.	Enter the excess of New York adjusted gross income over \$475,000 (cannot exceed \$50,000)		
2.	Divide line 1 by \$50,000 and carry the result to four decimal places	2.	
3.	Enter 25% (.25) of Form IT-201-ATT, line 12	3.	
4.	Multiply line 2 by line 3	4.	
5.	Add lines 3 and 4	5.	
	Transfer this amount to Form IT-201-ATT, line 13.		

Line 14

Subtract line 13 from line 12.

Enter the result on line 14 **and** on line 32 of your Form IT-201.

If you elected to itemize deductions on your New York return, you must attach your completed Form IT-201-ATT to your Form IT-201.

Part II — Other New York State taxes

If you are subject to other New York State taxes as listed below, complete Part II.

Line 15

New York State tax on capital gain portion of lump-sum distributions

Enter the amount of New York State tax on the capital gain portion of your lump-sum distributions from Form IT-230. If you used federal Form 4972, Part II, to figure your federal tax on the capital gain portion of a lump-sum distribution, figure your New York State tax on Form IT-230, Separate Tax on Lump-Sum Distributions, Part II, and attach it to your return. For more information, see Form IT-230-I, Instructions for Form IT-230.

Line 16

Add-back of investment credit on early dispositions

Enter the amount of add-back of investment credit on early dispositions of investment credit property. If you dispose of property on which an investment credit has been taken, or if prior to January 1, 1987, a research and development credit was taken, or if the property ceases to be in qualified use before the end of its useful life or specified holding period ends, you must add back in the year of disposition the difference between the investment credit or research and development credit taken and the investment credit or research and development credit allowed. Fill in Form IT-212, *Investment Credit*, and attach it to your return.

Line 17

Add-back of financial services industry investment credit on early dispositions

Enter the amount of add-back of financial services industry investment credit on early dispositions of financial services industry investment credit property. If you dispose of property on which a financial services industry investment credit had previously been taken, or if the property ceases to be in qualified use before the end of its useful life or specified holding period ends, you must add back in the year of disposition, the difference between the financial services industry investment credit taken and the financial services credit allowed. Fill in Form IT-252, *Investment Tax Credit for the Financial Services Industry*, and attach it to your return.

Line 18

Add-back of financial services industry EDZ investment tax credit on early dispositions and add-back of financial services industry EDZ employment incentive credit on early dispositions

Enter the amount of add-back of financial services industry EDZ investment tax credit and financial services industry EDZ employment incentive credit on early dispositions of financial services industry EDZ employment incentive credit property. If you dispose of property on which a financial services industry EDZ investment tax credit or financial services industry EDZ employment incentive credit had previously been taken, or if the property ceases to be in qualified use

before the end of its useful life or specified holding period ends, you must add back in the year of disposition the difference between the financial services industry EDZ investment tax credit and financial services industry EDZ employment incentive credit taken and the credits allowed. Fill in Form DTF-605, Claim for EDZ Investment Tax Credit and EDZ Employment Incentive Credit for the Financial Services Industry, and attach it to your return.

Line 19

Add-back of EDZ capital tax credit and EDZ investment tax credit and EDZ employment incentive credit on early dispositions

Enter the amount of add-back of economic development zone capital tax credit on early dispositions of stock, a partnership interest or other ownership interest arising from the making of a qualified investment. If you sell, transfer or otherwise dispose of corporate stock, a partnership interest or other ownership interest that was the basis for the allowance of the EDZ capital tax credit or where a contribution or investment is in any manner recovered by you, you must add back in the year of disposition the difference between the EDZ capital tax credit taken and the EDZ capital tax credit allowed. Fill in Form DTF-602 and attach it to your return.

Enter the amount of add-back of EDZ investment tax credit on early dispositions of qualified property located within the economic development zone. If you dispose of property on which an EDZ investment tax credit has been taken or if the property ceases to be in qualified use before the end of its useful life or specified holding period ends, you must add back in the year of disposition the difference between EDZ investment tax credit taken and the EDZ investment tax credit allowed. Fill in Form DTF-603 and attach it to your return.

Enter the amount of add-back of EDZ employment incentive credit on early dispositions of EDZ employment incentive credit property. If you dispose of property in which an EDZ employment incentive credit has been taken or if the property ceases to be in qualified use before the end of its useful life or specified holding period ends, you must add back in the year of disposition the difference between EDZ employment incentive credit taken and the EDZ employment incentive credit allowed. Fill in Form DTF-603 and attach it to your return.

Line 20

Add-back of resident credit for taxes paid to a province of Canada

Enter the amount of add-back of resident credit for taxes paid to a province of Canada and Form IT-112-R. If any part of the provincial tax that entitled you to a resident credit in a previous year is claimed as a foreign tax credit on your federal return in a succeeding year, you must add back the amount that exceeded your provincial resident tax credit in that succeeding tax year. Attach Form IT-112-R to your return.

Line 21

Add-back of farmers' school tax credit on converted property

Enter the amount of add-back of farmers' school tax credit on converted property. If your qualified agricultural property, on which a farmers' school tax credit has been taken, is converted to nonqualified use, you may be

required to add back in the year of conversion the farmers' school tax credit taken on the converted property in the prior year. Fill in Form IT-217 and attach it to your return. For more information, see Form IT-217-I, Instructions for Form IT-217.

Line 22

Add-back of alternative fuels credit on early dispositions

Enter the amount of add-back of alternative fuels credit on early dispositions of electric vehicles, clean-fuel vehicle property, and clean-fuel vehicle refueling property. If you dispose of property for which an alternative fuels credit has been taken, you may have to add back in the year of disposition the difference between the alternative fuels credit taken and the alternative fuels credit allowed. Fill in Form IT-253, *Alternative Fuels Credit*, and attach it to your return.

Line 28

New York State separate tax on lump-sum distributions

Enter your New York State separate tax on lump-sum distributions. If you used federal Form 4972 to figure your federal tax on lump-sum distributions, figure your New York State separate tax on Form IT-230 and attach it to your return. For more information, see Form IT-230-I, *Instructions for Form IT-230*.

Line 29

Resident credit against separate tax on lump-sum distributions

Enter the amount of resident credit you are claiming against the separate tax on lump-sum distributions. If you received a distribution that is considered a lump-sum distribution for federal income tax purposes, you may qualify for a credit against the state separate tax on lump-sum distributions reported on line 28. This distribution must be from sources outside New York State and must be subject to income tax or to a separate tax by another state, by a local government of another state, by the District of Columbia, or by a province of Canada.

To claim this credit, fill in Form IT-112.1, Resident Credit Against Separate Tax on Lump-Sum Distributions. Attach Form IT-112.1 and a copy of the tax return filed with the other state or province of Canada to your New York State return.

Line 31

New York State minimum income tax

Enter your New York State minimum income tax. If you had New York State tax preference items totaling more than your specific deduction of \$5,000 (\$2,500 if married and filling separately), you may be subject to the state minimum income tax. Fill in Form IT-220 and attach it to your return. For more information, see Form IT-220-I, *Instructions for Form IT-220*.

Part III — Other city of New York taxes

If you are subject to other New York City taxes as listed below, complete Part III.

Line 33

Part-year city of New York resident tax

Enter your part-year New York City resident tax. If you were a New York City resident for only part of 1999, fill in Form IT-360.1 and attach it to your return. If you were subject to the New York City nonresident earnings tax for any part of the year, see the instructions for Form NYC-203. For more information, see Form IT-360.1. Instructions for Form IT-360.1.

Line 34

City of New York minimum income tax

Enter your New York City minimum income tax. If you are a New York City resident and you are subject to the New York State minimum income tax, you must also figure your **New York City** minimum income tax on Form IT-220 and attach it to your return. For more information, see Form IT-220-I, *Instructions for Form IT-220*.

Line 35

Full-year city of New York resident separate tax on lump-sum distributions

Enter your New York City separate tax on lump-sum distributions on line 35. If you used federal Form 4972 to figure your federal tax on lump-sum distributions, figure your New York City separate tax on Form IT-230, Separate Tax on Lump-Sum Distributions, and attach it to your return. For more information, see Form IT-230-I, Instructions for Form IT-230.

Part-year city of New York residents:

Do not make an entry on line 35. You must claim your separate tax on lump-sum distributions on Form IT-360.1, *Change of Resident Status*. For more information, see Form IT-360.1-I, *Instructions for Form IT-360.1*.

Line 36

Full-year city of New York tax on capital gain portion of lump-sum distributions

Enter the amount of city of New York tax on the capital gain portion of your lump-sum distributions from Form IT-230, Separate Tax on Lump-Sum Distributions. If you are a New York City resident and if you used federal Form 4972, Part II, to figure your federal tax on the capital gain portion of a lump-sum distributions, figure your city of New York tax on Form IT-230, Part II, and attach it to your return. For more information, see Form IT-230-I, Instructions for Form IT-230.

Part IV — Other tax credits

Section A - New York State non-carryover credits (nonrefundable credits)

Line 38

Resident credit

Enter the amount of resident credit from Form IT-112-R, *Resident Tax Credit*, line 28 and/or 49. If your income was from sources outside New York State and you paid income taxes to another state, to a local government of another state, to the District of Columbia or to a province of Canada, you may qualify for a tax credit against your New York State tax (section 620 of the Tax Law). Attach Form IT-112-R and a copy of the tax return filed with the other state, or province of Canada, to your New York State return. For more information, see Form IT-112-R.

Line 39

Accumulation distribution credit

Enter the amount of New York State accumulation distribution credit. If you are a beneficiary of a trust who received an accumulation distribution, you may be allowed a credit for New York State income taxes paid by the trust (section 621 of the Tax Law). Attach a schedule showing how you figured your credit.

Section B - New York State carryover credits (nonrefundable credits)

Note: The credits reported in this section are credits which reduce your tax and, if the amount of the credit exceeds your tax, the excess may be carried over to a future year (or years). If you are claiming an original credit or a carryover of a credit listed in this section, be sure to complete the appropriate credit form and attach it to your return.

If the amount of the credits reported on lines 40 through 51 of Section B exceeds the sum of the taxes shown on line 38 of Form IT-201 and line 23 of Form IT-201-ATT, reduced by the credits reported in Section A of Form IT-201-ATT, you may have a credit carryover to 2000. If you have an excess credit and you are claiming more than one credit in Section B, you may apply the credits against the amount determined above in any manner you wish in order to determine the excess. However, it will be to your advantage to apply carryover credits with limited carryover periods first. For information on credits and carryovers, see Publication 99, General Information on New York State and New York City Income Tax Credits.

Line 40

Solar electric generating equipment credit

Enter the amount of solar electric generating equipment expenditures credit from Form IT-255, Solar Electric Generating Equipment Credit, line 11. You can claim the solar electric generating equipment expenditures credit based on the cost of purchasing and installing a system that generates solar electric energy for residential use. The equipment must be located and used at the taxpayer's principal residence in New York State. Attach a copy of Form IT-255 to your return. For more information see the instructions for Form IT-255.

Line 41

Investment credit

Enter the amount of investment credit from Form IT-212, Investment Credit, and (if applicable) Form IT-212-ATT, Historic Barn Rehabilitation Credit and Employment Incentive Credit. You can claim an investment credit if you have tangible property located in New York State which you use 1) to produce goods by manufacturing, processing, mining, agriculture or similar activities; 2) for research and development purposes, pollution control purposes, waste treatment purposes; 3) in your business that is a retail enterprise and you have qualified rehabilitation expenditures on property located in New York State; or 4) to claim the historic barn credit on Form IT-212-ATT because you have qualifying rehabilitation expenditures paid or incurred to restore a historic barn located in New York State (section 606(a) of the Tax Law). In addition, if you placed property in service after January 1, 1997, that qualified for the investment tax credit, you may qualify for the employment incentive credit. The employment incentive credit may be claimed for up to three years following the year the original investment credit was claimed. Attach Form IT-212 and, if applicable, Form IT-212-ATT to your return. For more information, see Form IT-212-I, Instructions for Form IT-212, and Form IT-212-ATT-I, Instructions for Form IT-212-ATT.

Line 42

Financial services industry investment credit

Enter the amount of financial services industry investment credit from Form IT-252, Investment Tax Credit for the Financial Services Industry. You can claim a financial services industry investment credit if you have tangible property located in New York State which you use 1) in connection with the purchase or sale of stocks, bonds or other securities as a broker or dealer, or 2) in your trade or business to provide investment advisory services for a regulated investment company, or lending loan arrangement or loan origination services to customers relating to the purchase or sale of securities. Attach Form IT-252 to your return. For more information, see Form IT-252-I, Instructions for Form IT-252.

Lines 43 through 47 identify credits available for economic development zones (EDZ) and zone equivalent areas (ZEA). In order to claim one of these credits, a taxpayer must be certified under Article 18-B of the General Municipal Law during the year the property was placed in service.

Line 43

EDZ investment tax credit and EDZ employment incentive credit

Enter the amount of EDZ investment tax credit and/or EDZ employment incentive credit from Form DTF-603, Claim for EDZ Investment Tax Credit and EDZ Employment Incentive Credit. The EDZ investment tax credit is 8% of the cost (or other federal basis) of qualified property which was acquired, constructed, reconstructed or erected in an economic development zone after its date of designation and prior to its date of expiration as an economic development zone. If you acquired, constructed, reconstructed or erected property for which an EDZ regular investment tax credit is allowed, an EDZ employment incentive credit may be allowed for each of the three years following the year for which the original EDZ regular investment tax credit was allowed. However, the credit is allowed only for those years during which the taxpayer's average number of employees (except general executive officers) in the EDZ is at least 101% of the average number of employees in the EDZ during the taxable year immediately preceding the tax year for which the original EDZ investment tax credit was allowed. Attach Form DTF-603 to your return. For more information see Form DTF-603-I, *Instructions* for Form DTF-603.

Line 44

Financial services industry EDZ investment tax credit and EDZ employment incentive credit

Enter the amount of financial services industry EDZ investment tax credit and financial services EDZ employment incentive credit from Form DTF-605, EDZ Investment Credit for the Financial Services Industry. You can claim a financial services industry EDZ investment tax credit if you acquired constructed, reconstructed or erected property in an economic development zone which you use 1) in connection with the purchase or sales of stocks, bonds or other securities as a broker or dealer or 2) in your trade or business to provide investment advisory services for a regulated investment company, or lending loan arrangement or loan origination services to customers relating to the purchase or sale of securities. You may be eligible to claim a financial services industry EDZ employment incentive credit if you acquired, constructed, reconstructed or erected property for which a financial services industry EDZ regular investment tax credit is allowed. The financial services industry EDZ employment incentive credit may be allowed for each of the three years following the year for which the original financial services industry EDZ regular investment tax credit was allowed. Attach Form DTF-605 to your return. For more information, see Form DTF-605-I, Instructions for Form DTF-605.

Line 45

EDZ wage tax credit

Enter the amount of EDZ wage tax credit from Form DTF-601. The computation of the wage tax credit in an economic development zone is limited to ten consecutive taxable years beginning with the first year that economic development zone wages are paid. The credit may only be claimed up to four years following the taxable year in which the designation of the economic development zone expired (section 606(k) of the Tax Law). Attach Form DTF-601 to your return. For more information see Form DTF-601-I, *Instructions for Form DTF-601*.

Line 46

ZEA wage tax credit

Enter the amount of ZEA wage tax credit from Form DTF-601.1. The computation of the wage tax credit in a zone equivalent area is limited to two consecutive taxable years beginning with the first year that economic development zone wages are paid. The credit must be claimed during the five-year period immediately following the date of designation as a zone equivalent area (section 606(k) of the Tax Law). Attach Form DTF-601.1 to your return. For more information see Form DTF-601.1-I, Instructions for Form DTF-601.1.

Line 47

EDZ capital tax credit

Enter the amount of EDZ capital tax credit from Form DTF-602. The EDZ capital tax credit is allowed for qualified investments or contributions to an economic development zone capital corporation, qualified investments in certified zone businesses and contributions of money to certain community development projects from one or more economic development zone capital corporations established pursuant to section 964 of the General Municipal Law (section 606(I) of the Tax Law). Attach Form DTF-602 to your return. For more information see Form DTF-602-I, Instructions for Form DTF-602.

Line 48

Special additional mortgage recording tax credit carryover

This credit is no longer allowed. However, any unused credit from a prior year in which the credit was allowed can be carried over. Include on line 48 your special additional mortgage recording tax credit carryover for 1999. Attach a schedule showing how you figured your credit carryover.

See additions A-4 and A-5 on page 18 of these instructions.

Line 49

Solar and wind energy credit carryover

Enter the amount of solar and wind energy credit carryover. 1985 was the last year that this credit could be claimed. Section 606(g)(6) provides that any unused credit can be carried over to the following year or years. Taxpayers carrying over any unused credit from 1998 to 1999 must attach a schedule showing how the carryover was figured.

Line 50

Employment of persons with disabilities credit

Enter the amount of employment of persons with disabilities credit, from Form IT-251, *Credit for Employment of Persons with Disabilities*, line 15. This credit is available to employers who employ persons with disabilities. The credit amount per employee can be up to \$2,100. The credit is also available to partners of partnerships, shareholders of New York S corporations, and beneficiaries of estates and trusts. Attach a copy of Form IT-251 to your return. For more information, see Form IT-251-I, *Instructions for Form IT-251*.

Line 51

Alternative fuels credit

Enter the amount of alternative fuels credit from Form IT-253, Alternative Fuels Credit. You can claim the alternative fuels credit for electric vehicles, clean-fuel vehicle property, and clean-fuel vehicle refueling property placed in service during the tax year. The alternative fuels credit is applicable to property placed in service in a tax year beginning after 1997 and before 2003. Attach a copy of Form IT-253 to your return. For more information, see Form IT-253-I, Instructions for Form IT-253.

Section C - City of New York non-carryover credits (nonrefundable credits)

Line 53

Full-year city of New York resident UBT (unincorporated business tax) credit

Enter on line 53 your credit for city of New York unincorporated business tax paid. To claim this credit, fill in Form IT-219, *Credit* for City of New York Unincorporated Business Tax. You can claim this credit if:

You were the owner of a business located
in the city of New York that filed
Form NYC-202 and paid unincorporated
business tax; or

You were a partner in a partnership that
operated a business located in the city of
New York that filed Form NYC-204 and
paid unincorporated business tax.

Attach Form IT-219 to your return. For more information, see IT-219-I, *Instructions for Form IT-219.*

Part-year city of New York residents:

Do not make an entry on line 53. You must claim your credit on Form IT-360.1, *Change of City Resident Status*. For more information, see the instructions for IT-360.1, **and** for Form IT-219, *Credit for City of New York Unincorporated Business Tax.*

Line 54

City of New York accumulation distribution credit

Enter your full-year city of New York accumulation distribution credit using Worksheet A, *Accumulation Distribution Credit*, below. If you are a beneficiary of a trust and received an accumulation distribution from the trust, you may be allowed a credit for the city of New York income taxes paid by the trust (section 1310 of the Tax Law). Attach a schedule showing how you figured your full-year city of New York accumulation distribution credit.

	Worksheet A		
	Accumulation distribut		credit
1.	Enter amount from Form IT-201, line 45	1.	
2.	Enter amount from Form IT-201-ATT, line 36	2.	
3.	Add line 1 and 2	3.	
4.	Enter city of New York accumulation credit	4.	
5.	Enter the smaller of line 3 or line 4 here and on Form IT-201-ATT, line 54. This is your allowable accumulation distribution credit	5.	

Section D - Refundable New York State, city of New York, and Yonkers credits

Line 56

Farmers' school tax credit

Enter the amount of farmers' school tax credit from Form IT-217, Claim for Farmers' School Tax Credit, line 19. The credit is allowed only for school taxes you paid on land, structures, and buildings owned by you that are located in New York State and used or occupied for agricultural production. An eligible farmer may be an individual or a married couple. Also, you may be entitled to the credit if you are a partner in a partnership, a shareholder of a New York S corporation, or a beneficiary of an estate or trust that owns property used in agricultural production. Attach Form IT-217 to your return. For more information, see Form IT-217-I, Instructions for Form IT-217.

Line 57

Investment credit for new businesses

Enter the amount of investment credit for new businesses. If your new business qualifies, you can claim a refund for the amount of your current year's unused investment credit instead of carrying it over to next year. Attach Form IT-212 to your return. For more information, see Form IT-212-I, *Instructions for Form IT-212*.

Line 58

Financial services industry investment credit for new businesses

Enter the amount of financial services industry investment credit for new businesses. If your new business qualifies, you can claim a refund for the amount of your current year's unused financial services industry investment credit instead of carrying it over to next year. Attach Form IT-252, *Investment Tax Credit for the Financial Services Industry*, to your return. For more information, see Form IT-252-I, *Instructions for Form IT-252*.

Line 59

EDZ investment tax credit and EDZ employment incentive credit for new businesses

Enter the amount of EDZ investment tax credit and EDZ employment incentive credit for new businesses. If your new business qualifies, you can claim a refund for the amount of your current year's unused EDZ investment tax credit and EDZ employment incentive credit instead of carrying it over to next year. Attach Form DTF-603 to your return. For more information, see Form DTF-603-I, *Instructions for Form DTF-603*.

Line 60

Financial services industry EDZ investment tax credit and EDZ employment incentive credit for new businesses

Enter the amount of financial services industry EDZ investment tax credit and EDZ employment incentive credit for new businesses. If your new business qualifies, you can claim a refund for the amount of your current year's unused financial services industry EDZ investment tax credit and EDZ employment incentive credit instead of carrying it over to next year. Attach Form DTF-605 to your return. For more information, see Form DTF-605-I, *Instructions for Form DTF-605*.

Line 61

EDZ wage tax credit for new businesses

Enter the amount of EDZ wage tax credit for new businesses. If your new business qualifies, you can claim a refund for the amount of your current year's unused EDZ wage tax credit instead of carrying it over to the next year. Attach Form DTF-601 to your return. For more information, see Form DTF-601-I, Instructions for Form DTF-601.

Line 62

ZEA wage tax credit for new businesses

Enter the amount of ZEA wage tax credit for new businesses. If your new business qualifies, you can claim a refund for the amount of your current year's unused ZEA wage tax credit instead of carrying it over to next year. Attach Form DTF-601.1 to your return. For more information, see Form DTF-601.1-I, Instructions for Form DTF-601.1.

Claim of right credit

Line 64

New York State claim of right credit

Enter the amount of the New York State claim of right credit from Form IT-257, Claim of Right Credit, line 6. The credit is allowed for prior year taxes paid under a claim of right because it appeared that you had an unrestricted right to receive it, the receipt of which is subsequently determined to be erroneous and therefore has to be repaid. Attach Form IT-257 to your return. For more information, see the instructions for Form IT-257.

Line 65

City of New York claim of right credit

Enter the amount of city of New York claim of right credit from Form IT-257, *Claim of Right Credit*, line 9 or 12, or the total of both lines. Attach Form IT-257 to your return. For more information, see the instructions for Form IT-257.

Line 66

City of Yonkers claim of right credit

Enter the amount of the city of Yonkers claim of right credit from Form IT-257, Claim of Right Credit, line 15 or 18, or the total of both lines. Attach Form IT-257 to your return. For more information, see the instructions for Form IT-257.

Line Instructions for Form IT-200

Steps for preparing your return



Prepare your federal return first; much of the information on your New York State return will be the

same. If you filed using Telefile, report the information on Form IT-200 that you would have reported if you had filed your federal return on paper. In many cases when New York State and federal tax laws are similar, the New York instructions do not repeat all the requirements but, instead, explain the differences.

Step 1 — Get all forms and publications you need.

If you need any forms or publications, see *Need help?* on the back cover.

Step 2 — Get your tax records together.

If you received a salary or wages, get all your 1999 wage and tax statements together.

These can be either New York Form IT-2102 or federal Form W-2. Only your employer can issue or correct these forms. If you have not received your wage and tax statements by February 15, or if the form you received is incorrect, contact your employer.

If you plan to take the real property tax credit, get all the supporting information and records you will need.

Step 3 — Fill in your return.

Fill in your return using the line instructions for Form IT-200 that begin on this page. Then continue with Step 4 on page 34.

All information on your return, except for your present address, must be for the calendar year January 1 through December 31, 1999.

Make your entries in the white areas of Form IT-200.

Be sure to carefully enter your money amounts in the boxes on lines 1 through 43. See *Filling in* your tax return on page 15 for more information.

Name and address box



Do not write in this box or attach your mailing label until you have completed and

checked your return. Step 5 on page 34 of these instructions will tell you how to complete this section of your return.

After you have completed and checked your return be sure to use your preprinted mailing label; if you do not, it may cause a delay in processing your return and your refund, if you are entitled to one.

Deceased taxpayers

Enter the name of the deceased taxpayer and, in the boxes provided, list the date of death in month, day, and last 2 digits of year order.

Item A

Filing status (see page 15).

Item B

Did you itemize your deductions on your 1999 federal return?

If you itemized your deductions on your 1999 federal income tax return, check the *Yes* box. If you claimed the standard deduction on your federal return, check the *No* box.

Item C

City of New York Residents Only

- (1) Were you 65 or older on Jan. 1, 2000? If you were 65 or older, check the Yes box. If not, check the No box.
- (2) Was your spouse 65 or older on Jan. 1, 2000? If you were married and marked an X

in box 2 of **Item A** (Married filing joint return) and your spouse was 65 or older, check the *Yes* box. If your spouse was not 65 or older, check the *No* box.

We need this information to help verify your New York City school tax credit.

Tax computation

Simplified instructions for resident taxpayers who do not have to file a
federal return but may have to file a New York State return.
Fig. 7 at Filest Land Class College Co

Even if you did not have to file a federal return, you do have to file a New York State return if:

your federal filing status would have been:

and you had federal adjusted gross income (plus New York additions)* of more than:

single, and you can be claimed as a dependent on another taxpayer's federal return

single, and you cannot be claimed as a

single, and you cannot be claimed as a dependent on another taxpayer's federal return **or**

married filing joint return or

married filing separate return or

head of household **or** qualifying widow(er)

\$4.000

Yes

No

\$3,000

*(New York additions are explained on pages 18 through 20 of these instructions.)

If your income consists only of wages, salaries, tips, interest, dividends and unemployment compensation, you may qualify for Simplified Filing. To see if you qualify, answer the following questions:

Are you required to file a federal return?	
Did you have New York State, New York City, or Yonkers tax withheld from your wages?	
Are you claiming the earned income tax credit?	
Are you claiming the child and dependent care credit?	
Does your income consist only of wages, salaries, tips, interest, dividends and unemployment compensation?	

If you checked a **shaded box, stop**; you do not qualify for this Simplified Filing method. You must file Form IT-100, Form IT-200, or Form IT-201 in its entirety. If you did **not** check any shaded box, continue with the worksheet below.

Worksheet

	Amount	IT-200, line #
Wages, salaries, tips, etc.	\$	1
Taxable interest income		2
Ordinary dividends		3
Unemployment compensation		5
Total. This is your federal adjusted gross income		8
Enter from the table below the standard deduction amount that applies to your filing status		

, , ,			
Filing Status S	Standard	Deduction Amoun	t
Single (and can be claimed as a dependent on another taxpayer's return)		\$ 3,000	
Single (and cannot be claimed as a dependent on another taxpayer's return)		7,500	
Married filing joint return		13,000	
Married filing separate return		6,500	
Head of household		10,500	
Qualifying widow(er) with dependent child		13,000	

If your federal adjusted gross income (plus New York additions*) is less than your standard deduction amount, all you have to do is enter the amounts from the above worksheet on the corresponding lines of your Form IT-200, sign the return, and mail it. You do not owe any New York State tax.

If you are a city of New York resident and cannot be claimed as a dependent on another taxpayer's federal return, we will compute your city of New York school tax credit and send you a refund.

If your federal adjusted gross income (plus New York additions*) is more than your standard deduction amount, you must complete Form IT-100, IT-200, or Form IT-201 in its entirety.

*(New York additions are explained on pages 18 through 20 of these instructions.)

If you filed your federal return by telephone, report the same information on Form IT-200 that you would have reported if you had filed your federal return on paper.

Line 1 — Wages, salaries, tips, etc.

Enter the total of all wages, salaries, fringe benefits and tips you reported on your 1999 federal return, including any that were not reported by your employer on a wage and tax statement.

If you did not have to file a federal return, report the same income you would have reported for federal income tax purposes.

Line 2 — Taxable interest income

Enter the taxable interest income reported on your federal return.

If you did not have to file a federal return, report the same interest income you would have reported for federal income tax purposes.

Line 3 — Ordinary dividends

Enter the dividends reported on your federal return. If you did not have to file a federal return, report the same dividend income you would have reported for federal income tax purposes.

Line 4 — Taxable refunds, credits or offsets of state and local income taxes

Enter the amount of taxable state and local income tax refunds, credits or offsets included as income on your federal return. Also enter this amount on line 12.

If you did not have to file a federal return, report the same amount of taxable state and local income tax refunds, credits or offsets you would have reported for federal income tax purposes.

Line 5 — Unemployment compensation

Enter the unemployment compensation reported on your federal return.

If you did not have to file a federal return, report the same unemployment compensation you would have reported for federal income tax purposes.

Line 6 —

Add lines 1 through 5 and enter the total on line 6. This should be the same as the total income on your federal Form 1040A or 1040 or the adjusted gross income on your federal Form 1040EZ.

Line 7 — Individual retirement arrangement (IRA) deduction

Enter the individual retirement arrangement (IRA) deduction reported on your federal return. If you are married and filing a joint return (filing status ②) and both of you claimed an IRA deduction on your federal return, enter the **total** of both spouses' IRA deductions. If you did not have to file a federal return, claim the same deduction you would have claimed for federal income tax purposes.

Line 8 —

Subtract line 7 from line 6 and enter the result on line 8. This should be the same as the adjusted gross income on your federal Form 1040A, 1040 or 1040EZ.



Certain items of income not taxed by the federal government are taxed by New York State

These *New York additions* must be added to federal adjusted gross income. The only New York additions that may be reported on Form IT-200 are public employee contributions (line 9) and IRC 125 amounts from the New York City flexible benefits program (line 10).

Line 9 — Public employee contributions

Identify any of the following that apply to you by writing the item number and the amount of each in the white area on line 9. Enter the total amount on line 9 in the money column.

- The amount of 414(h) retirement contributions shown on your wage and tax statement(s), New York State IT-2102 (Copy 1), or federal W-2 (Copy 2), if you were:
 - a Tier 3 or Tier 4 member of the New York State and Local Retirement Systems, which include the New York State Employees' Retirement System and the New York State Policemen's and Firemen's Retirement System, or
 - a Tier 3 or Tier 4 member of the New York State Teachers' Retirement System or
 - an employee of the State or City
 University of New York who belongs to the
 Optional Retirement Program or
 - any tier member of the New York City Employees' Retirement System, the New York City Teachers' Retirement System, the New York City Board of Education Retirement System, the New York City Police Pension Fund or the New York City Fire Department Pension Fund (section 612(b)(26) of the Tax Law) or
 - a member of the Manhattan and Bronx Surface Transportation Operating Authority Pension Plan.
- The amount shown on your wage and tax statement(s), New York State IT-2102 (Copy 1) or federal W-2 (Copy 2) that was deducted from your salary for health insurance and the welfare benefit fund surcharge if you were a career pension plan member of:
 - the New York City Employees' Retirement System, or
 - the New York City Board of Education Retirement System.

Do not enter on line 9 contributions to a section 401(k) deferred arrangement, section 403(b) annuity or section 457 deferred compensation plan.

Line 10 — Flexible benefits program (IRC 125)

If you were employed by only one of the following agencies, enter your IRC 125 amount in the money column.

If you were employed by more than one of the following agencies, write the name of each agency and the IRC 125 amount in the white area on line 10. Enter the total amount on line 10 in the money column.

The IRC 125 amount(s) shown on your wage and tax statement(s), New York State Form IT-2102 (Copy 1) or federal W-2 (Copy 2) that was deducted or deferred from your salary

(section 612 (b)(31) of the Tax Law) under a flexible benefits program established on your behalf by the city of New York and certain other New York City public employers (City University of New York, New York City Health and Hospitals Corporation, New York City Transit Authority, New York City Housing Authority, New York City Off-Track Betting Corporation, New York City Rehabilitation Mortgage Insurance Corporation, New York City Board of Education, New York City School Construction Authority, Manhattan and Bronx Surface Transit Operating Authority or the Staten Island Rapid Transit Authority).



Certain items of income taxed by the federal government are not taxed by New York State

These New York subtractions must be subtracted from your federal adjusted gross income. The only New York subtractions reported on Form IT-200 are taxable refunds, credits or offsets of state and local income taxes (line 12) and interest income on U.S. government bonds (line 13).

Line 13 — Interest income on U.S. government bonds

Enter on line 13 the amount of interest income from U.S. government bonds or other U.S. government obligations that is included in your federal adjusted gross income. (This may be all or part of the line 2 taxable interest income amount, or it may be zero. Check your interest income records to determine the correct amount to enter on line 13.) Interest income on bonds or other obligations of the U.S. government is not taxed by New York State. Include on line 13 dividends you received from a regulated investment company (mutual fund) that invests in obligations of the U.S. government and meets the 50% asset requirement each quarter. Once this requirement is met, the portion of the dividends you received that may be included on line 13 is based upon the portion of taxable income received by the mutual fund that is derived from federal obligations (section 612(c)(1) of the Tax Law). Information regarding the 50% asset requirement and figuring your allowable subtraction (if any) should be obtained from the mutual fund.

Line 14 — New York standard deduction

The standard deduction you take on line 14 depends on your filing status for New York State.

If you took the standard deduction on federal Form 1040 or you did not have to file a federal return, you must take the standard deduction on line 14. Find the correct amount for your filing status in the *Standard deduction table* below:

Line 15 — New York dependent exemptions

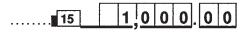
Enter on line 15 the number of your dependent exemptions from the *Dependent exemption worksheet* on page 44.

If you did not have to file a federal return, enter on lines a and b of the worksheet the number of exemptions that would be allowed for federal income tax purposes.

New York Dependent exemption worksheet New York exemptions are allowed only for your dependents. The value of each New York dependent exemption is \$1,000. Personal exemptions for you, and for your spouse if you are married, are **not** allowed on your New York State return. Check only one box ☐ If you filed federal Form 1040EZ or you used Telefile, enter "0" on line 15. ☐ If you filed federal Form 1040A or 1040, complete the following worksheet: a. Enter the number of exemptions claimed on federal Form 1040A or 1040, line 6d ... b. Enter the total number of boxes checked on line 6a and line 6b of federal Form 1040A or 1040 c. Subtract line b from line a. This is the number of your New York dependent

Example — For a husband and wife with 1 dependent child, the entry on line 15 would be "1" as shown below.

exemptions. Enter this number on line 15 c.



Line 17 — Taxable income

Subtract line 16 from line 11 and enter the difference on line 17. If line 16 is more than or equal to line 11, enter "0" on line 17 and skip to line 29. If line 17 is \$65,000 or more, **stop**; you cannot file on this form. You must file your return using **Form IT-201**.

Line 19 — New York State tax

Find your New York State tax by using the State Tax Table on red pages 57 through 64 of these instructions. Be sure to use the correct column in the tax table. After you have found the correct tax, enter that amount on line 19.

There is an example at the beginning of the table to help you find the correct tax.

Line 20

New York State household credit

Depending on your filing status, enter your household credit from the table below. This credit can reduce your tax to zero but cannot be refunded. You qualify to claim this credit if you checked the *No* box at item D on your Form IT-200 and if you checked:

☐ filing status ① only **(Single)** and the amount on Form IT-200, line 8, is **not** over \$28,000; or ☐ filing status ②, ③, ④ or ⑤ and the amount on Form IT-200, line 8, is **not** over \$32,000.

Filing Status ① only (Single) - Use Household Credit Table I below to find the amount of your New York State household credit.

Filing Status @, @ and @ - Use Household Credit Table II below to find the amount of your New York State household credit. Married 1040EZ filers use column 2.

Filing Status ③ only (Married filing separate return) - Use Household Credit Table III below to find the amount of your New York State household credit.

New York State Household Credit Table I Filing status ① only (Single)

If Form IT-200, line 8 is:

Over	but not over	enter on Form IT-200, line 20:
	\$ 5,000*	\$ 75
\$ 5,000	6,000	60
6,000	7,000	50
7,000	20,000	45
20,000	25,000	40
25,000	28,000	20
28,000		No credit is allowed; enter
		"a" = IT ass " as

"0" on Form IT-200, line 20

— New York State — Household Credit Table II Filing status 2, 4 and 5 If Form IT-200. And the number of exemptions from your federal return, line 8 is: line 6d, (married 1040EZ filers use column 2), is: over Over but not Enter on Form IT-200, line 20: over \$ 5,000* \$ 105 120 180 150 165 15 5,000 6,000 75 90 105 120 135 150 165 15 6,000 7,000 65 80 95 110 125 140 155 15 7,000 20,000 60 75 90 105 120 135 150 15 20,000 22,000 60 70 80 90 100 110 120 10 22,000 25,000 50 60 70 80 90 100 110 10 25,000 28,000 40 45 50 55 60 65 70 5 28,000 32,000 20 25 30 35 40 45 50 5 32,000 No credit is allowed; enter "0" on Form IT-200, line 20

- * This may be any amount up to \$5,000, including "0" or a negative amount.
- ** For each exemption over 7, add amount in this column to column 7 amount.

Household Credit Table III Filing status ③ only (Married filing separate return)

If Form IT-200, line 8 total And the number of exemptions from both

from both returns is:			federal re			10113 11 011	1 50011			
Over but not over			1 Enter or	2 n Form I	3 3 T-200, I	4 ine 20:	5	6	7	over 7**
		\$ 5,000*	\$ 45	52.50	60	67.50	75	82.50	90	7.50
\$	5,000	6,000	37.50	45	52.50	60	67.50	75	82.50	7.50
	6,000	7,000	32.50	40	47.50	55	62.50	70	77.50	7.50
	7,000	20,000	30	37.50	45	52.50	60	67.50	75	7.50
	20,000	22,000	30	35	40	45	50	55	60	5
	22,000	25,000	25	30	35	40	45	50	55	5
	25,000	28,000	20	22.50	25	27.50	30	32.50	35	2.50
	28,000	32,000	10	12.50	15	17.50	20	22.50	25	2.50
	32,000									

- * This may be any amount up to \$5,000, including "0" or a negative amount.
- ** For each exemption over 7, add amount in this column to column 7 amount.

^{*} This may be any amount up to \$5,000, including "0" or a negative amount.

45

Lines 22 through 25 and lines 37 and 39 apply only to New York City taxes. If you are not subject to New York City taxes, do not fill in these lines

Line 22

City of New York resident tax

If you were a resident of New York City enter your city resident tax on line 22.

A city of New York resident tax surcharge has been built into the tax table. The amount of the surcharge is determined by your filing status and level of taxable income.

Find your New York City resident tax by using the City Tax Table on white pages 65 through 72 of these instructions. Be sure to use the correct column in the tax table. After you have found the correct tax, enter that amount on line 22. There is an example at the beginning of the tables to help you find the correct tax.

Line 23

City of New York household credit

Enter your New York City household credit. This credit can reduce your tax to zero but cannot be refunded. You qualify to claim this credit if you checked the *No* box at item D on your Form IT-200 and 'if you checked:

☐ filing status ① and the amount on Form IT-200, line 8, is not over \$12,500; or

☐ filing status ②, ③, ④ or ⑤ and the amount on Form IT-200, line 8, is **not** over \$22,500.

Filing status 1 only (Single) - Use Household Credit Table IV below to find the amount of your New York City household credit.

Filing status ②, ④ and ⑤ - Use Household Credit Table V below to find the amount of your New York City household credit. (Married 1040EZ filers use column 2)

Filing status ③ only (Married filing separate return) - Use Household Credit Table VI below to find the amount of your New York City household credit.

City of New York Household Credit Table IV Filing status ① only (Single)

If Form IT-200, line 8 is:

Over	but not over	enter on Form IT-200, line 23:
	\$ 10,000*	\$15
\$10,000	12,500	
12,500		No credit is allowed; enter
		"0" on Form IT-200, line 23

* This may be any amount up to \$10,000, including "0" or a negative amount.

— City of New York — Household Credit Table V Filing status 2, 4 and 5 If Form IT-200, And the number of exemptions from your federal return, line 6d, (married 1040EZ filers use column 2), is: line 8 is: over but not 2 3 Over 7* Enter on Form IT-200, line 23: over \$ 15,000* \$ 30 60 90 120 150 180 210 30 \$15,000 17,500 25 50 75 100 150 175 25 125 17,500 15 45 105 20.000 30 60 75 90 15 20,000 30 22,500 10 20 40 50 60 70 10 22,500 No credit is allowed; enter "0" on Form IT-200, line 23.

- * This may be any amount up to \$15,000, including "0" or a negative amount.
- ** For each exemption over 7, add amount in this column to column 7 amount.

City of New York Household Credit Table VI Filing status 3 only (Married filing separate return) If Form IT-200, line 8 And the number of exemptions from both total from both returns is: federal returns, line 6d, is: over Over 2 3 4 5 7** but not Enter on Form IT-200, line 23: over 15,000* 15 30 45 60 75 90 105 15 \$15,000 17,500 12.50 25 37.50 62.50 75 87.50 12.50 50 52.50 7.50 17,500 37.50 45 20,000 7.50 15 22.50 30 20,000 5 30 22,500 10 15 20 25 35 No credit is allowed; enter "0" on Form IT-200, line 23. 22,500

- * This may be any amount up to \$15,000, including "0" or a negative amount.
- ** For each exemption over 7, add amount in this column to column 7 amount.

Line 25 — City of New York nonresident earnings tax

Complete line 25 only if you are subject to the New York City nonresident earnings tax.

If you were not a New York City resident but earned wages or conducted a trade or business there during the period January 1, 1999, through June 30, 1999 (either as an individual or a member of a partnership), you may be subject to the New York City nonresident earnings tax.

If you were a New York State resident who was not a resident of the city of New York, but you earned wages or conducted a trade or business in the city of New York, you are no longer subject to the city of New York nonresident earnings tax beginning on and after July 1, 1999. Also, if you are a New York State resident who was not a resident of the city of New York, but began earning wages or conducting business in the city of New York on or after July 1, 1999, you will not be subject to the city of New York nonresident earnings tax.

Fill in Form NYC-203, *City of New York Nonresident Earnings Tax Return*, transfer the **Total nonresident earnings tax** (line 9) to Form IT-200 and attach Form NYC-203 to Form IT-200. For more information, see the instructions for Form NYC-203.

Lines 26, 27 and line 40 apply only to city of Yonkers taxes. If you are not subject to Yonkers taxes, do not fill in these lines.

Line 26 — City of Yonkers resident income tax surcharge

If you were a resident of Yonkers, enter your tax from the worksheet below.

	Yonkers W	/ork	sheet		
a.	Amount from line 21.			a.	
b.	Amount from Form IT-214, Real Property Tax Credit for Homeowners and Renters, line 17, if any. Amount from Form IT-215, Claim for Earned Income Credit, line 17 (New York State filing status Å taxpayers, transfer the amount from Form IT-215, line 18), if any	b.			
d.	Amount from Form IT-216, <i>Claim</i> for Child and Dependent Care				
e.	Credit, line 14. Add lines b, c and d.	d.	_	e.	
f.	Subtract line e from lin			f.	
g. h.	Yonkers resident tax ra Multiply line f by line g	. En	iter	g.	.10
	this amount on Form I line 26.	1-20	JU,	h.	

Line 27 — City of Yonkers nonresident earnings tax

Complete line 27 only if you are subject to the city of Yonkers nonresident earnings tax.

If you were not a Yonkers resident but earned wages or conducted a trade or business there (either as an individual or a member of a partnership), you are subject to the Yonkers nonresident earnings tax. Fill in Form Y-203, *City of Yonkers Nonresident Earnings Tax Return*, transfer the **Total nonresident earnings tax** (line 6) to Form IT-200, and attach Form Y-203 to Form IT-200. For more information, see the instructions for Form Y-203.

Line 29 — Return a Gift to Wildlife

If you want to Return a Gift to Wildlife, enter the amount on line 29. The amount you give must be in whole dollars: \$5, \$10, \$20 or any other dollar amount. Your gift will reduce your refund or increase your tax payment. Also, you cannot change the amount you give after you file your return.

Line 30 — United States Olympic Committee/ Lake Placid Olympic Training Center Fund

If you want to contribute to the United States Olympic Committee/Lake Placid Olympic Training Center Fund, enter \$2. (\$4 if your spouse also wants to contribute and you are filing jointly.) No other amounts can be accepted. Your gift will reduce your refund or increase your tax payment. You cannot change the amount you give after you file your return.

Line 31 — Gift for Breast Cancer Research and Education

If you want to contribute to the Breast Cancer Research and Education Fund, enter the amount on line 31. The amount you give must be in whole dollars: \$5, \$10, \$20 or any other dollar amount. Your gift will reduce your refund or increase your tax payment. Also, you cannot change the amount you give after you file your return.

Line 32 — Gift for Missing and Exploited Children Clearinghouse Fund

If you want to give a gift to the Missing and Exploited Children Clearinghouse Fund, enter the amount. It must be in whole dollars: \$5, \$10, \$20 or any other dollar amount. Your gift will reduce your refund or increase your tax payment. You cannot change the amount you give after you file your return.

Line 34 — New York State child and dependent care credit

The New York State child and dependent care credit is refundable. If you qualify, file Form IT-216, Claim for Child and Dependent Care Credit. If the credit is more than the tax you owe, we will refund the difference.

Enter the amount of New York State child and dependent care credit from Form IT-216, line 14.

You may be eligible to claim a New York State child and dependent care credit even if you did not claim the credit on your federal return or did not have to file a federal return. For filing status ②, if you did not have to file a federal return, you must file a joint New York State return to be eligible to claim the credit. For more information, see the instructions for Form IT-216.

Line 35 — New York State earned income credit

If you qualify, enter your earned income credit. To claim this credit, fill in Form IT-215, *Claim for Earned Income Credit*, and transfer the amount to Form IT-200, line 35 and attach it to your return.

If you are having the IRS compute the credit for you, complete lines 1-8 and 10 of Form IT-215 and write *EIC* in the white area to the left of line 35 of Form IT-200. **Do not enter** an amount on line 35. Complete lines 36-40, but do not enter any amounts on lines 41, 42, or 43. We will figure your earned income credit for you. Attach Form IT-215 to your return. If you are due a refund, we will send you the refund along with a statement that shows how the refund was computed. If you owe tax, you will receive a bill that must be paid within 21 days, or by April 17, 2000 (April 18, 2000, if you file your federal return at the IRS Service Center in Andover, Mass), whichever is later.

Line 36 — Real property tax credit

If you qualify, enter your real property tax credit. To claim this credit, fill in Form IT-214, *Claim for*

Real property tax credit for homeowners and renters, transfer the Real property tax credit (line 17) to Form IT-200, and attach Form IT-214 to your Form IT-200. For more information, see the instructions for Form IT-214 on page 48.

Line 37 — City of New York school tax credit

The city of New York school tax credit is refundable.

Note: If you checked the Yes box at item D, you cannot claim the New York City school tax credit.

If you checked filing status:

- ①, ③, or ④, **and** the *Yes* box at Item C (1), enter \$62.50.
- ①, ③, or ④, **and** the *No* box at Item C (1), enter \$39.00.
- 2 and the Yes box at either Item C (1) or C (2), enter \$125.00.
- ② and No box at both Item C (1) and C (2), enter \$35.00.
- 5 and the Yes box at Item C (1), enter \$125.00.
- s and the No box at Item C (1), enter \$35.00.

Line 38 — Total New York State tax withheld

Enter your total **New York State** tax withheld as shown on your wage and tax statement(s), New York State Form IT-2102 (Copy 1) or federal Form W-2 (Copy 2). If you are married and filing a joint return, enter your combined New York State tax withheld. Remember to attach your wage and tax statement(s), New York State Form IT-2102 (Copy 1) or federal Form W-2 (Copy 2), to your return as shown in Step 7, *Return assembly* on page 47 of these instructions.

The amount on line 38 should be the same as the total **New York State** tax withheld on your statement(s).

Line 39 — Total city of New York tax withheld

Enter your total **New York City** tax withheld as shown on your wage and tax statement(s). If you are married and filing a joint return, enter your combined New York City tax withheld. Remember to attach your wage and tax statement(s), New York State Form IT-2102 (Copy 1) or federal Form W-2 (Copy 2), to your return as shown in Step 7, *Return assembly* on page 47 of these instructions.

The amount on line 39 should be the same as the total **City of New York** tax withheld on your statement(s).

Line 40 — Total city of Yonkers tax withheld

Enter your total **Yonkers** tax withheld as shown on your wage and tax statement(s). If you are married and filing a joint return, enter your combined Yonkers tax withheld. Remember to attach your wage and tax statement(s), New York State Form IT-2102 (Copy 1) or federal Form W-2 (Copy 2), to your return as shown in Step 7, *Return assembly* on page 47 of these instructions.

The amount on line 40 should be the same as the total **city of Yonkers** tax withheld on your statement(s).

Line 42 — Refund

If line 41 is more than line 33, subtract line 33 from line 41 and enter your refund on line 42.

You must file a return to get a refund. The Tax Department will not refund an amount of one dollar or less unless you attach to your return a signed statement asking for it. If you want us to deposit your refund directly into your bank account, see *Direct deposit* below.

Collection of debts from your refund — (see page 32)

Disclaiming of spouse's debt — (see page 32)

Make sure you receive your refund

Every year about 40,000 refund checks are returned to the Tax Department, largely because of mailing address problems. Many of these checks eventually reach their owners after this delay, but many others never do, despite our best efforts.

You can receive your refund check without delay. please remember these important points:

- We mail the refund to the address shown on the return.
- Don't assume that we already have your correct address. Check it.
- Use the label supplied with the return whenever possible. Make any corrections directly on the label; see Step 5 on page 34 for details.
- Make sure the address is complete include c/o if necessary, and PO Box and apartment numbers, if any.
- If you're moving, notify the U.S. Postal Service of the new address.
- If you use a computer, make sure your software is printing your address properly.
- Make sure everything is legible.
- If someone else is printing your return, make sure they have your correct address.

Direct deposit — Complete lines 42a through 42c if you want us to deposit your refund directly into your bank account.

On line 42a, enter the routing number shown on the checks issued by your bank (see sample check on page 47). The routing number **must** be nine digits. If the first two digits are not 01 through 12, or 21 through 32, the direct deposit will be rejected and a check sent instead. On the sample check on this page, the routing number is 090090099.

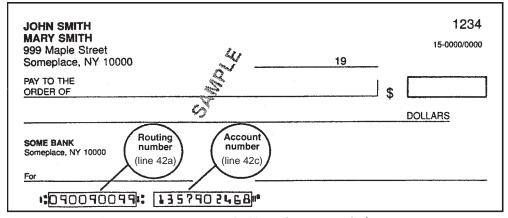
Your check may state that it is payable through a bank different from the one where you have your checking account. If so, do not use the routing number on that check. Instead, contact your bank for the correct routing number to enter on this line.

On line 42b, check the box for the type of account, checking or savings.

On line 42c, enter your account number shown on your checks (see sample check on page 47). The account number can be up to 17 characters (both numbers and letters). Include hyphens but omit spaces and special symbols. Enter the number from left to right and leave any unused boxes blank. On the sample check shown on the next page, the account number is 1357902468.

The Department will not notify you that your **refund** has been deposited. However, if the amount we deposit is different from the amount of refund you claimed on your return, we will send you a written explanation of the adjustment within two weeks from the date your refund is deposited.

We will make every effort to comply with your request for direct deposit. However, we cannot be responsible when a bank refuses a direct deposit. Some financial institutions, for example, do not allow a joint refund to be deposited into an individual account. If your bank refuses the direct deposit or the deposit cannot be made for any other reason, we will send a check to the mailing address shown on your return. If you encounter any problem with the direct deposit of your refund to your account, call toll free 1 800 321-3213. The processing time for an income tax return is approximately six to eight weeks.



Note: The routing and account numbers may appear in different places on your check.

Line 43 — Amount you owe

If line 41 is less than line 33, subtract line 41 from line 33 and enter the amount you owe on line 43.

If you owe more than one dollar, make your check or money order payable to **New York State Income Tax** and write your social security number and **1999 income tax** on it. Staple your payment to the area indicated on the front left of your return. Do not send cash. You do not have to pay one dollar or less.

Installment Payments

If you cannot pay the full amount you owe as shown on line 43 of your income tax return, you can ask to make monthly installment payments. However, you will be charged interest and may be charged a late payment penalty on any tax not paid by April 17, 2000 (April 18, 2000, if you file your federal return at the IRS Service Center in Andover Mass), even if your request to pay in installments is granted. To limit the interest and penalty charges, file your return on time and pay as much of the tax as possible with your return.

Before you request an installment payment agreement, you should consider other alternatives such as a commercial or private loan.

To be considered for an installment agreement, you must complete New York State Form DTF-383, Income Tax Installment Payment Agreement Request, and include all information requested. To get Form DTF-383, use the Income Tax Forms Order Blank (Form IT-86) that came with your income tax packet or see the back cover for a listing of our phone numbers.

You must attach your completed DTF-383 to the front of the 1999 income tax return you file. Your request for an income tax installment payment agreement will be considered based upon the information you provide. We will notify you if your request is approved or denied.

Penalty for not paying enough tax during the year (estimated tax penalty)

If line 43 is at least \$300 and, in addition, represents more than 10% of the tax shown on your return, you may owe a penalty. Generally, you are not subject to a penalty if your 1999 prepayments equal at least 100% of your 1998 tax (110% of that amount if you are not a farmer or fisherman and the adjusted gross income shown on that return is more than \$150,000 or, if married filing separately, more than \$75,000) based upon a return covering 12 months.

If you owe a penalty you cannot file Form IT-200. You must file Form IT-201 and Form IT-2105.9.

Now continue with Step 4 below.

Step 4 — Check the figures on your return and any attachments.

Step 5 — Complete the top of your return (see page 34).

Step 6 — Sign and date your return at the bottom

You must sign and date your return. If you are married and filing a joint return, you both must sign it. Your return cannot be processed if you do not sign it.

Enter your daytime telephone number including the area code. This voluntary entry will enable the Tax Department to correct minor errors or omissions by calling you rather than writing or sending back your return. You are not required to give your telephone number.

Keep a copy of your return and any attachments for future reference. If someone prepares your return for you, be sure to get a copy for your records.

If the return is for someone who died and there is no surviving spouse to sign it, the name and address of the person signing it must be printed or typed below the signature.

A paid preparer must also sign your return. If you pay someone to prepare your return, the paid preparer must also sign it and fill in the other blanks in the paid preparer's area on the back of your return. A person who prepares your return and does not charge you should not fill in the paid preparer's area.

Note to paid preparers - When signing a taxpayer's New York State income tax return, you must use the same identification number (social security number or federal preparer's Tax Identification Number) that you used on the taxpayer's federal income tax return.

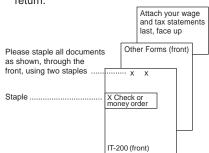
Step 7 — Return assembly

Illustrated below is the correct way to assemble your return and the various attachments for the most efficient handling. You can help ensure that your return (and your refund, if you are entitled to one) is processed as quickly as possible by taking a few moments to assemble your forms as shown.

 Staple payments, if any, to the front of your return in the area indicated.

 If you are filing Form IT-280, Nonobligated Spouse Allocation, please staple it, along with any correspondence and payments, to the front of your return, with the payments on top.

 Staple any other forms behind your return, face up, with your wage and tax statements last, stapled to the center of the top of your return.



Step 8 — Checklist

Before you mail your return, a quick check will help you avoid common errors that may delay your refund. **Did you:**

- attach your peel-off label? (It is located under the flap on the inside front cover.) If you do not have a label, did you enter your name, address, social security number(s), county of residence, school district name and school district code number at the top of your return?
- enter your permanent home address (if different from your mailing address)?
- check the box for item (E) on the front of Form IT-200 if you do not need a tax packet mailed to you for next year?
- ☐ check appropriate boxes for items (A), (B), (C) and (D)?
- enter the amount of your New York dependent exemptions?
- claim any adjustments or credits that you may qualify for?
- \square use the correct tax table(s)?
- sign your return (both husband and wife must sign a joint return)?
- ☐ staple your wage and tax statement(s), New York State Form IT-2102 (Copy 1) or federal Form W-2 (Copy 2) to the back of your return?
- ☐ make your check or money order payable to *New York State Income Tax* for the full amount you owe?
- write your social security number and 1999 income tax on your check or money order?

Step 9 — Use the preaddressed mailing envelope.

To avoid delaying your refund, use the preaddressed envelope that came with your tax packet. If you are claiming a refund, mark an "X" in the box on the front of the envelope.

If you do not have a preaddressed envelope, address your envelope —

For refund returns:

STATE PROCESSING CENTER-REFUND '99 PO BOX 61000 ALBANY NY 12261-0001

For all other returns:

STATE PROCESSING CENTER PO BOX 61000 ALBANY NY 12261-0001

If you use a delivery service other than the U.S. Postal Service, see *Private delivery services* on page 11.

Instructions for Form IT-214 — Real Property Tax Credit

Real property tax credit

If your household gross income was \$18,000 or less, you may be entitled to a credit on your New York State income tax return for part of the real property taxes or rent you paid during 1999. If you do not have to file a return, you can file for a refund of the credit by using Form IT-214 only.

Who qualifies

Homeowners — To qualify for the real property tax credit, you have to meet all of these conditions for the taxable year 1999:

- your household gross income was \$18,000 or less;
- you occupied the same New York residence for six months or more;
- you or your spouse paid real property taxes on your residence;
- you were a New York State resident for all
- vou could not be claimed as a dependent on someone else's federal income tax return;
- your residence was not completely
- exempted from real property taxes; the current market value of all your real property (house(s), garage(s), land, etc.) was \$85,000 or less;
- any rent you received for nonresidential use of vour residence (see **Definitions** below) was 20% or less of the total rent you received.

Renters — To qualify for the real property tax credit, you have to meet all of these conditions for the taxable year 1999:

- your household gross income was \$18,000 or less:
- you occupied the same New York residence for six months or more:
- you or your spouse paid rent for your
- you were a New York State resident for all of 1999
- you could not be claimed as a dependent on someone else's federal income tax
- your residence was not completely exempted from real property taxes;
- the average monthly rent you and other members of your household paid was \$450 or less, not counting charges for heat, gas, electricity, furnishings or board.

If you meet all of these conditions as a homeowner or renter, you are a qualified taxpayer and may be entitled to the real property tax credit.

You cannot file a real property tax credit claim form for a taxpayer who has died.

Definitions

All who share your residence and its furnishings, facilities and accommodations are members of your household, whether they are related to you or not.

However, tenants, subtenants, roomers or boarders are not members of your household unless they are related to you in one of the following ways:

- a son, daughter or a descendent of either;
- a stepson or stepdaughter;
- a brother, sister, stepbrother or stepsister;
- a father, mother or an ancestor of either;
- a stepfather or stepmother;

- a niece or nephew;
- an aunt or uncle;
- a son-in-law, daughter-in-law, father-in-law, mother-in-law, brother-in-law or sister-in-law.

No one can be a member of more than one household at one time.

Household gross income is the annual total of the following income items that you and all members of your household received during

- Federal adjusted gross income (even if you don't have to file a federal return).
- New York State additions to federal adjusted gross income. For a list of these additions, see Publication 22, General Information on New York State's Real Property Tax Credit for Homeowners and Renters, or the instructions for Form IT-201. For Form IT-200 filers, the New York State additions to federal adjusted gross income are shown on Form IT-200, line 9, Public employee 414(h) retirement contributions and line 10, IRC 125 amounts from the New York City flexible benefits program. See instructions for Form IT-200.
- Support money, including foster care support payments.
- Income earned abroad exempted by section 911 of the Internal Revenue Code.
- Supplemental security income (SSI) payments.
- Nontaxable interest received from New York State, its agencies, instrumentalities, public corporations or political subdivisions.
- Workers' compensation.
- The gross amount of loss-of-time insurance. (For example, an accident or health insurance policy and disability benefits received under a "no-fault" automobile policy, etc.).
- Cash public assistance and relief, other than medical assistance for the needy. (For example, cash grants to clients, emergency aid to adults, value of food vouchers received by clients, etc.) Do not include amounts received from the Home Energy Assistance Program (HEAP).
- Nontaxable strike benefits
- The gross amount of pensions and annuities, including railroad retirement benefits;
- All payments received under the Social Security Act and veterans disability pensions reduced by any "Medicare premiums deducted from your benefit" reported on Federal Form SSA-1099, Social Security Benefit Statement.

Household gross income does not include food stamps, medicare, medicaid, scholarships, grants, surplus food, or other relief in kind. It also does not include payments made to veterans under the Federal Veterans' Dioxin and Radiation Exposure Compensation Standards Act because of exposure to herbicides containing dioxin (agent orange), or pursuant to certain agent orange product liability litigation.

Further, household gross income does not include payments made to individuals because of their status as victims of Nazi persecution as defined in federal Public Law 103-286.

A residence is a dwelling that you own or rent, and up to one acre of land around it. It must be located in New York State. If your residence is on more than one acre of land, only the amount of real property taxes or rent paid that applies to the residence and only one acre around it may be used to figure the credit. (If you do not know how much rent or real property tax you paid for the one acre surrounding your residence, contact your local assessor.) Each residence within a multiple dwelling unit may qualify. A condominium, a cooperative or a rental unit within a single dwelling is also a residence.

A trailer or mobile home that is used only for residential purposes is also a residence.

Real property taxes paid are all current, prior, and prepaid real property taxes, special ad valorem levies and assessments levied and paid upon a residence owned or previously owned by a qualified taxpayer (or spouse, if the spouse occupied the residence for at least six months) during the taxable year. You may elect to include real property taxes that are exempted from tax under section 467 (for persons 65 and older) of the Real Property Tax Law (veterans' tax exemption does not qualify). If you do not know this amount, contact your local assessor.

Real property taxes paid also include any real estate taxes allowed (or which would be allowable if the taxpayer had filed return on a cash basis) as a deduction for tenant-stockholders in a cooperative housing corporation under section 216 of the Internal Revenue Code.

If any part of your residence was owned by someone who was not a member of your household, include only the real property taxes paid that apply to the part you and other qualified members of your household own.

If your residence was part of a larger unit, include only the amount of real property taxes paid that can be reasonably applied to your residence.

If you owned and occupied more than one residence during the taxable year, add together the prorated part of real property taxes paid for the period you occupied each residence.

Rent constituting real property taxes paid is 25% of the adjusted rent paid on a New York residence during the taxable year.

Adjusted rent is the rent paid after subtracting any charges for heat, gas, electricity, furnishings or board. If these charges are not separately stated, complete lines 22 through 25 of Form IT-214 to figure 25% of adjusted rent. Do not include any subsidized part of your rental charge in adjusted rent.

If any part of your residence was rented by someone who was not a member of your household, include in line 22 of Form IT-214 only the amount of rent you and members of your household paid.

If you moved from one rented residence to another rented residence during the taxable year, add 25% of adjusted rent paid for each residence.

Which form to file

To claim the real property tax credit, complete Form IT-214, Claim for Real Property Tax Credit, and attach it to Form IT-200 or Form IT-201 (You cannot claim this credit on Fast Form IT-100.) If neither you nor your spouse has to file a New York return but you qualify to claim the credit, just file Form IT-214 to claim your refundable credit.

If you are filing or have filed an original Form IT-214 without attaching it to another return, such as Form IT-200, please enter your daytime telephone number including the area code. This voluntary entry will enable the Tax Department to correct minor errors or omissions by calling you rather than writing or sending back your Form IT-214. You are not required to give your telephone number.

To file an amended Form IT-214, get a blank Form IT-214 for the tax year involved and write *Amended* at the top of the form. Complete the form by entering the corrected information.

If more than one member of your household qualifies for the credit, each must file a separate Form IT-214. See the line 17 instructions for division of the credit. However, if you are married and filing a joint tax return, you must file a joint claim on Form IT-214.

When to file

If you are filing a New York State income tax return, attach Form IT-214 to it. File your New York State income tax return as soon as you can after January 1, 2000, but not later than April 17, 2000 (April 18, 2000, if you file your federal return at the IRS Service Center in Andover, Mass.)

If you don't have to file a New York State income tax return, file Form IT-214 as soon as you can after January 1, 2000.

If you have previously filed Form IT-200 or Form IT-201 without claiming the real property tax credit, you may still be able to claim the credit. To claim the credit, file Form IT-214 as soon as you can, but no later than April 15, 2003.

Filing Form IT-214 for past years

If you did not file Form IT-214 for previous years, you may still be able to receive a real property tax credit for those years. To see if there is still time for you to file Form IT-214, see the table below:

Year	Last Date to File
1996	April 17, 2000
1997	April 16, 2001
1998	April 15, 2002

Line instructions

Print or type the information requested in the name and address box at the top of the front. Enter your name, address, social security number and county of residence as of December 31, 1999. Married taxpayers enter both social security numbers. On the bottom line of the name and address box, enter the address of the New York residence that qualifies you for this credit if it is different from your mailing address. If not, enter the word same on this line.

Filling in your claim form

Please keep your name and address entries within the spaces provided. For example, your first name and middle initial should not go past the vertical line separating them from your last name, and your last name should start to the right of the vertical line. Similarly, your mailing address, ZIP code, etc., should be kept within the boxes provided.

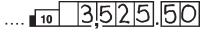
Form IT-214 has been designed to let us use the latest scanning and image-processing equipment. Rectangular boxes and white entry areas have been printed on the form to guide you in making your handwritten entries. This will enable our scanning equipment to more accurately read your return and let us process it more efficiently. Please spend a moment reviewing the method below for making your entries:

- Please print (using a blue or black ballpoint pen; no pencils, please) or type all "X" marks and money amounts in the boxes or spaces provided.
- Do not use dollar signs, commas, decimal points, dashes or any other punctuation marks or symbols. All necessary punctuation has been printed on the form.
- Write your numerals like this:

1234567890 X

- Carefully enter your money amounts so that the whole dollar amount ends immediately to the left of the cents decimal and the cents amount starts immediately to the right of the cents decimal.
- Make your money amount entries in the white areas allowing one numeral for each box.

Example: If your entry for line 10 is \$3,525.50, your money field entry should look like this:



 Leave blank any spaces and boxes that do not apply to you.

Line 5

If you were a resident of a nursing home or if your residence was completely exempted from property taxes in 1999, check the *Yes* box. If not, check the *No* box.

Generally, residents of nursing homes do not qualify for this credit because they share common living facilities. This situation usually disqualifies all residents of a nursing home since they are all considered to be members of one household which usually exceeds the household gross income level of \$18,000 and the average monthly rent level of \$450. If you are a resident of a nursing home and you check the *Yes* box, do **not** file Form IT-214 unless you attach a statement explaining how your household does not exceed these two limitations.

Residents of housing facilities that are completely exempt from paying real property taxes do **not** qualify for this credit. Some examples include, but are not limited to, residents of public housing projects and senior citizen homes. Find out if your residence is completely exempt from paying real property taxes by asking the management of your housing facility. If you check the *Yes* box on line 5, do **not** file Form IT-214.

Line 6

Enter the number of members of your household, including yourself, who are filing a Form IT-214 for 1999. Count a joint claim filed by husband and wife as one Form IT-214. See the instructions for line 17 if more than one member of your household is filing Form IT-214.

Line 7

If any qualified member of your household was 65 or older on December 31, 1999, check the *Yes* box. If not, check the *No* box. Among other conditions (see *Who qualifies*), a household member 65 or older must have paid real property taxes or rent to qualify for this credit. If you checked the *Yes* box on line 7, indicating that you or a member of your household was 65 or older on December 31, 1999, enter the social security number of that person in the box *Qualifying social security number*. Enter *same* if it is your social security number.

Line 8

Check the appropriate box. If you owned your residence for part of the year and rented your residence for part of the year, check the *Own* box.

Complete Schedule A or B and Schedule C on the back of Form IT-214 before continuing with line 9.

Schedule A (homeowners)

Enter on lines 18 and 19 any county, city, town, village or school district taxes and assessments that you and all qualified members of your household paid during 1999 (do not include penalty and interest charges). Persons age 65 or older may enter on line 20 the amount exempted from taxation under section 467 of the Real Property Tax Law (do not include the veterans' tax exemption or the STAR exemption). However, if you choose to make an entry on line 20, your credit, before limitation, will be only 25% (instead of 50%) of your eligible real property taxes. You may want to figure your credit both ways to see which results in the greater credit. Add lines 18 through 20 and enter the total on line 21. Transfer this amount to line 10 on the front of Form IT-214.

Schedule B (renters)

Enter on line 22 the total rent you and all members of your household paid during 1999; do not include any subsidized part of your rental charge. Figure the amounts to be entered on lines 23, 24, and 25. Transfer the amount on line 25 to line 10, on the front of Form IT-214.

If the monthly average of your adjusted rent (line 24) was more than \$450, stop; you do not qualify for this credit.

Schedule C (homeowners and renters)

List the name, social security number and year of birth of everyone, including yourself, who lived in your household in 1999. If you need more space, list additional names on a separate sheet and attach it to Form IT-214. Enter in the boxes on line 26 the total number of household members.

Figure your household gross income by completing lines 27 through 34.

Enter on line 27 the total federal adjusted gross income of you and all members of your household. If you or any members of your household do not have to file a federal return, include the amount that would be included in federal adjusted gross income if a federal return had been required.

Enter on line 28 the total additions to federal adjusted gross income required by section 612(b) of the Tax Law. For a list of these additions, see Publication 22, General Information on New York State's Real Property Tax Credit for Homeowners and Renters, or the instructions for Form IT-201. For Form IT-200 filers, the New York State additions to federal adjusted gross income are shown on Form IT-200, line 9, Public employee 414(h) retirement contributions and line 10, IRC 125 amounts from the New York City flexible benefits program. See instructions for Form IT-200. Include the total of these additions that apply to you and all members of your household, even if a New York State income tax return is not required.

Enter on lines 29 through 33 the total of each type of income you and all members of your household received during 1999 that was not included on lines 27 and 28.

If someone was a member of your household for only part of the taxable year, include on lines 27 through 33 the income he or she received while a member of your household.

Add lines 27 through 33 and enter the total on line 34. Round this amount to the nearest whole dollar and transfer it to line 11 on the front of Form IT-214. If this amount is more than \$18,000, **stop**; you do not qualify for this credit.

Line 9

If you qualify for an exemption from taxation under section 467 of the Real Property Tax Law and elect to enter this exemption on line 20, check the *Yes* box. If not, check the *No* box.

Line 10

Real property taxes paid or 25% of adjusted rent paid

If you owned your residence for all of 1999, enter your real property taxes paid (from line 21) on line 10.

If you rented your residence for all of 1999, enter 25% of your adjusted rent paid (from line 25) on line 10.

If you owned your residence for part of the taxable year and rented your residence for part of the taxable year, add 25% of your adjusted rent paid (from Schedule B) to the prorated part of any charges you list on Schedule A. Enter the total on line 10.

Line 15

If you entered on line 20 any amount of taxes not paid due to the exemption for persons 65 or older (section 467 of the Real Property Tax Law), figure 25% of line 14 and enter the result on line 15. If you did **not** make an entry on line 20, figure 50% of line 14 and enter the result on line 15.

Line 16

Credit limitation

Using the following table, find your credit limitation according to the amount of your household gross income (line 11) and the age of qualified household members (line 7). Be careful to select your limitation from the proper column.

If the amount on line 11 is:			And you Yes on line 7, enter on line 16:	checked No on line 7, enter on line 16:		
\$ * 0	to	1,000	\$375	\$75		
1.001	to	2,000	358	73		
2,001	to	3,000	341	71		
3,001	to	4,000	324	69		
4,001	to	5,000	307	67		
5,001	to	6,000	290	65		
6,001	to	7,000	273	63		
7,001	to	8,000	256	61		
8,001	to	9,000	239	59		
9,001	to	10,000	222	57		
10,001	to	11,000	205	55		
11,001	to	12,000	188	53		
12,001	to	13,000	171	51		
13,001	to	14,000	154	49		
14,001	to	15,000	137	47		
15,001	to	16,000	120	45		
16,001	to	17,000	103	43		
17,001	to	18,000	86	41		

^{*} This may include a negative amount.

Line 17

Real property tax credit

The real property tax credit for your household is the amount on line 15 or line 16 - whichever is less. Enter the lesser amount on line 17.

If more than one member of your household is filing Form IT-214, divide the line 17 amount equally among all filers. You can divide the line 17 amount any way you want if you each agree to the amount of your share and attach a copy of the agreement to your Form IT-214. Enter only your share of the line 17 amount on your Form IT-214 (and on your return if you have to file one).

If you are married and filing a joint Form IT-214, you do not have to divide the credit. However, if you do not want to apply your share of a credit to a debt owed by your spouse, you must also file Form IT-280, Nonobligated Spouse Allocation (see Collection of debts from your refund and Disclaiming of spouse's debt on page 32).

If you are filing a 1999 New York State income tax return, transfer your line 17 amount to Form IT-200, line 36 or Form IT-201, line 59.

Your credit will be subtracted from the amount of tax you owe. Any amount over the tax you owe will be refunded to you.

Sign Form IT-214 and attach it to the return you are filing.

If you pay someone to prepare Form IT-214, the paid preparer must also sign it and fill in the other blanks in the paid preparer's area. If someone prepares Form IT-214 for you and does not charge you, that person should not sign it.

Note to paid preparers – When signing a taxpayer's New York State income tax return, you must use the same identification number that you used on the taxpayer's federal return, either your social security number or your federal preparer tax identification number (PTIN). If you did not prepare a federal income tax return for the taxpayer, you must use your PTIN if you have one; otherwise, use your social security number.

Failure of paid preparers to conform to certain requirements - (see page 13)

If you are not filing a 1999 New York State income tax return, sign and date Form IT-214 and mail it to:

STATE PROCESSING CENTER PO BOX 61000 ALBANY NY 12261-0001

Private Delivery Services (see page 11).

Direct deposit information

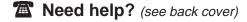
Complete lines 35a through 35c if you want us to deposit your real property tax credit directly into your bank account. Do **not** complete these lines if you are filing Form IT-214 with your New York State income tax return. Instead, complete the lines for direct deposit on the return that you are filing. For more information, see page 32.

Make sure you receive your refund

Every year about 40,000 refund checks are returned to the Tax Department, largely because of mailing address problems. Many of these checks eventually reach their owners after this delay, but many others never do, despite our best efforts.

You can receive your refund check without delay. Please remember these important points:

- We mail the refund to the address shown on the return.
- Don't assume that we already have your correct address. Check it.
- Make sure the address is complete include c/o if necessary, and P.O. Box and apartment numbers, if any.
- If you're moving, notify the U.S. Postal Service of the new address.
- If you use a computer, make sure your software is printing your address properly.
- Make sure everything is legible.
- If someone else is preparing your return, make sure they have your correct address.



Instructions for Form IT-215 — NYS Earned Income Credit

General information

Who qualifies

To qualify for the New York State earned income credit you must:

- have claimed the federal earned income credit for tax year 1999; and
- file (or have filed) a New York State return for 1999.

If you are a resident or part-year resident, you may qualify for a refund of any earned income credit in excess of your New York State tax liability. Nonresidents **do not** qualify for a refund of the New York State earned income credit

How to claim the credit

In order to claim the New York State earned income credit you must:

- complete Form IT-215 using the information from your federal return, worksheets, and, if applicable, the federal return's federal earned income credit line instructions; or
- if you file the IT-100 return, complete the Claim for earned income credit for IT-100 filers on the back of the return.

Filling in your claim form

Form IT-215 for 1999 has been designed to let us use the latest scanning and image-processing equipment. Rectangular boxes and white entry areas have been printed on the form to guide you in making your handwritten entries. This will enable our scanning equipment to read your return more accurately and let us process it more efficiently. Please spend a moment reviewing the method below for making your entries:

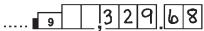
- Please keep your name and address entries within the spaces provided. For example, your first name and middle initial should not go past the vertical line separating them from your last name, and your last name should start to the right of the vertical line. Similarly, your mailing address, ZIP code, etc., should be kept within the boxes provided.
- Please print (using a blue or black ballpoint pen; no pencils, please) or type all "X" marks and money amounts in the boxes or spaces provided.
- Do not use dollar signs, commas, decimal points, dashes or any other punctuation marks or symbols.
- Write your numerals like this:

1234567890 X

Carefully enter your money amounts so that the whole **dollar amount** ends in the box immediately to the **left** of the cents decimal and the **cents amount** starts in the box immediately to the **right** of the cents decimal.

 Make your money amount entries in the boxes allowing one numeral for each area.

Example: If your entry for line 9 is \$329.68, your money field entry should look like:



 Leave blank any spaces and boxes that do not apply to you.

Line instructions for all filers

All resident, nonresident, and part-year resident filers complete lines 1 through 18 as applicable. (Form IT-100 filers - Do not file Form IT-215 unless you have already filed your Form IT-100 for 1999.)

All part-year resident filers must also complete lines 19 through 27.

Line 1 — You must have claimed the federal earned income credit for 1999 in order to claim the New York State earned income credit.

Line 2 — You cannot claim the New York State earned income credit if your investment income is more than \$2,350. For most people, investment income is the total amount of:

- taxable interest (from line 8a of federal Form 1040 or 1040A);
- tax-exempt interest (from line 8b of federal Form 1040 or 1040A);
- ordinary dividends income (from line 9 of federal Form 1040 or 1040A); and
- capital gain net income from line 13 of Form 1040 (if more than zero).

For additional information on what qualifies as investment income, see **federal** Publication 596, *Earned Income Credit*.

Line 3 — File Form IT-215 with your original 1999 New York State income tax return. If you have already filed your original return, you may file Form IT-215 by itself. If you haven't previously filed your income tax return for this year, you must file one with this claim.

Line 4 — If you filed federal schedule EIC, be sure to list the name, relationship, number of months the child lived with you, social security number and year of birth for the **same** children you claimed on the federal schedule.

Caution: To be eligible to claim the New York State earned income credit, you must provide a correct and valid social security number (SSN) for each child listed on line 4.

If you have applied for a social security number by filing federal Form SS-5 with the Social Security Administration, but you have not received it by the April 17, 2000 (April 18, 2000 if you file your federal return at the IRS Service Center in Andover, Mass.), filing deadline, you can either:

- File Form IT-370 requesting an automatic extension of time to file until August 15, 2000. (This extension does not give you any extra time to pay any tax owed. You should pay any New York taxes you expect to owe to avoid interest or penalty charges. For more information, see Form IT-370, Application for Automatic Extension of Time to File for Individuals.) or
- File your return on time without claiming the earned income credit and do not attach Form IT-215. After receiving the SSN, file Form IT-215 and claim the credit.

Be sure to place an **X** in the box under the heading *Person with disability* if your child was born before 1980 and was permanently disabled during any part of 1999. Place an **X** in this box **only** if you put a checkmark in the **Yes** box on your 1999 federal schedule EIC, line 3b.

Line 6 — This amount can be found on the appropriate line of the **federal** return you filed.

Lines 7 and 8 — If you received a taxable scholarship or fellowship that was not reported on a federal Form W-2, or if you were paid an amount as an inmate in a penal institution for work, enter the amount from your federal Form 1040 instructions for lines 59a and 59b, earned income credit computation step 7, item 2 (subtract line.)

Line 9 — Business income or loss, applies only to federal Form 1040 filers. Enter the amount of business income or loss from your federal Form 1040 instructions, Earned Income Credit Worksheet B, line 4a. Do not use a minus sign or brackets to show a loss. Check the appropriate box on line 9 to indicate if the amount reported is a profit or a loss. Be sure to enter your Employer Identification Number (EIN) for your business. If you have income or loss from more than one business, enter the EIN representing your primary business activity. If your primary business activity doesn't have an EIN, use your social security number.

Line 10 — If you are filing New York State Form IT-200, IT-201, or IT-203, you must enter your federal modified adjusted gross income (FMAGI) from the line instructions for the earned income credit for the federal form you filed

- 1040 filers Form 1040 lines 59a and 59b instructions, Step 6, Box A
- 1040A filers Form 1040A lines 37a and 37b instructions, Step 6, Box A
- 1040EZ filers Form 1040EZ lines 8a and 8b instructions.

If you elected to have the Internal Revenue Service figure your federal earned income credit for you, you must use either:

- federal Publication 596, Earned Income Credit to figure your federal modified adjusted gross income, or
- the Modified federal adjusted gross income worksheet provided on the back page of these instructions to figure your federal modified adjusted gross income (even if you are requesting the Tax Department to compute your New York State earned income credit for you).

Federal modified adjusted gross income for most Form IT-200, IT-201 or IT-203 filers is the same as federal adjusted gross income. Federal adjusted gross income is the amount reported on Form IT-200, line 8, Form IT-201, line 18 or Form IT-203, line 18, Federal Amount column. But if you had tax exempt interest, a nontaxable distribution from a pension, annuity, or individual retirement arrangement (IRA), unless rolled over into a similar type of plan during the period allowed for rollovers, or you filed federal Schedule(s) C, C-EZ, D, E, or F, you must use the following worksheet to compute your federal modified adjusted gross income.

Modified federal adjusted gross income worksheet

- Enter any net capital loss claimed on federal Form 1040, Schedule D, line 18. 4 _
- Enter any net loss from an estate or trust claimed on federal Form 1040 Schedule E, line 36. 5 _
- Enter any royalty loss included on federal Form 1040 Schedule E, line 26.
- 7. Enter any net business loss from federal Form 1040,
- 30. Enter any loss determined by combining any rental real estate income or loss included in federal Schedule E, line 26, any partnership or S corporation income or loss claimed on federal Schedule E, line 31, and net farm rental income or loss from federal Schedule E, line 39.

Note: Do not take into account items which are attributable to a trade or business which consists of performance of services by the taxpayer as an employee.......9

- 10. Add lines 7, 8, and 9 10 _
- 11. Multiply line 10 by 75% (.75) 11
- 12. Add lines 1 through 6 and line 11 12

This is your federal modified adjusted gross income. Transfer this amount to Form IT-215, line 10.

Line 11 — This amount can be found on the appropriate line of your federal return. However, if you owe the federal alternative minimum tax, enter the amount of the federal earned income credit, as originally computed in the EIC Worksheet in your federal instructions before any reduction for the alternative minimum tax.

Line 12 — For 1999, the New York State earned income credit is 20% (.20) of the federal earned income credit reduced by any household credit allowed. The rate has already been filled in for you.

Need help? See the phone numbers on the back cover of these instructions.

Line 13 — This amount represents your earned income credit before it has been reduced by the amount of household credit allowed. IT-100 filers stop; the Tax Department will compute your earned income credit for you.

Lines 14 - 16 — Form IT-200 filers, continue with line 14. Form IT-201 or IT-203 filers, complete Worksheet A on the back of the form. Then continue with line 14.

Line 17 — If you are attaching this claim to your original 1999 New York State income tax return and you answered *No* at line 3:

For filing status 1, 2, 4, or 5

- Residents Transfer the line 17 amount to Form IT-200, line 35, or Form IT-201, line 58.
- Nonresidents Transfer the line 17 amount to Form IT-203, line 41.
- Part-year residents Transfer the line 17 amount to Form IT-203, line 41 and continue on line 19.

For filing status ③, Married filing separate return

 The line 17 amount represents both spouses' combined (total) earned income credit. You must complete line 18 and indicate the amount of line 17 that you are claiming.

If you have previously filed your 1999 New York State income tax return and you answered *Yes* at line 3:

For filing status 1, 2, 4, or 5

 Residents, nonresidents, and part-year residents - mail your completed Form IT-215 to:

STATE PROCESSING CENTER PO BOX 61000 ALBANY NY 12261-0001

For filing status ③, Married filing separate return

 The line 17 amount represents both spouses' combined (total) earned income credit. You must complete line 18 and indicate the amount of line 17 that you are claiming.

Line 18 — Complete this line **only** if your filing status is ③, *Married filing separate return*.

If you are attaching this claim to your original return and answered *No* at line 3, show the portion of line 17 that you are claiming as your share of the earned income credit and follow the appropriate instructions below. Remember, while the credit can be split in any manner you and your spouse agree to, the combined amount of both spouses' credits cannot be more than the amount on line 17.

- Residents Transfer the line 18 amount to Form IT-200, line 35, or Form IT-201, line 58.
- Nonresidents Transfer the line 18 amount to Form IT-203, line 41.
- Part-year Residents Transfer the line 18 amount to Form IT-203, line 41 and continue on line 19.

If you have already filed your 1999 New York State income tax return and answered *Yes* at line 3:

 Residents, nonresidents, and part-year residents - Mail your completed Form IT-215 to:

STATE PROCESSING CENTER PO BOX 61000 ALBANY NY 12261-0001

Part-year residents only

Lines 19 through 27 need to be completed only by part-year residents claiming the earned income credit who are filing, or have previously filed, Form IT-203, Nonresident and Part-Year Resident Income Tax Return, for this year. The amounts for these lines can be found on the appropriate lines of the IT-203 or IT-203-ATT, Itemized Deduction, and Other Taxes and Tax Credits, or their instructions.

The earned income credit must first reduce your tax liability to zero before the remaining excess earned income credit is eligible to be refunded. The amount to be refunded will be based on the ratio of resident period income to the combined income from both the resident and nonresident periods.

Line 26 — Divide line 24 by line 25 and carry the result to four decimal places. (Do not enter more than 100% (1.0000) even if your actual result is more than 100%.) If the result is zero percent (0%), you have no remaining excess earned income credit available to be refunded. Do not complete line 27.

Line 27 — If line 26 is greater than 0%, multiply line 23 by line 26. If you answered No at line 3, transfer the line 27 amount to Form IT-203-ATT, line 57 and attach Form IT-215 to your Form IT-203. This amount represents the refundable portion of your part-year resident earned income credit.

If you have previously filed your 1999 New York State income tax return and you answered *Yes* at line 3, mail your completed Form IT-215 to:

STATE PROCESSING CENTER PO BOX 61000 ALBANY NY 12261-0001

A paid preparer must also sign your return.

If you pay someone to prepare your return, the paid preparer must also sign and fill in the other blanks in the paid preparer's area of your return. A person who prepares your return and does not charge you should not fill in the paid preparer's area.

Private delivery services

If you choose, you may use a private delivery service, instead of the U.S. Postal Service, to file your return. However, if, at a later date, you need to establish the date you filed your return, you cannot use the date recorded by a private delivery service unless you used a delivery service that has been designated by the U.S. Secretary of the Treasury or the Commissioner of Taxation and Finance. (Currently designated delivery services are listed in Publication 55, Designated Private Delivery Services. See Need help? below for information on ordering forms and publications.)

A Need help?

Tax information: 1 800 225-5829
Forms and publications: 1 800 462-8100
Refund status: Access our website
or call 1 800 443-3200:

if electronically filed 1 800 353-0708; direct deposit refunds: 1 800 321-3213 From outside the U.S. and outside Canada: (518) 485-6800

Fax-on-demand forms: 1 800 748-3676 Internet access: http://www.tax.state.ny.us Hearing and speech impaired (telecommunications device for the

deaf (TDD) callers only): 1 800 634-2110

Instructions for Form IT-216 — Child and Dependent Care Credit

General information

The New York State child and dependent care credit is a minimum of 20% and as much as 100% of the federal credit, depending on the amount of your New York adjusted gross income.

Who qualifies

If you **qualify** to claim the federal child and dependent care credit, you can **claim** the New York State credit (whether you actually claim the federal credit or not).

If you did not file federal Form 2441, you can still claim the New York State child and dependent care credit on Form IT-216 if **all five** of the following apply.

- Your filing status is Single, Head of household, Qualifying widow(er) with dependent child, or Married filing jointly. However, see special rule for Married persons filing separate federal and NYS returns below.
- The care was provided so you (and your spouse, if you were married) could work or look for work. However, if you did not find a job and have no earned income for the year, you cannot take the credit. If your spouse was a student or disabled, see the line 7 instructions on page 55.
- You (and your spouse, if you were married) paid over half the cost of keeping up your home. The cost includes rent, mortgage interest, real estate taxes, utilities, home repairs, and food eaten at home.
- You and your child (or other qualifying person(s) for whom the care was provided) lived in the same home.
- The person who provided the care was not your spouse or a person whom you can claim as a dependent. If your child provided the care, he or she must have been age 19 or older by the end of 1999.

Married persons filing separate federal and New York State returns

If your filing status is married filing separately and **all** of the following apply, you are considered unmarried for purposes of figuring the child and dependent care credit.

- You lived apart from your spouse during the last 6 months of 1999, and
- the qualifying person lived in your home more than half of 1999, and
- you provided over half the cost of keeping up your home.

If you meet **all** the requirements to be treated as unmarried and meet items 2 through 5 above, you may claim the credit. If you do not meet all the requirements to be treated as unmarried, you **cannot** claim the credit.

Married persons filing joint federal returns, but required to file separate New York returns

If you and your spouse file jointly for federal purposes, but are required to file separate New York returns because one spouse is a resident and the other spouse is either a nonresident or part-year resident, you may still claim the credit. However, the credit must be claimed on the return of the spouse with the lower taxable income (computed without regard to such credit).

Married persons not required to file a federal return

If you and your spouse are not required to file a federal income tax return, the New York State child and dependent care credit is allowed only if you file a joint New York State tax return (Form IT-100, IT-200, IT-201, or IT-203).

How to claim the credit

In addition to the above federal requirements, to claim the New York State child and dependent care credit you must:

- file (or have filed) a New York State return for 1999,
- report the required information about the care provider on line 2 of Form IT-216, and
- complete Form IT-216.

Important terms Qualifying person(s)

A qualifying person is:

- Any child under age 13 whom you can claim as a dependent (but see Exception for children of divorced or separated parents below). If the child turned 13 during the year, the child is a qualifying person for the part of the year he or she was under age 13.
- Your disabled spouse who is not able to care for himself or herself.
- Any disabled person not able to care for himself or herself whom you can claim as a dependent for federal purposes (or could claim as a dependent for federal purposes, except that the person had gross income of \$2,750 or more). If this person is your child, see Exception for children of divorced or separated parents below. To find out who is a dependent, see the instructions for federal Form 1040 or 1040A, line 6c.

Caution: To be a qualifying person, the person **must** have shared the same home with you in 1999.

Exception for children of divorced or separated parents

If you were divorced, legally separated, or lived apart from your spouse during the last 6 months of 1999, you may be able to take the credit even if your child is not your dependent. If your child is not your dependent, he or she is a qualifying person only if **all five** of the following **federal** requirements apply to you:

- You had custody of the child for a longer time in 1999 than the other parent. For the definition of custody, see federal Publication 501, Exemptions, Standard Deduction, and Filing Information.
- 2. One or both of the parents provided over half of the child's support in 1999.
- 3. One or both of the parents had custody of the child for more than half of 1999.
- The child was under age 13 or was disabled and could not care for himself or herself.
- 5. The other parent claims the child as a dependent because
 - as the custodial parent, you signed federal Form 8332, Release of Claim to Exemption for Child of Divorced or Separated Parents, or a similar statement agreeing not to claim the child's exemption for 1999, or
 - your divorce decree or written agreement went into effect before 1985 and it states that the other parent can claim the child as a dependent, and the other parent gave at least \$600 for the child's support in 1999. This rule does not apply if your decree or agreement was changed after 1984 to say that the other parent cannot claim the child as a dependent.

Qualified expenses

These include amounts paid for household services and care of the qualifying person(s) while you worked or looked for work. Child support payments are **not** qualified expenses. Also, expenses reimbursed by a state social service agency are **not** qualified expenses unless you included the reimbursement in your income.

Household services

These are services needed to care for the qualifying person as well as to run the home. They include, for example, the services of a cook, maid, babysitter, housekeeper, or cleaning person if the services were partly for the care of the qualifying person(s). Do not include services of a chauffeur or gardener.

You may also include your share of the employment taxes paid on wages for qualifying child and dependent care services.

Care of the qualifying person

54

Care includes the cost of services for the qualifying person's well-being and protection. It does not include the cost of clothing or entertainment.

You may include the cost of care provided outside your home for your dependent under age 13 or any other qualifying person(s) who regularly spends at least 8 hours a day in your home. If the care was provided by a dependent care center, the center must meet all applicable state and local regulations. A dependent care center is a place that provides care for more than six persons (other than persons who live there) and receives a fee, payment, or grant for providing services for any of those persons, even if the center is not run for profit.

You may include amounts paid for food and schooling **only** if these items are part of the total care and cannot be separated from the total cost. But **do not** include the cost of schooling for a child in the first grade or above. Also, **do not** include any expenses for sending your child to an overnight camp.

Prior year's expenses

If you had qualified expenses for 1998 that you didn't pay until 1999, you may be able to claim these qualified expenses and increase the amount of credit you can take in 1999. For more information, see *Amount of Credit* in **federal** Publication 503, *Child and Dependent Care Expenses*. Also see the instructions for line 11 on the next page.

Earned income

Generally, this is your wages, salaries, tips, and other employee compensation. This is usually the amount shown on federal Form 1040, line 7. But earned income does not include a scholarship or fellowship grant if you did not get a wage and tax statement (federal Form W-2) for it.

Earned income does include certain nontaxable earned income, such as meals and lodging provided for the convenience of your employer. For more information, see federal Publication 503, *Child and Dependent Care Expenses*. However, including nontaxable earned income will only give you a larger credit if your other earned income (and your spouse's other earned income if filing a joint return) is less than the qualified expenses entered on line 5 of Form IT-216.

If you were a statutory employee and are filing Schedule C or C-EZ with your federal return to report income and expenses as a statutory employee, earned income also includes the amount from line 1 of that Schedule C or C-EZ.

If you were self-employed, earned income also includes the amount shown on federal Schedule SE, line 3, minus any deduction you claim on federal Form 1040, line 27. If you use either optional method to figure self-employment tax, subtract any deduction you claim on federal Form 1040, line 27, from the total of the amounts on federal

Schedule SE, Section B, lines 3 and 4b, to figure your earned income.

Note: You must reduce your earned income by any loss from self-employment.

If you are filing a joint federal return, disregard community property laws. If your spouse died in 1999 and had no earned income, see federal Publication 503. If your spouse was a student or disabled in 1999, see the line 7 instructions on the next page.

Filling in your claim form

Form IT-216 is designed to let us use the latest scanning and image-processing equipment. Rectangular boxes have been printed on the form to guide you in making your handwritten entries. This will enable our scanning equipment to read your return more accurately and let us process it more efficiently. Please spend a moment reviewing the method below for making your entries:

- Please keep your name and address entries within the spaces provided. For example, your first name and middle initial should not go past the vertical line separating them from your last name, and your last name should start to the right of the vertical line. Similarly, your mailing address, ZIP code, etc., should be kept within the boxes provided.
- Please print (using a blue or black ballpoint pen; no pencils, please) or type all "X" marks and money amounts in the boxes or spaces provided.
- Do not use dollar signs, commas, decimal points, dashes or any other punctuation marks or symbols.
- Write your numerals like this:

1121314151617181910 X

- Carefully enter your money amounts so that the whole dollar amount ends in the box immediately to the left of the cents decimal and the cents amount starts in the box immediately to the right of the cents decimal.
- Make your money amount entries in the boxes, allowing one numeral for each area.

Example: If your entry for line 5 is \$3,525.50, your money field entry should look like:

.... 5

3,525.50

 Leave blank any spaces and boxes that do not apply to you.

Line instructions (for all filers)

All filers complete lines 1 through 14 as applicable. (Form IT-100 filers - Do not file Form IT-216 unless you have already filed your Form IT-100 for 1999 and did not claim the child and dependent care credit on it.)

Line 1

File Form IT-216 with your original 1999 New York State income tax return. If you have already filed your original return, you may file Form IT-216 by itself. If you haven't previously filed your income tax return for this year, you **must** file one with this claim.

Line 2

Complete columns (A) through (D) for each person or organization that provided the care. If you have more than two providers, list the information on a separate sheet. You can use federal Form W-10, Dependent Care Provider's Identification and Certification, or any other source listed in its instructions to get the information from the care provider. If you do not give correct or complete information, your credit may be disallowed unless you can show you used due diligence (a serious and earnest effort) in trying to get the required information.

You can show **due diligence** to get the information by keeping in your records a federal Form W-10 completed by the care provider. Or you may keep one of the other sources of information listed in the instructions for Form W-10. If the provider does not give you the information, complete the entries you can on line 2 of Form IT-216. For example, enter the provider's name and address. Write *See Attached* in the columns for which you do not have the information. Then, attach an explanation to your Form IT-216 indicating that the care provider did not give you the information you requested.

Columns (A) and (B)

Enter the care provider's name and address. If you were covered by your employer's dependent care plan and your employer furnished the care (either at your workplace or by hiring a care provider), enter your employer's name in column (A). Next, write *See wage and tax statement* in column (B). Then leave columns (C) and (D) blank. If your employer paid a third party (not hired by your employer) on your behalf to provide the care, you must give information on the third party in columns (A) through (D).

Column (C)

If the care provider is an individual, enter his or her social security number (SSN). Otherwise, enter the provider's employer identification number (EIN). If the provider is a tax-exempt organization, write *Tax-Exempt* in column (C).

Column (D)

Enter the total amount you **actually paid** in 1999 to the care provider. Also, include amounts your employer paid to a third party on your behalf. It does not matter when the expenses were incurred. Do not reduce this amount by any reimbursement you received.

Line 3

List the name, qualified expenses paid in 1999, social security number and year of birth for the qualifying person(s) for whom you are claiming the New York State child and dependent care credit.

Caution: To be eligible to claim the New York State child and dependent care credit, you must provide a correct and valid social security number (SSN) for each person listed on your tax return. If the Internal Revenue Service (IRS) has issued you an individual taxpayer identification number (ITIN) because either you or a qualifying person claimed on Form IT-216 is a resident or nonresident alien, enter this ITIN in place of the social security number.

If you have applied for a social security number by filing federal Form SS-5 with the Social Security Administration or you have applied for an ITIN by filing federal Form W-7 with the IRS, but you have not received your SSN or ITIN by the April 17, 2000, filing deadline (April 18, 2000, if you are required to file your federal return at the IRS Service Center in Andover, Mass.), you can either:

- File IT-370 requesting an automatic extension of time to file until August 15, 2000. (This extension does not give you any extra time to pay any tax owed. You should pay any New York taxes you expect to owe to avoid interest or penalty charges. For more information, see Form IT-370, Application for Automatic Extension of Time to File for Individuals.)
- File your return on time without claiming the child and dependent care credit and do not attach Form IT-216. After receiving the SSN, file Form IT-216 and claim the credit.

Also be sure to place an **X** in the box under the heading *Person with disability* if the qualifying person had a disability and was incapable of caring for himself or herself during 1999.

Line 5

Using the filing description below that fits you, enter the amount of your qualified expenses as instructed.

- If you filed federal Form 2441 to claim the federal child and dependent care credit, enter on Form IT-216, line 5, the amount from federal Form 2441, line 3.
- If you filed Form 2441 only to complete Part III because you have dependent care benefits reported in box 10 of your federal Form W-2, enter on Form IT-216, line 5, the amount from line e of Worksheet 1 below.
- If you did not file federal Form 2441 but are completing Form IT-216 to claim the New York State child and dependent care credit, enter the amount of qualifying expenses you incurred and paid in 1998.
 Do not include the following expenses on line 5:
 - Qualified expenses you incurred in 1999 but did not pay until 2000. However, next year you may be able to use these expenses to increase your 2000 credit.
 - Qualified expenses you incurred in 1998 but did not pay until 1999. If you had prior year expenses you did not pay until 1999, see the instructions for line 11 below.

	worksneet 1	
a.	Enter the amount of qualified expenses you incurred and paid in 1999. Do not include on this line any excluded benefits shown on federal Form 2441, line 18	a.
b.	Enter \$2,400 (\$4,800 if two or more qualifying persons)	b.
c.	Enter the amount from federal Form 2441,	

d. Subtract line c from line b. If zero or less, stop. You cannot take the credit. Exception: If you paid prior year (1998) expenses in 1999, see the line 11 instructions below

line 18

e. Enter the smaller of line a or line d here and on Form IT-216, line 5......

For more information, see *Qualified expenses* on the front page.

Line 6

Enter **only your** earned income on line 6 (do not include your spouse's). For more information, see *Earned income* on the previous page.

Line 7

If you are filing your return using filing status ②, Married filing joint return, enter only your spouse's earned income on line 7. If you are using any other filing status, enter the amount from line 6 on line 7.

Spouse who was a student or disabled — Your spouse was a student if he or she was enrolled as a full-time student at a school during any 5 months of 1999. Your spouse was disabled if he or she was not capable of self-care. Figure your spouse's earned income on a monthly basis.

For each month or part of a month your spouse was a student or was disabled, he or she is considered to have worked and earned income. His or her other earned income for each month is considered to be at least \$200 (\$400 if more than one qualifying person was cared for in 1999). If your spouse also worked during that month, use the higher of \$200 (or \$400) or his or her actual earned income for that month. If, in the same month, both you and your spouse were either students or disabled, this rule applies to only one of you for that month.

For any month that your spouse was not disabled or a student, use your spouse's actual earned income if he or she worked during the month.

Line 8

Enter the smallest of line 5, 6, or 7. Federal limitations require you to use the lesser of qualified expenses, your earned income, or your spouse's earned income (if applicable) in the computation of the federal credit.

Line 9

Enter your federal adjusted gross income from federal Form 1040-A, line 18, or federal Form 1040, line 34.

Line 10

Enter on line 10 the appropriate decimal amount for your federal adjusted gross income shown on line 9. If you filed a federal joint tax return, but were allowed to file as *Married filing separately* for New York State income tax purposes, enter the decimal amount shown on the next page that applies to the amount shown on your federal return as federal adjusted gross income.

Line 11

This is your eligible federal child and dependent care credit. If you claimed the child and dependent care credit on your federal return, the amount shown on Form IT-216, line 11, should be the same as the amount shown on federal Form 2441, line 9, before any federal limitation.

If you had qualified expenses for 1998 that you didn't pay until 1999, you may be able to claim these qualified expenses and increase the amount of credit you can take in 1999. If you can take a credit for 1998 expenses paid in 1999, write *PYE* and the amount of the credit you are claiming for prior year expenses on the dotted line next to line 11. Also include this amount in the line 11 amount box. Attach a statement showing how you figured the credit for 1998 expenses.

Line 12

Transfer the amount from line 11 to line 12 and complete the remainder of Form IT-216.

Line 13

For 1999, the New York State child and dependent care credit is a minimum of 20% and as much as 100% of the federal credit, depending on the amount of your New York adjusted gross income. Enter in the space provided your New York adjusted gross income using the following:

- Form IT-200 filers amount from line e of Worksheet 2 below.
- Form IT-201 filers amount from line 31 of Form IT-201.
- Form IT-203 filers amount from line 31 of Form IT-203.

	Worksheet 2 (for IT-200 filers only) —
2	Enter the amount from
a.	Form IT-200, line 11 a
b.	Enter the amount from
	Form IT-200, line 12 b
C.	Enter the amount from
	Form IT-200, line 13 c.
d.	Add lines b and c d.
e.	Subtract line d from line a.
	Enter this amount here
	and on Form IT-216, in the
	New York adjusted gross
	income space e
	•

Use the table on the next page to determine the decimal to be entered on line 13.

New York State child and dependent care credit limitation table

If your No		York ess incom	ne is -	If your N adjusted		York oss incom	ne is -	If your N adjusted		York oss incon	ne is -	If your N adjusted		York oss incom	e is -
Over		But not over	Enter on line 13	Over		But not over	Enter on line 13	Over	ı	But not over	Enter on line 13	Over		But not over	Enter on line 13
\$	_	35,000*	1.000	38,700	_	38,800	0.800	42,500	_	42,600	0.597	46.300	_	46,400	0.395
35,000	_	35,100	0.997	38,800	_	38,900	0.795	42,600	_	42,700	0.592	46,400	_	46,500	0.389
35,100	_	35,200	0.992	38,900	_	39,000	0.789	42,700	_	42,800	0.587	46,500	_	46,600	0.384
35,200	_	35,300	0.987	39,000	_	39,100	0.784	42,800	_	42,900	0.581	46,600	_	46,700	0.379
35,300	_	35,400	0.981	39,100	_	39,200	0.779	42,900	_	43,000	0.576	46,700	_	46,800	0.373
35,400	_	35,500	0.976	39,200	_	39,300	0.773	43,000	_	43,100	0.571	46,800	_	46,900	0.368
35,500	_	35,600	0.971	39,300	_	39,400	0.768	43,100	_	43,200	0.565	46,900	_	47,000	0.363
35,600	_	35,700	0.965	39,400	_	39,500	0.763	43,200	_	43,300	0.560	47,000	_	47,100	0.357
35,700	_	35,800	0.960	39,500	_	39,600	0.757	43,300	_	43,400	0.555	47,100	_	47,200	0.352
35,800	_	35,900	0.955	39,600	_	39,700	0.752	43,400	_	43,500	0.549	47,200	_	47,300	0.347
35,900	_	36,000	0.949	39,700	_	39,800	0.747	43,500	_	43,600	0.544	47,300	_	47,400	0.341
36,000	_	36,100	0.944	39,800	_	39,900	0.741	43,600	_	43,700	0.539	47,400	_	47,500	0.336
36,100	_	36,200	0.939	39,900	_	40,000	0.736	43,700	_	43,800	0.533	47,500	_	47,600	0.331
36,200	_	36,300	0.933	40,000	_	40,100	0.731	43,800	_	43,900	0.528	47,600	_	47,700	0.325
36,300	_	36,400	0.928	40,100	_	40,200	0.725	43,900	_	44,000	0.523	47,700	_	47,800	0.320
36,400	_	36,500	0.923	40,200	_	40,300	0.720	44,000	_	44,100	0.517	47,800	_	47,900	0.315
36,500	_	36,600	0.917	40,300	_	40,400	0.715	44,100	_	44,200	0.512	47,900	_	48,000	0.309
36,600	_	36,700	0.912	40,400	_	40,500	0.709	44,200	_	44,300	0.507	48,000	_	48,100	0.304
36,700	_	36,800	0.907	40,500	_	40,600	0.704	44,300	_	44,400	0.501	48,100	_	48,200	0.299
36,800	_	36,900	0.901	40,600	_	40,700	0.699	44,400	_	44,500	0.496	48,200	_	48,300	0.293
36,900	_	37,000	0.896	40,700	_	40,800	0.693	44,500	_	44,600	0.491	48,300	_	48,400	0.288
37,000	_	37,100	0.891	40,800	_	40,900	0.688	44,600	_	44,700	0.485	48,400	_	48,500	0.283
37,100	_	37,200	0.885	40,900	_	41,000	0.683	44.700	_	44,800	0.480	48,500	_	48,600	0.277
37,200	_	37,300	0.880	41,000	_	41,100	0.677	44,800	_	44,900	0.475	48,600	_	48,700	0.272
37,300	_	37,400	0.875	41,100	_	41,200	0.672	44,900	_	45,000	0.469	48,700	_	48,800	0.267
37,400	_	37,500	0.869	41,200	_	41,300	0.667	45,000	_	45,100	0.464	48.800	_	48,900	0.261
37,500	-	37,600	0.864	41,300	-	41,400	0.661	45,100	-	45,200	0.459	48,900	_	49,000	0.256
37,600	-	37,700	0.859	41,400	_	41,500	0.656	45,200	_	45,300	0.453	49,000	-	49,100	0.251
37,700	-	37,800	0.853	41,500	_	41,600	0.651	45,300	_	45,400	0.448	49,100	_	49,200	0.245
37,800	-	37,900	0.848	41,600	-	41,700	0.645	45,400	-	45,500	0.443	49,200	_	49,300	0.240
37,900	-	38,000	0.843	41,700	-	41,800	0.640	45,500	-	45,600	0.437	49,300	_	49,400	0.235
38,000	-	38,100	0.837	41,800	-	41,900	0.635	45,600	-	45,700	0.432	49,400	_	49,500	0.229
38,100	-	38,200	0.832	41,900	-	42,000	0.629	45,700	-	45,800	0.427	49,500	-	49,600	0.224
38,200	-	38,300	0.827	42,000	-	42,100	0.624	45,800	_	45,900	0.421	49,600	-	49,700	0.219
38,300	-	38,400	0.821	42,100	-	42,200	0.619	45,900	-	46,000	0.416	49,700	-	49,800	0.213
38,400	-	38,500	0.816	42,200	-	42,300	0.613	46,000	-	46,100	0.411	49,800	-	49,900	0.208
38,500	-	38,600	0.811	42,300	-	42,400	0.608	46,100	_	46,200	0.405	49,900	-	49,999	0.203
38,600	-	38,700	0.805	42,400	-	42,500	0.603	46,200	-	46,300	0.400	49,999		No Limit	
	be a		nt up to \$35,		ng z					•		, -		-	

Line 14 — If you are attaching this claim to your original 1999 New York State income tax return and you answered *No* at line 1:

- Residents Transfer the line 14 amount to Form IT-200, line 34, or Form IT-201, line 57.
- Nonresidents Transfer the line 14 amount to Form IT-203, line 39.
- Part-year residents Transfer the line 14 amount to Form IT-203, line 39 and continue on line 15 of Form IT-216.

If you pay someone to prepare your return, the paid preparer must also sign and fill in the other blanks in the paid preparer's area of your return. A person who prepares your return and does not charge you should not fill in the paid preparer's area.

Where to file

If you have previously filed your 1999 New York State income tax return and you answered *Yes* at line 1: mail your completed form to: State Processing Center, PO Box 61000, Albany, NY 12261-0001.

Private delivery services

If you choose, you may use a private delivery service, instead of the U.S. Postal Service, to file your return. However, if, at a later date, you need to establish the date you filed your return, you cannot use the date recorded by a private delivery service unless you used a delivery service that has been designated by the U.S. Secretary of the Treasury or the Commissioner of Taxation and Finance. (Currently designated delivery services are listed in Publication 55, Designated Private Delivery Services. See Need help? on the back page of Form IT-216 for information on ordering forms and publications.) If you use any private delivery service, whether it is a designated service or not, address your return to: State Processing Center, 431C Broadway. Albany NY 12204-4836.

Line instructions for part-year residents only (lines 15-22)

Lines 15 through 22 need to be completed only by part-year residents claiming the New York State child and dependent care credit who are filing, or have previously filed, Form IT-203, Nonresident and Part-Year Resident Income Tax Return, for 1999. The amounts for these lines can be found on the appropriate lines of Form IT-203 or Form IT-203-ATT, Itemized Deduction, and Other Taxes and Tax Credits, or the instructions for Form IT-203.

The New York State child and dependent care credit must first reduce your tax liability to zero before the remaining excess is eligible to be refunded. The amount to be refunded will be based on the ratio of resident period income to the combined income from both the resident and nonresident periods.

Line 21– Divide line 19 by line 20 and carry the result to four decimal places. Do not enter more than 100% (1.0000) even if your actual result is more than 100%. If the result is zero percent (0%), you have no remaining excess child care credit available to be refunded. Do not complete line 22.

Line 22 – If line 21 is greater than 0%, multiply line 18 by line 21 and enter the result on line 22. If you answered No at line 1, transfer the line 22 amount to Form IT-203-ATT, line 56 and attach Form IT-216 to your Form IT-203-ATT. This amount represents the refundable portion of your part-year resident child and dependent care credit.

See Where to file and Private delivery services above.



Based on Taxable Income - line 35 of Form IT-201

(or line 18 of Form IT-200)

Example: Mr. and Mrs. Jones are filing a joint return. Their taxable income on line 35 of Form IT-201 is \$38,275. First, they find the 38,250 - 38,300 income line. Next, they find the column for Married filing jointly and read down the column. The amount shown where the income line and filing status column meet is \$1,844. This is the tax amount they must write on line 36 of Form IT-201.

At least	But less than	Single or Married filing separately Your New	Married filing jointly * York State	Head of a house-hold
38,200	38,250	2,221	1,841	2,055
38,250	38,300	2,225	1,844	2,059
38,300	38,350	2,228	1,847	2,062
38,350	38,400	2,232	1,850	2,066

Important: If your New York adjusted gross income (line 31 of Form IT-201) is more than \$100,000, you must complete either "Tax computation worksheet 1" or "worksheet 2" on page 25 of these instructions.

If line 3 (taxabl income	е	And	you are -		If line 3 (taxable income	е	And	you are -		If line 3 (taxable income	е	And y	you are -	
At least	But less than	Single or Married filing separately	Married filing jointly *	Head of a house- hold	At least	But less than	Single or Married filing separately	Married filing jointly	Head of a house- hold	At least	But less than	Single or Married filing separately	Married filing jointly *	Head of a house- hold
		Your New		e tax is:										
\$0 13	\$13 25	\$0 1	\$0 1	\$0 1	2,00	00	Your New	York Stat	e tax is:	4,00	00	Your New	York Stat	e tax is:
25	50	2	2	2	2,000	2,050	81	81	81	4,000	4,050	161	161	161
50	100	3	3	3	2,050	2,100	83	83	83	4,050	4,100	163	163	163
100	150	5	5	5	2,100	2,150	85	85	85	4,100	4,150	165	165	165
150	200	7	7	7	2,150	2,200	87	87	87	4,150	4,200	167	167	167
200	250	9	9	9	2,200	2,250	89	89	89	4,200	4,250	169	169	169
250	300	11	11	11	2,250	2,300	91	91	91	4,250	4,300	171	171	171
300	350	13	13	13	2,300	2,350	93	93	93	4,300	4,350	173	173	173
350	400	15	15	15	2,350	2,400	95	95	95	4,350	4,400	175	175	175
400	450	17	17	17	2,400	2,450	97	97	97	4,400	4,450	177	177	177
450	500	19	19	19	2,450	2,500	99	99	99	4,450	4,500	179	179	179
500	550	21	21	21	2,500	2,550	101	101	101	4,500	4,550	181	181	181
550	600	23	23	23	2,550	2,600	103	103	103	4,550	4,600	183	183	183
600	650	25	25	25	2,600	2,650	105	105	105	4,600	4,650	185	185	185
650	700	27	27	27	2,650	2,700	107	107	107	4,650	4,700	187	187	187
700	750	29	29	29	2,700	2,750	109	109	109	4,700	4,750	189	189	189
750	800	31	31	31	2,750	2,800	111	111	111	4,750	4,800	191	191	191
800	850	33	33	33	2,800	2,850	113	113	113	4,800	4,850	193	193	193
850	900	35	35	35	2,850	2,900	115	115	115	4,850	4,900	195	195	195
900	950	37	37	37	2,900	2,950	117	117	117	4,900	4,950	197	197	197
950	1,000	39	39	39	2,950	3,000	119	119	119	4,950	5,000	199	199	199
1,0	000	Your New	York Stat	e tax is:	3,0	00	Your New	/ York Stat	e tax is:	5,0	00	Your New	York Stat	e tax is:
1,000	1,050	41	41	41	3,000	3,050	121	121	121	5,000	5,050	201	201	201
1,050	1,100	43	43	43	3,050	3,100	123	123	123	5,050	5,100	203	203	203
1,100	1,150	45	45	45	3,100	3,150	125	125	125	5,100	5,150	205	205	205
1,150	1,200	47	47	47	3,150	3,200	127	127	127	5,150	5,200	207	207	207
1,200	1,250	49	49	49	3,200	3,250	129	129	129	5,200	5,250	209	209	209
1,250	1,300	51	51	51	3,250	3,300	131	131	131	5,250	5,300	211	211	211
1,300	1,350	53	53	53	3,300	3,350	133	133	133	5,300	5,350	213	213	213
1,350	1,400	55	55	55	3,350	3,400	135	135	135	5,350	5,400	215	215	215
1,400	1,450	57	57	57	3,400	3,450	137	137	137	5,400	5,450	217	217	217
1,450	1,500	59	59	59	3,450	3,500	139	139	139	5,450	5,500	219	219	219
1,500	1,550	61	61	61	3,500	3,550	141	141	141	5,500	5,550	221	221	221
1,550	1,600	63	63	63	3,550	3,600	143	143	143	5,550	5,600	223	223	223
1,600	1,650	65	65	65	3,600	3,650	145	145	145	5,600	5,650	225	225	225
1,650	1,700	67	67	67	3,650	3,700	147	147	147	5,650	5,700	227	227	227
1,700	1,750	69	69	69	3,700	3,750	149	149	149	5,700	5,750	229	229	229
1,750	1,800	71	71	71	3,750	3,800	151	151	151	5,750	5,800	231	231	231
1,800	1,850	73	73	73	3,800	3,850	153	153	153	5,800	5,850	233	233	233
1,850	1,900	75	75	75	3,850	3,900	155	155	155	5,850	5,900	235	235	235
1,900	1,950	77	77	77	3,900	3,950	157	157	157	5,900	5,950	237	237	237
1,950	2,000	79	79	79	3,950	4,000	159	159	159	5,950	6,000	239	239	239



If line 35	5	- \$14,999 And y	ou are -		If line 3	5	And y	ou are -		If line 3	9	And y	ou are -	
At least	But less than	Single or Married filing separately	Married filing jointly *	Head of a house- hold	At least) is - But less than	Single or Married filing separately	Married filing jointly *	Head of a house- hold	At least) is - But less than	Single or Married filing separately	Married filing jointly *	Head of a house- hold
6,	000	Your New	York Stat	e tax is:	9,	000	Your New	York State	e tax is:	12,	000	Your New	York State	tax is:
6,000	6,050	241	241	241	9,000	9,050	366	361	361	12,000	12,050	509	481	486
6,050	6,100	243	243	243	9,050	9,100	368	363	363	12,050	12,100	511	483	488
6,100	6,150	245	245	245	9,100	9,150	371	365	365	12,100	12,150	514	485	491
6,150	6,200	247	247	247	9,150	9,200	373	367	367	12,150	12,200	517	487	493
6,200	6,250	249	249	249	9,200	9,250	375	369	369	12,200	12,250	519	489	495
6,250	6,300	251	251	251	9,250	9,300	377	371	371	12,250	12,300	522	491	497
6,300	6,350	253	253	253	9,300	9,350	380	373	373	12,300	12,350	525	493	500
6,350	6,400	255	255	255	9,350	9,400	382	375	375	12,350	12,400	527	495	502
6,400	6,450	257	257	257	9,400	9,450	384	377	377	12,400	12,450	530	497	504
6,450	6,500	259	259	259	9,450	9,500	386	379	379	12,450	12,500	532	499	506
6,500	6,550	261	261	261	9,500	9,550	389	381	381	12,500	12,550	535	501	509
6,550	6,600	263	263	263	9,550	9,600	391	383	383	12,550	12,600	538	503	511
6,600	6,650	265	265	265	9,600	9,650	393	385	385	12,600	12,650	540	505	513
6,650	6,700	267	267	267	9,650	9,700	395	387	387	12,650	12,700	543	507	515
6,700	6,750	269	269	269	9,700	9,750	398	389	389	12,700	12,750	546	509	518
6,750	6,800	271	271	271	9,750	9,800	400	391	391	12,750	12,800	548	511	520
6,800	6,850	273	273	273	9,800	9,850	402	393	393	12,800	12,850	551	513	522
6,850	6,900	275	275	275	9,850	9,900	404	395	395	12,850	12,900	553	515	524
6,900	6,950	277	277	277	9,900	9,950	407	397	397	12,900	12,950	556	517	527
6,950	7,000	279	279	279	9,950	10,000	409	399	399	12,950	13,000	559	519	529
7,	000	Your New	York Stat	e tax is:	10,	000	Your New	York State	e tax is:	13,	000	Your New	York Stat	e tax is:
7,000	7,050	281	281	281	10,000	10,050	411	401	401	13,000	13,050	561	521	531
7,050	7,100	283	283	283	10,050	10,100	413	403	403	13,050	13,100	564	523	533
7,100	7,150	285	285	285	10,100	10,150	416	405	405	13,100	13,150	567	525	536
7,150	7,200	287	287	287	10,150	10,200	418	407	407	13,150	13,200	570	527	538
7,200	7,250	289	289	289	10,200	10,250	420	409	409	13,200	13,250	573	529	540
7,250	7,300	291	291	291	10,250	10,300	422	411	411	13,250	13,300	576	531	542
7,300	7,350	293	293	293	10,300	10,350	425	413	413	13,300	13,350	579	533	545
7,350	7,400	295	295	295	10,350	10,400	427	415	415	13,350	13,400	582	535	547
7,400	7,450	297	297	297	10,400	10,450	429	417	417	13,400	13,450	585	537	549
7,450	7,500	299	299	299	10,450	10,500	431	419	419	13,450	13,500	588	539	551
7,500	7,550	301	301	301	10,500	10,550	434	421	421	13,500	13,550	591	541	554
7,550	7,600	303	303	303	10,550	10,600	436	423	423	13,550	13,600	594	543	556
7,600	7,650	305	305	305	10,600	10,650	438	425	425	13,600	13,650	597	545	558
7,650	7,700	307	307	307	10,650	10,700	440	427	427	13,650	13,700	600	547	560
7,700	7,750	309	309	309	10,700	10,750	443	429	429	13,700	13,750	603	549	563
7,750	7,800	311	311	311	10,750	10,800	445	431	431	13,750	13,800	606	551	565
7,800	7,850	313	313	313	10,800	10,850	447	433	433	13,800	13,850	609	553	567
7,850	7,900	315	315	315	10,850	10,900	449	435	435	13,850	13,900	612	555	569
7,900	7,950	317	317	317	10,900	10,950	452	437	437	13,900	13,950	615	557	572
7,950	8,000	319	319	319	10,950	11,000	454	439	439	13,950	14,000	618	559	574
8,	000	Your New	York Stat	e tax is:	11,	000	Your New	York Stat	e tax is:	14,	000	Your New	York Stat	e tax is:
8,000	8,050	321	321	321		11,050	456	441	441	14,000	14,050	620	561	576
8,050	8,100	323	323	323		11,100	459	443	443	14,050	14,100	623	563	578
8,100	8,150	326	325	325		11,150	462	445	446	14,100	14,150	626	565	581
8,150	8,200	328	327	327		11,200	464	447	448	14,150	14,200	629	567	583
8,200	8,250	330	329	329	11,200	11,250	467	449	450	14,200	14,250	632	569	585
8,250	8,300	332	331	331	11,250	11,300	469	451	452	14,250	14,300	635	571	587
8,300	8,350	335	333	333	11,300	11,350	472	453	455	14,300	14,350	638	573	590
8,350	8,400	337	335	335	11,350	11,400	475	455	457	14,350	14,400	641	575	592
8,400	8,450	339	337	337	11,400	11,450	477	457	459	14,400	14,450	644	577	594
8,450	8,500	341	339	339	11,450	11,500	480	459	461	14,450	14,500	647	579	596
8,500	8,550	344	341	341	11,500	11,550	483	461	464	14,500	14,550	650	581	599
8,550	8,600	346	343	343	11,550	11,600	485	463	466	14,550	14,600	653	583	601
8,600	8,650	348	345	345	11,600	11,650	488	465	468	14,600	14,650	656	585	603
8,650	8,700	350	347	347	11,650	11,700	490	467	470	14,650	14,700	659	587	605
8,700	8,750	353	349	349	11,700	11,750	493	469	473	14,700	14,750	662	589	608
8,750	8,800	355	351	351	11,750	11,800	496	471	475	14,750	14,800	665	591	610
8,800	8,850	357	353	353	11,800	11,850	498	473	477	14,800	14,850	668	593	612
8,850	8,900	359	355	355	11,850	11,900	501	475	479	14,850	14,900	671	595	614
8,900	8,950	362	357	357	11,900	11,950	504	477	482	14,900	14,950	674	597	617
8,950	9,000	364	359	359	11,950	12,000	506	479	484	14,950	15,000	677	599	619



					1999	New	York Stat	етахта	bie			\$15,000 - \$	23,999	59
If line 3 (taxable income	9	And y	ou are -		If line 3 (taxable income	•	And y	ou are -		If line 3 (taxable income	€	And y	ou are -	
At least	But less than	Single or Married filing separately	Married filing jointly *	Head of a house- hold	At least	But less than	Single or Married filing separately	Married filing jointly *	Head of a house- hold	At least	But less than	Single or Married filing separately	Married filing jointly *	Head of a house- hold
15,	000	Your New	York Stat	e tax is:	18,	000	Your New	/ York Stat	e tax is:	21,	000	Your New	York Stat	e tax is:
15,000	15,050	679	601	621	18,000	18,050	856	731	785	21,000	21,050	1,043	866	962
15,050	15,100	682	603	624	18,050	18,100	859	733	788	21,050	21,100	1,047	868	965
15,100	15,150	685	605	627	18,100	18,150	862	736	791	21,100	21,150	1,050	871	968
15,150	15,200	688	607	629	18,150	18,200	865	738	794	21,150	21,200	1,053	873	971
15,200	15,250	691	609	632	18,200	18,250	868	740	797	21,200	21,250	1,057	875	974
15,250	15,300	694	611	634	18,250	18,300	871	742	800	21,250	21,300	1,060	877	977
15,300	15,350	697	613	637	18,300	18,350	874	745	803	21,300	21,350	1,064	880	980
15,350	15,400	700	615	640	18,350	18,400	877	747	806	21,350	21,400	1,067	882	983
15,400	15,450	703	617	642	18,400	18,450	880	749	809	21,400	21,450	1,071	884	986
15,450	15,500	706	619	645	18,450	18,500	883	751	812	21,450	21,500	1,074	886	989
15,500	15,550	709	621	648	18,500	18,550	886	754	815	21,500	21,550	1,077	889	992
15,550	15,600	712	623	650	18,550	18,600	889	756	818	21,550	21,600	1,081	891	995
15,600	15,650	715	625	653	18,600	18,650	892	758	821	21,600	21,650	1,084	893	998
15,650	15,700	718	627	655	18,650	18,700	895	760	824	21,650	21,700	1,088	895	1,001
15,700	15,750	721	629	658	18,700	18,750	898	763	827	21,700	21,750	1,091	898	1,004
15,750	15,800	724	631	661	18,750	18,800	901	765	830	21,750	21,800	1,095	900	1,007
15,800	15,850	727	633	663	18,800	18,850	904	767	833	21,800	21,850	1,098	902	1,010
15,850	15,900	730	635	666	18,850	18,900	907	769	836	21,850	21,900	1,101	904	1,013
15,900	15,950	733	637	669	18,900	18,950	910	772	839	21,900	21,950	1,105	907	1,016
15,950	16,000	736	639	671	18,950	19,000	913	774	842	21,950	22,000	1,108	909	1,019
16,	000	Your New	York Stat	e tax is:	19,	000	Your New	/ York Stat	e tax is:	22,	000	Your New	York Stat	e tax is:
16,000	16,050	738	641	674	19,000	19,050	915	776	844	22,000	22,050	1,112	911	1,021
16,050	16,100	741	643	676	19,050	19,100	918	778	847	22,050	22,100	1,115	914	1,024
16,100	16,150	744	646	679	19,100	19,150	921	781	850	22,100	22,150	1,119	917	1,027
16,150	16,200	747	648	682	19,150	19,200	924	783	853	22,150	22,200	1,122	919	1,030
16,200	16,250	750	650	684	19,200	19,250	927	785	856	22,200	22,250	1,125	922	1,033
16,250	16,300	753	652	687	19,250	19,300	930	787	859	22,250	22,300	1,129	924	1,036
16,300	16,350	756	655	690	19,300	19,350	933	790	862	22,300	22,350	1,132	927	1,039
16,350	16,400	759	657	692	19,350	19,400	936	792	865	22,350	22,400	1,136	930	1,042
16,400	16,450	762	659	695	19,400	19,450	939	794	868	22,400	22,450	1,139	932	1,045
16,450	16,500	765	661	697	19,450	19,500	942	796	871	22,450	22,500	1,143	935	1,048
16,500	16,550	768	664	700	19,500	19,550	945	799	874	22,500	22,550	1,146	938	1,051
16,550	16,600	771	666	703	19,550	19,600	948	801	877	22,550	22,600	1,149	940	1,054
16,600	16,650	774	668	705	19,600	19,650	951	803	880	22,600	22,650	1,153	943	1,057
16,650	16,700	777	670	708	19,650	19,700	954	805	883	22,650	22,700	1,156	945	1,060
16,700	16,750	780	673	711	19,700	19,750	957	808	886	22,700	22,750	1,160	948	1,063
16,750	16,800	783	675	713	19,750	19,800	960	810	889	22,750	22,800	1,163	951	1,066
16,900	16,850	786	677	716	19,800	19,850	963	812	892	22,800	22,850	1,167	953	1,069
	16,900	789	679	718	19,850	19,900	966	814	895	22,850	22,900	1,170	956	1,072
	16,950	792	682	721	19,900	19,950	969	817	898	22,900	22,950	1,173	959	1,075
	17,000	795	684	724	19,950	20,000	972	819	901	22,950	23,000	1,177	961	1,078
17,	000	Your New	York Stat	e tax is:	20,	000	Your New	/ York Stat	e tax is:	23,	000	Your New	York Stat	e tax is:
17,050 17,100	17,050 17,100 17,150 17,200	797 800 803 806	686 688 691 693	726 729 732 735	20,000 20,050 20,100 20,150	20,050 20,100 20,150 20,200	975 978 982 985	821 823 826 828	903 906 909 912	23,000 23,050 23,100 23,150	23,050 23,100 23,150 23,200	1,180 1,184 1,187 1,190	964 966 969 972	1,080 1,083 1,086 1,089
17,300	17,250	809	695	738	20,200	20,250	988	830	915	23,200	23,250	1,194	974	1,092
	17,300	812	697	741	20,250	20,300	992	832	918	23,250	23,300	1,197	977	1,095
	17,350	815	700	744	20,300	20,350	995	835	921	23,300	23,350	1,201	980	1,098
	17,400	818	702	747	20,350	20,400	999	837	924	23,350	23,400	1,204	982	1,101
17,450 17,500	17,450 17,500 17,550 17,600	821 824 827 830	704 706 709 711	750 753 756 759	20,400 20,450 20,500 20,550	20,450 20,500 20,550 20,600	1,002 1,006 1,009 1,012	839 841 844 846	927 930 933 936	23,400 23,450 23,500 23,550	23,450 23,500 23,550 23,600	1,208 1,211 1,214 1,218	985 987 990 993	1,104 1,107 1,110 1,113
17,650 17,700	17,650 17,700 17,750 17,800	833 836 839 842	713 715 718 720	762 765 768 771	20,600 20,650 20,700 20,750	20,650 20,700 20,750 20,800	1,016 1,019 1,023 1,026	848 850 853 855	939 942 945 948	23,600 23,650 23,700 23,750	23,650 23,700 23,750 23,800	1,221 1,225 1,228 1,232	995 998 1,001 1,003	1,116 1,119 1,122 1,125
17,900	17,850	845	722	774	20,800	20,850	1,030	857	951	23,800	23,850	1,235	1,006	1,128
	17,900	848	724	777	20,850	20,900	1,033	859	954	23,850	23,900	1,238	1,008	1,131
	17,950	851	727	780	20,900	20,950	1,036	862	957	23,900	23,950	1,242	1,011	1,134
	18,000	854	729	783	20,950	21,000	1,040	864	960	23,950	24,000	1,245	1,014	1,137



If line 35 (taxable income) is -	And y	ou are -		If line 3 (taxable	•	And y	ou are -		If line 35 (taxable income)	•	And ye	ou are -		
At	But less	Single or Married filing separately	Married filing jointly	Head of a house- hold	At least	But less than	Single or Married filing separately	Married filing jointly	Head of a house- hold	At least	But less than	Single or Married filing separately	Married filing jointly *	Head of a house- hold
24,	000	Your New	/ York Stat	e tax is:	27,	000	Your New	York Stat	e tax is:	30,0	000	Your New	York Stat	e tax is:
24,050 24,100	24,100 24,150	1,249 1,252 1,256 1,259	1,016 1,019 1,022 1,024	1,139 1,142 1,145 1,148	27,000 27,050 27,100 27,150	27,050 27,100 27,150 27,200	1,454 1,458 1,461 1,464	1,180 1,183 1,186 1,189	1,316 1,319 1,322 1,325	30,000 30,050 30,100 30,150	30,050 30,100 30,150 30,200	1,660 1,663 1,667 1,670	1,357 1,360 1,363 1,366	1,494 1,497 1,501 1,504
24,250 24,300 24,350	24,300 24,350 24,400	1,262 1,266 1,269 1,273	1,027 1,029 1,032 1,035	1,151 1,154 1,157 1,160	27,200 27,250 27,300 27,350	27,250 27,300 27,350 27,400	1,468 1,471 1,475 1,478	1,192 1,195 1,198 1,201	1,328 1,331 1,334 1,337	30,200 30,250 30,300 30,350	30,250 30,300 30,350 30,400	1,673 1,677 1,680 1,684	1,369 1,372 1,375 1,378	1,507 1,511 1,514 1,518
24,450 24,500 24,550	24,500 24,550 24,600	1,276 1,280 1,283 1,286	1,037 1,040 1,043 1,045	1,163 1,166 1,169 1,172	27,400 27,450 27,500 27,550	27,450 27,500 27,550 27,600	1,482 1,485 1,488 1,492	1,204 1,207 1,210 1,213	1,340 1,343 1,346 1,349	30,400 30,450 30,500 30,550	30,450 30,500 30,550 30,600	1,687 1,691 1,694 1,697	1,381 1,384 1,387 1,390	1,521 1,525 1,528 1,531
24,650 24,700	24,700 24,750	1,290 1,293 1,297 1,300	1,048 1,050 1,053 1,056	1,175 1,178 1,181 1,184	27,600 27,650 27,700 27,750	27,650 27,700 27,750 27,800	1,495 1,499 1,502 1,506	1,216 1,219 1,222 1,225	1,352 1,355 1,358 1,361	30,600 30,650 30,700 30,750	30,650 30,700 30,750 30,800	1,701 1,704 1,708 1,711	1,393 1,396 1,399 1,402	1,535 1,538 1,542 1,545
24,850 24,900	24,900 24,950	1,304 1,307 1,310 1,314	1,058 1,061 1,064 1,066	1,187 1,190 1,193 1,196	27,800 27,850 27,900 27,950	27,850 27,900 27,950 28,000	1,509 1,512 1,516 1,519	1,228 1,231 1,234 1,237	1,364 1,367 1,370 1,373	30,800 30,850 30,900 30,950	30,850 30,900 30,950 31,000	1,715 1,718 1,721 1,725	1,405 1,408 1,411 1,414	1,549 1,552 1,555 1,559
25,	000	Your New	/ York Stat	e tax is:	28,	000	Your New	/ York Stat	e tax is:	31,0	000	Your New	York Stat	e tax is:
25,050 25,100	25,100 25,150	1,317 1,321 1,324 1,327	1,069 1,071 1,074 1,077	1,198 1,201 1,204 1,207	28,000 28,050 28,100 28,150	28,050 28,100 28,150 28,200	1,523 1,526 1,530 1,533	1,239 1,242 1,245 1,248	1,375 1,378 1,381 1,384	31,000 31,050 31,100 31,150	31,050 31,100 31,150 31,200	1,728 1,732 1,735 1,738	1,416 1,419 1,422 1,425	1,562 1,566 1,569 1,572
25,250 25,300	25,300 25,350	1,331 1,334 1,338 1,341	1,079 1,082 1,085 1,087	1,210 1,213 1,216 1,219	28,200 28,250 28,300 28,350	28,250 28,300 28,350 28,400	1,536 1,540 1,543 1,547	1,251 1,254 1,257 1,260	1,387 1,390 1,393 1,396	31,200 31,250 31,300 31,350	31,250 31,300 31,350 31,400	1,742 1,745 1,749 1,752	1,428 1,431 1,434 1,437	1,576 1,579 1,583 1,586
25,450 25,500	25,500 25,550	1,345 1,348 1,351 1,355	1,090 1,092 1,095 1,098	1,222 1,225 1,228 1,231	28,400 28,450 28,500 28,550	28,450 28,500 28,550 28,600	1,550 1,554 1,557 1,560	1,263 1,266 1,269 1,272	1,399 1,402 1,405 1,408	31,400 31,450 31,500 31,550	31,450 31,500 31,550 31,600	1,756 1,759 1,762 1,766	1,440 1,443 1,446 1,449	1,590 1,593 1,596 1,600
25,650 25,700	25,700 25,750	1,358 1,362 1,365 1,369	1,100 1,103 1,106 1,108	1,234 1,237 1,240 1,243	28,600 28,650 28,700 28,750	28,650 28,700 28,750 28,800	1,564 1,567 1,571 1,574	1,275 1,278 1,281 1,284	1,411 1,414 1,417 1,420	31,600 31,650 31,700 31,750	31,650 31,700 31,750 31,800	1,769 1,773 1,776 1,780	1,452 1,455 1,458 1,461	1,603 1,607 1,610 1,614
25,850 25,900	25,900 25,950	1,372 1,375 1,379 1,382	1,111 1,113 1,116 1,119	1,246 1,249 1,252 1,255	28,800 28,850 28,900 28,950	28,850 28,900 28,950 29,000	1,578 1,581 1,584 1,588	1,287 1,290 1,293 1,296	1,423 1,426 1,429 1,432	31,800 31,850 31,900 31,950	31,850 31,900 31,950 32,000	1,783 1,786 1,790 1,793	1,464 1,467 1,470 1,473	1,617 1,620 1,624 1,627
26,	000	Your New	/ York Stat	e tax is:	29,	000	Your New	/ York Stat	e tax is:	32,0	000	Your New	York Stat	e tax is:
26,050 26,100	26,100 26,150	1,386 1,389 1,393 1,396	1,121 1,124 1,127 1,130	1,257 1,260 1,263 1,266	29,000 29,050 29,100 29,150	29,050 29,100 29,150 29,200	1,591 1,595 1,598 1,601	1,298 1,301 1,304 1,307	1,434 1,437 1,440 1,443	32,000 32,050 32,100 32,150	32,050 32,100 32,150 32,200	1,797 1,800 1,804 1,807	1,475 1,478 1,481 1,484	1,631 1,634 1,638 1,641
		1,399 1,403 1,406 1,410	1,133 1,136 1,139 1,142	1,269 1,272 1,275 1,278	29,200 29,250 29,300 29,350	29,250 29,300 29,350 29,400	1,605 1,608 1,612 1,615	1,310 1,313 1,316 1,319	1,446 1,449 1,452 1,455	32,200 32,250 32,300 32,350	32,250 32,300 32,350 32,400	1,810 1,814 1,817 1,821	1,487 1,490 1,493 1,496	1,644 1,648 1,651 1,655
26,400 26,450 26,500 26,550	26,450 26,500 26,550 26,600	1,413 1,417 1,420 1,423	1,145 1,148 1,151 1,154	1,281 1,284 1,287 1,290	29,400 29,450 29,500 29,550	29,450 29,500 29,550 29,600	1,619 1,622 1,625 1,629	1,322 1,325 1,328 1,331	1,458 1,461 1,464 1,467	32,400 32,450 32,500 32,550	32,450 32,500 32,550 32,600	1,824 1,828 1,831 1,834	1,499 1,502 1,505 1,508	1,658 1,662 1,665 1,668
26,600 26,650 26,700 26,750	26,650 26,700 26,750 26,800	1,427 1,430 1,434 1,437	1,157 1,160 1,163 1,166	1,293 1,296 1,299 1,302	29,600 29,650 29,700 29,750	29,650 29,700 29,750 29,800	1,632 1,636 1,639 1,643	1,334 1,337 1,340 1,343	1,470 1,473 1,476 1,479	32,600 32,650 32,700 32,750	32,650 32,700 32,750 32,800	1,838 1,841 1,845 1,848	1,511 1,514 1,517 1,520	1,672 1,675 1,679 1,682
26,800 26,850 26,900 26,950	26,850 26,900 26,950	1,441 1,444 1,447 1,451	1,169 1,172 1,175 1,178	1,305 1,308 1,311 1,314	29,800 29,850 29,900 29,950	29,850 29,900 29,950 30,000	1,646 1,649 1,653 1,656	1,346 1,349 1,352 1,355	1,482 1,485 1,488 1,491	32,800 32,850 32,900 32,950	32,850 32,900 32,950 33,000	1,852 1,855 1,858 1,862	1,523 1,526 1,529 1,532	1,686 1,689 1,692 1,696



					1999) New	York Stat	е тах та	bie			\$33,000 - \$	641,999	61
If line 3 (taxable income	е	And y	ou are -		If line 3 (taxable income	•	And y	ou are -		If line 35 (taxable income)	•	And y	ou are -	
At least	But less than	Single or Married filing separately	Married filing jointly *	Head of a house- hold	At least	But less than	Single or Married filing separately	Married filing jointly *	Head of a house- hold	At least	But less than	Single or Married filing separately	Married filing jointly *	Head of a house- hold
33,	000	Your New	York Stat	e tax is:	36,	000	Your New	York Stat	e tax is:	39,0	000	Your New	York Stat	e tax is:
33,000	33,050	1,865	1,534	1,699	36,000	36,050	2,071	1,711	1,905	39,000	39,050	2,276	1,888	2,110
33,050	33,100	1,869	1,537	1,703	36,050	36,100	2,074	1,714	1,908	39,050	39,100	2,280	1,891	2,114
33,100	33,150	1,872	1,540	1,706	36,100	36,150	2,078	1,717	1,912	39,100	39,150	2,283	1,894	2,117
33,150	33,200	1,875	1,543	1,709	36,150	36,200	2,081	1,720	1,915	39,150	39,200	2,286	1,897	2,120
33,200	33,250	1,879	1,546	1,713	36,200	36,250	2,084	1,723	1,918	39,200	39,250	2,290	1,900	2,124
33,250	33,300	1,882	1,549	1,716	36,250	36,300	2,088	1,726	1,922	39,250	39,300	2,293	1,903	2,127
33,300	33,350	1,886	1,552	1,720	36,300	36,350	2,091	1,729	1,925	39,300	39,350	2,297	1,906	2,131
33,350	33,400	1,889	1,555	1,723	36,350	36,400	2,095	1,732	1,929	39,350	39,400	2,300	1,909	2,134
33,400	33,450	1,893	1,558	1,727	36,400	36,450	2,098	1,735	1,932	39,400	39,450	2,304	1,912	2,138
33,450	33,500	1,896	1,561	1,730	36,450	36,500	2,102	1,738	1,936	39,450	39,500	2,307	1,915	2,141
33,500	33,550	1,899	1,564	1,733	36,500	36,550	2,105	1,741	1,939	39,500	39,550	2,310	1,918	2,144
33,550	33,600	1,903	1,567	1,737	36,550	36,600	2,108	1,744	1,942	39,550	39,600	2,314	1,921	2,148
33,600	33,650	1,906	1,570	1,740	36,600	36,650	2,112	1,747	1,946	39,600	39,650	2,317	1,924	2,151
33,650	33,700	1,910	1,573	1,744	36,650	36,700	2,115	1,750	1,949	39,650	39,700	2,321	1,927	2,155
33,700	33,750	1,913	1,576	1,747	36,700	36,750	2,119	1,753	1,953	39,700	39,750	2,324	1,930	2,158
33,750	33,800	1,917	1,579	1,751	36,750	36,800	2,122	1,756	1,956	39,750	39,800	2,328	1,933	2,162
33,800	33,850	1,920	1,582	1,754	36,800	36,850	2,126	1,759	1,960	39,800	39,850	2,331	1,936	2,165
33,850	33,900	1,923	1,585	1,757	36,850	36,900	2,129	1,762	1,963	39,850	39,900	2,334	1,939	2,168
33,900	33,950	1,927	1,588	1,761	36,900	36,950	2,132	1,765	1,966	39,900	39,950	2,338	1,942	2,172
33,950	34,000	1,930	1,591	1,764	36,950	37,000	2,136	1,768	1,970	39,950	40,000	2,341	1,945	2,175
34,	000	Your New	York Stat	e tax is:	37,	000	Your New	York Stat	e tax is:	40,0	000	Your New	York Stat	e tax is:
34,000	34,050	1,934	1,593	1,768	37,000	37,050	2,139	1,770	1,973	40,000	40,050	2,345	1,948	2,179
34,050	34,100	1,937	1,596	1,771	37,050	37,100	2,143	1,773	1,977	40,050	40,100	2,348	1,951	2,182
34,100	34,150	1,941	1,599	1,775	37,100	37,150	2,146	1,776	1,980	40,100	40,150	2,352	1,955	2,186
34,150	34,200	1,944	1,602	1,778	37,150	37,200	2,149	1,779	1,983	40,150	40,200	2,355	1,958	2,189
34,200	34,250	1,947	1,605	1,781	37,200	37,250	2,153	1,782	1,987	40,200	40,250	2,358	1,961	2,192
34,250	34,300	1,951	1,608	1,785	37,250	37,300	2,156	1,785	1,990	40,250	40,300	2,362	1,965	2,196
34,300	34,350	1,954	1,611	1,788	37,300	37,350	2,160	1,788	1,994	40,300	40,350	2,365	1,968	2,199
34,350	34,400	1,958	1,614	1,792	37,350	37,400	2,163	1,791	1,997	40,350	40,400	2,369	1,972	2,203
34,400	34,450	1,961	1,617	1,795	37,400	37,450	2,167	1,794	2,001	40,400	40,450	2,372	1,975	2,206
34,450	34,500	1,965	1,620	1,799	37,450	37,500	2,170	1,797	2,004	40,450	40,500	2,376	1,979	2,210
34,500	34,550	1,968	1,623	1,802	37,500	37,550	2,173	1,800	2,007	40,500	40,550	2,379	1,982	2,213
34,550	34,600	1,971	1,626	1,805	37,550	37,600	2,177	1,803	2,011	40,550	40,600	2,382	1,985	2,216
34,600	34,700	1,975	1,629	1,809	37,600	37,650	2,180	1,806	2,014	40,600	40,650	2,386	1,989	2,220
34,650		1,978	1,632	1,812	37,650	37,700	2,184	1,809	2,018	40,650	40,700	2,389	1,992	2,223
34,700		1,982	1,635	1,816	37,700	37,750	2,187	1,812	2,021	40,700	40,750	2,393	1,996	2,227
34,750		1,985	1,638	1,819	37,750	37,800	2,191	1,815	2,025	40,750	40,800	2,396	1,999	2,230
34,800	34,950	1,989	1,641	1,823	37,800	37,850	2,194	1,818	2,028	40,800	40,850	2,400	2,003	2,234
34,850		1,992	1,644	1,826	37,850	37,900	2,197	1,821	2,031	40,850	40,900	2,403	2,006	2,237
34,900		1,995	1,647	1,829	37,900	37,950	2,201	1,824	2,035	40,900	40,950	2,406	2,009	2,240
34,950		1,999	1,650	1,833	37,950	38,000	2,204	1,827	2,038	40,950	41,000	2,410	2,013	2,244
35,	000	Your New	York Stat	e tax is:	38,	000	Your New	York Stat	e tax is:	41,0	000	Your New	York Stat	e tax is:
35,000 35,050 35,100 35,150	35,100 35,150	2,002 2,006 2,009 2,012	1,652 1,655 1,658 1,661	1,836 1,840 1,843 1,846	38,000 38,050 38,100 38,150	38,050 38,100 38,150 38,200	2,208 2,211 2,215 2,218	1,829 1,832 1,835 1,838	2,042 2,045 2,049 2,052	41,000 41,050 41,100 41,150	41,050 41,100 41,150 41,200	2,413 2,417 2,420 2,423	2,016 2,020 2,023 2,026	2,247 2,251 2,254 2,257
35,200	35,350	2,016	1,664	1,850	38,200	38,250	2,221	1,841	2,055	41,200	41,250	2,427	2,030	2,261
35,250		2,019	1,667	1,853	38,250	38,300	2,225	1,844	2,059	41,250	41,300	2,430	2,033	2,264
35,300		2,023	1,670	1,857	38,300	38,350	2,228	1,847	2,062	41,300	41,350	2,434	2,037	2,268
35,350		2,026	1,673	1,860	38,350	38,400	2,232	1,850	2,066	41,350	41,400	2,437	2,040	2,271
35,400	35,550	2,030	1,676	1,864	38,400	38,450	2,235	1,853	2,069	41,400	41,450	2,441	2,044	2,275
35,450		2,033	1,679	1,867	38,450	38,500	2,239	1,856	2,073	41,450	41,500	2,444	2,047	2,278
35,500		2,036	1,682	1,870	38,500	38,550	2,242	1,859	2,076	41,500	41,550	2,447	2,050	2,281
35,550		2,040	1,685	1,874	38,550	38,600	2,245	1,862	2,079	41,550	41,600	2,451	2,054	2,285
35,600	35,750	2,043	1,688	1,877	38,600	38,650	2,249	1,865	2,083	41,600	41,650	2,454	2,057	2,288
35,650		2,047	1,691	1,881	38,650	38,700	2,252	1,868	2,086	41,650	41,700	2,458	2,061	2,292
35,700		2,050	1,694	1,884	38,700	38,750	2,256	1,871	2,090	41,700	41,750	2,461	2,064	2,295
35,750		2,054	1,697	1,888	38,750	38,800	2,259	1,874	2,093	41,750	41,800	2,465	2,068	2,299
35,800	35,850	2,057	1,700	1,891	38,800	38,850	2,263	1,877	2,097	41,800	41,850	2,468	2,071	2,302
35,850	35,900	2,060	1,703	1,894	38,850	38,900	2,266	1,880	2,100	41,850	41,900	2,471	2,074	2,305
35,900	35,950	2,064	1,706	1,898	38,900	38,950	2,269	1,883	2,103	41,900	41,950	2,475	2,078	2,309
35,950	36,000	2,067	1,709	1,901	38,950	39,000	2,273	1,886	2,107	41,950	42,000	2,478	2,081	2,312
* Thio		nust also he	uood by	o au alifuir	· · · · · · · · · · · · · · · · · · ·	/or\	ı			•		continu	ed on nex	4 5 5 6 5



62	\$42,000) - \$50,999			1999	New	York Stat	е тах та	bie					—
If line 3 (taxable income	е	And y	ou are -		If line 3 (taxable income	•	And y	ou are -		If line 3 (taxable income	•	And ye	ou are -	
At least	But less than	Single or Married filing separately	Married filing jointly *	Head of a house- hold	At least	But less than	Single or Married filing separately	Married filing jointly *	Head of a house- hold	At least	But less than	Single or Married filing separately	Married filing jointly *	Head of a house- hold
42,	000	Your New	York Stat	e tax is:	45,	000	Your New	York Stat	e tax is:	48,	000	Your New	York Stat	e tax is:
42,000	42,050	2,482	2,085	2,316	45,000	45,050	2,687	2,290	2,521	48,000	48,050	2,893	2,496	2,727
42,050	42,100	2,485	2,088	2,319	45,050	45,100	2,691	2,294	2,525	48,050	48,100	2,896	2,499	2,730
42,100	42,150	2,489	2,092	2,323	45,100	45,150	2,694	2,297	2,528	48,100	48,150	2,900	2,503	2,734
42,150	42,200	2,492	2,095	2,326	45,150	45,200	2,697	2,300	2,531	48,150	48,200	2,903	2,506	2,737
42,200	42,250	2,495	2,098	2,329	45,200	45,250	2,701	2,304	2,535	48,200	48,250	2,906	2,509	2,740
42,250	42,300	2,499	2,102	2,333	45,250	45,300	2,704	2,307	2,538	48,250	48,300	2,910	2,513	2,744
42,300	42,350	2,502	2,105	2,336	45,300	45,350	2,708	2,311	2,542	48,300	48,350	2,913	2,516	2,747
42,350	42,400	2,506	2,109	2,340	45,350	45,400	2,711	2,314	2,545	48,350	48,400	2,917	2,520	2,751
42,400	42,450	2,509	2,112	2,343	45,400	45,450	2,715	2,318	2,549	48,400	48,450	2,920	2,523	2,754
42,450	42,500	2,513	2,116	2,347	45,450	45,500	2,718	2,321	2,552	48,450	48,500	2,924	2,527	2,758
42,500	42,550	2,516	2,119	2,350	45,500	45,550	2,721	2,324	2,555	48,500	48,550	2,927	2,530	2,761
42,550	42,600	2,519	2,122	2,353	45,550	45,600	2,725	2,328	2,559	48,550	48,600	2,930	2,533	2,764
42,600	42,650	2,523	2,126	2,357	45,600	45,650	2,728	2,331	2,562	48,600	48,650	2,934	2,537	2,768
42,650	42,700	2,526	2,129	2,360	45,650	45,700	2,732	2,335	2,566	48,650	48,700	2,937	2,540	2,771
42,700	42,750	2,530	2,133	2,364	45,700	45,750	2,735	2,338	2,569	48,700	48,750	2,941	2,544	2,775
42,750	42,800	2,533	2,136	2,367	45,750	45,800	2,739	2,342	2,573	48,750	48,800	2,944	2,547	2,778
42,800	42,850	2,537	2,140	2,371	45,800	45,850	2,742	2,345	2,576	48,800	48,850	2,948	2,551	2,782
42,850	42,900	2,540	2,143	2,374	45,850	45,900	2,745	2,348	2,579	48,850	48,900	2,951	2,554	2,785
42,900	42,950	2,543	2,146	2,377	45,900	45,950	2,749	2,352	2,583	48,900	48,950	2,954	2,557	2,788
42,950	43,000	2,547	2,150	2,381	45,950	46,000	2,752	2,355	2,586	48,950	49,000	2,958	2,561	2,792
43,	000	Your New	York Stat	e tax is:	46,	000	Your New	York Stat	e tax is:	49,	000	Your New	York Stat	e tax is:
43,000	43,050	2,550	2,153	2,384	46,000	46,050	2,756	2,359	2,590	49,000	49,050	2,961	2,564	2,795
43,050	43,100	2,554	2,157	2,388	46,050	46,100	2,759	2,362	2,593	49,050	49,100	2,965	2,568	2,799
43,100	43,150	2,557	2,160	2,391	46,100	46,150	2,763	2,366	2,597	49,100	49,150	2,968	2,571	2,802
43,150	43,200	2,560	2,163	2,394	46,150	46,200	2,766	2,369	2,600	49,150	49,200	2,971	2,574	2,805
43,200	43,250	2,564	2,167	2,398	46,200	46,250	2,769	2,372	2,603	49,200	49,250	2,975	2,578	2,809
43,250	43,300	2,567	2,170	2,401	46,250	46,300	2,773	2,376	2,607	49,250	49,300	2,978	2,581	2,812
43,300	43,350	2,571	2,174	2,405	46,300	46,350	2,776	2,379	2,610	49,300	49,350	2,982	2,585	2,816
43,350	43,400	2,574	2,177	2,408	46,350	46,400	2,780	2,383	2,614	49,350	49,400	2,985	2,588	2,819
43,400	43,450	2,578	2,181	2,412	46,400	46,450	2,783	2,386	2,617	49,400	49,450	2,989	2,592	2,823
43,450	43,500	2,581	2,184	2,415	46,450	46,500	2,787	2,390	2,621	49,450	49,500	2,992	2,595	2,826
43,500	43,550	2,584	2,187	2,418	46,500	46,550	2,790	2,393	2,624	49,500	49,550	2,995	2,598	2,829
43,550	43,600	2,588	2,191	2,422	46,550	46,600	2,793	2,396	2,627	49,550	49,600	2,999	2,602	2,833
43,600		2,591	2,194	2,425	46,600	46,650	2,797	2,400	2,631	49,600	49,650	3,002	2,605	2,836
43,650		2,595	2,198	2,429	46,650	46,700	2,800	2,403	2,634	49,650	49,700	3,006	2,609	2,840
43,700		2,598	2,201	2,432	46,700	46,750	2,804	2,407	2,638	49,700	49,750	3,009	2,612	2,843
43,750		2,602	2,205	2,436	46,750	46,800	2,807	2,410	2,641	49,750	49,800	3,013	2,616	2,847
43,800		2,605	2,208	2,439	46,800	46,850	2,811	2,414	2,645	49,800	49,850	3,016	2,619	2,850
43,850		2,608	2,211	2,442	46,850	46,900	2,814	2,417	2,648	49,850	49,900	3,019	2,622	2,853
43,900		2,612	2,215	2,446	46,900	46,950	2,817	2,420	2,651	49,900	49,950	3,023	2,626	2,857
43,950		2,615	2,218	2,449	46,950	47,000	2,821	2,424	2,655	49,950	50,000	3,026	2,629	2,860
44,	000	Your New	York Stat	e tax is:	47,	000	Your New	York Stat	e tax is:	50,	000	Your New	York Stat	e tax is:
44,000	44,050	2,619	2,222	2,453	47,000	47,050	2,824	2,427	2,658	50,000	50,050	3,030	2,633	2,864
44,050	44,100	2,622	2,225	2,456	47,050	47,100	2,828	2,431	2,662	50,050	50,100	3,033	2,636	2,867
44,100	44,150	2,626	2,229	2,460	47,100	47,150	2,831	2,434	2,665	50,100	50,150	3,037	2,640	2,871
44,150	44,200	2,629	2,232	2,463	47,150	47,200	2,834	2,437	2,668	50,150	50,200	3,040	2,643	2,874
44,200	44,250	2,632	2,235	2,466	47,200	47,250	2,838	2,441	2,672	50,200	50,250	3,043	2,646	2,877
44,250	44,300	2,636	2,239	2,470	47,250	47,300	2,841	2,444	2,675	50,250	50,300	3,047	2,650	2,881
44,300	44,350	2,639	2,242	2,473	47,300	47,350	2,845	2,448	2,679	50,300	50,350	3,050	2,653	2,884
44,350	44,400	2,643	2,246	2,477	47,350	47,400	2,848	2,451	2,682	50,350	50,400	3,054	2,657	2,888
44,400	44,450	2,646	2,249	2,480	47,400	47,450	2,852	2,455	2,686	50,400	50,450	3,057	2,660	2,891
44,450	44,500	2,650	2,253	2,484	47,450	47,500	2,855	2,458	2,689	50,450	50,500	3,061	2,664	2,895
44,500	44,550	2,653	2,256	2,487	47,500	47,550	2,858	2,461	2,692	50,500	50,550	3,064	2,667	2,898
44,550	44,600	2,656	2,259	2,490	47,550	47,600	2,862	2,465	2,696	50,550	50,600	3,067	2,670	2,901
44,600 44,650 44,700 44,750	44,650 44,700	2,660 2,663 2,667 2,670	2,263 2,266 2,270 2,273	2,494 2,497 2,501 2,504	47,600 47,650 47,700 47,750	47,650 47,700 47,750 47,800	2,865 2,869 2,872 2,876	2,468 2,472 2,475 2,479	2,699 2,703 2,706 2,710	50,600 50,650 50,700 50,750	50,650 50,700 50,750 50,800	3,071 3,074 3,078 3,081	2,674 2,677 2,681 2,684	2,905 2,908 2,912 2,915
44,800 44,850 44,900	44,850 44,900 44,950 45,000	2,674 2,677 2,680 2,684	2,277 2,280 2,283 2,287	2,508 2,511 2,514 2,518	47,800 47,850 47,900 47,950	47,850 47,900 47,950 48,000	2,879 2,882 2,886 2,889	2,482 2,485 2,489 2,492	2,713 2,716 2,720 2,723	50,800 50,850 50,900 50,950	50,850 50,900 50,950 51,000	3,085 3,088 3,091 3,095	2,688 2,691 2,694 2,698	2,919 2,922 2,925 2,929



4					1999	New	York Stat	етахта	bie			\$51,000 - \$	59,999	63
If line 3 (taxable income	е	And y	ou are -		If line 3 (taxable income	9	And y	ou are -		If line 3: (taxable income	•	And ye	ou are -	
At least	But less than	Single or Married filing separately	Married filing jointly *	Head of a house- hold	At least	But less than	Single or Married filing separately	Married filing jointly *	Head of a house- hold	At least	But less than	Single or Married filing separately	Married filing jointly *	Head of a house- hold
51,	000	Your New	York Stat	e tax is:	54,	000	Your New	/ York Stat	e tax is:	57,	000	Your New	York Stat	e tax is:
51,000	51,050	3,098	2,701	2,932	54,000	54,050	3,304	2,907	3,138	57,000	57,050	3,509	3,112	3,343
51,050	51,100	3,102	2,705	2,936	54,050	54,100	3,307	2,910	3,141	57,050	57,100	3,513	3,116	3,347
51,100	51,150	3,105	2,708	2,939	54,100	54,150	3,311	2,914	3,145	57,100	57,150	3,516	3,119	3,350
51,150	51,200	3,108	2,711	2,942	54,150	54,200	3,314	2,917	3,148	57,150	57,200	3,519	3,122	3,353
51,200	51,250	3,112	2,715	2,946	54,200	54,250	3,317	2,920	3,151	57,200	57,250	3,523	3,126	3,357
51,250	51,300	3,115	2,718	2,949	54,250	54,300	3,321	2,924	3,155	57,250	57,300	3,526	3,129	3,360
51,300	51,350	3,119	2,722	2,953	54,300	54,350	3,324	2,927	3,158	57,300	57,350	3,530	3,133	3,364
51,350	51,400	3,122	2,725	2,956	54,350	54,400	3,328	2,931	3,162	57,350	57,400	3,533	3,136	3,367
51,400	51,450	3,126	2,729	2,960	54,400	54,450	3,331	2,934	3,165	57,400	57,450	3,537	3,140	3,371
51,450	51,500	3,129	2,732	2,963	54,450	54,500	3,335	2,938	3,169	57,450	57,500	3,540	3,143	3,374
51,500	51,550	3,132	2,735	2,966	54,500	54,550	3,338	2,941	3,172	57,500	57,550	3,543	3,146	3,377
51,550	51,600	3,136	2,739	2,970	54,550	54,600	3,341	2,944	3,175	57,550	57,600	3,547	3,150	3,381
51,600	51,650	3,139	2,742	2,973	54,600	54,650	3,345	2,948	3,179	57,600	57,650	3,550	3,153	3,384
51,650	51,700	3,143	2,746	2,977	54,650	54,700	3,348	2,951	3,182	57,650	57,700	3,554	3,157	3,388
51,700	51,750	3,146	2,749	2,980	54,700	54,750	3,352	2,955	3,186	57,700	57,750	3,557	3,160	3,391
51,750	51,800	3,150	2,753	2,984	54,750	54,800	3,355	2,958	3,189	57,750	57,800	3,561	3,164	3,395
51,800	51,850	3,153	2,756	2,987	54,800	54,850	3,359	2,962	3,193	57,800	57,850	3,564	3,167	3,398
51,850	51,900	3,156	2,759	2,990	54,850	54,900	3,362	2,965	3,196	57,850	57,900	3,567	3,170	3,401
51,900	51,950	3,160	2,763	2,994	54,900	54,950	3,365	2,968	3,199	57,900	57,950	3,571	3,174	3,405
51,950	52,000	3,163	2,766	2,997	54,950	55,000	3,369	2,972	3,203	57,950	58,000	3,574	3,177	3,408
52,	000	Your New	York Stat	e tax is:	55	,000	Your New	/ York Stat	e tax is:	58,	000	Your New	York Stat	e tax is:
52,000	52,050	3,167	2,770	3,001	55,000	55,050	3,372	2,975	3,206	58,000	58,050	3,578	3,181	3,412
52,050	52,100	3,170	2,773	3,004	55,050	55,100	3,376	2,979	3,210	58,050	58,100	3,581	3,184	3,415
52,100	52,150	3,174	2,777	3,008	55,100	55,150	3,379	2,982	3,213	58,100	58,150	3,585	3,188	3,419
52,150	52,200	3,177	2,780	3,011	55,150	55,200	3,382	2,985	3,216	58,150	58,200	3,588	3,191	3,422
52,200	52,250	3,180	2,783	3,014	55,200	55,250	3,386	2,989	3,220	58,200	58,250	3,591	3,194	3,425
52,250	52,300	3,184	2,787	3,018	55,250	55,300	3,389	2,992	3,223	58,250	58,300	3,595	3,198	3,429
52,300	52,350	3,187	2,790	3,021	55,300	55,350	3,393	2,996	3,227	58,300	58,350	3,598	3,201	3,432
52,350	52,400	3,191	2,794	3,025	55,350	55,400	3,396	2,999	3,230	58,350	58,400	3,602	3,205	3,436
52,400	52,450	3,194	2,797	3,028	55,400	55,450	3,400	3,003	3,234	58,400	58,450	3,605	3,208	3,439
52,450	52,500	3,198	2,801	3,032	55,450	55,500	3,403	3,006	3,237	58,450	58,500	3,609	3,212	3,443
52,500	52,550	3,201	2,804	3,035	55,500	55,550	3,406	3,009	3,240	58,500	58,550	3,612	3,215	3,446
52,550	52,600	3,204	2,807	3,038	55,550	55,600	3,410	3,013	3,244	58,550	58,600	3,615	3,218	3,449
52,600		3,208	2,811	3,042	55,600	55,650	3,413	3,016	3,247	58,600	58,650	3,619	3,222	3,453
52,650		3,211	2,814	3,045	55,650	55,700	3,417	3,020	3,251	58,650	58,700	3,622	3,225	3,456
52,700		3,215	2,818	3,049	55,700	55,750	3,420	3,023	3,254	58,700	58,750	3,626	3,229	3,460
52,750		3,218	2,821	3,052	55,750	55,800	3,424	3,027	3,258	58,750	58,800	3,629	3,232	3,463
52,800	52,950	3,222	2,825	3,056	55,800	55,850	3,427	3,030	3,261	58,800	58,850	3,633	3,236	3,467
52,850		3,225	2,828	3,059	55,850	55,900	3,430	3,033	3,264	58,850	58,900	3,636	3,239	3,470
52,900		3,228	2,831	3,062	55,900	55,950	3,434	3,037	3,268	58,900	58,950	3,639	3,242	3,473
52,950		3,232	2,835	3,066	55,950	56,000	3,437	3,040	3,271	58,950	59,000	3,643	3,246	3,477
53,	000	Your New	York Stat	e tax is:	56,	000	Your New	/ York Stat	e tax is:	59,	000	Your New	York Stat	e tax is:
53,000 53,050 53,100 53,150	53,100 53,150	3,235 3,239 3,242 3,245	2,838 2,842 2,845 2,848	3,069 3,073 3,076 3,079	56,000 56,050 56,100 56,150	56,050 56,100 56,150 56,200	3,441 3,444 3,448 3,451	3,044 3,047 3,051 3,054	3,275 3,278 3,282 3,285	59,000 59,050 59,100 59,150	59,050 59,100 59,150 59,200	3,646 3,650 3,653 3,656	3,249 3,253 3,256 3,259	3,480 3,484 3,487 3,490
53,200	53,250	3,249	2,852	3,083	56,200	56,250	3,454	3,057	3,288	59,200	59,250	3,660	3,263	3,494
53,250	53,300	3,252	2,855	3,086	56,250	56,300	3,458	3,061	3,292	59,250	59,300	3,663	3,266	3,497
53,300	53,350	3,256	2,859	3,090	56,300	56,350	3,461	3,064	3,295	59,300	59,350	3,667	3,270	3,501
53,350	53,400	3,259	2,862	3,093	56,350	56,400	3,465	3,068	3,299	59,350	59,400	3,670	3,273	3,504
53,400	53,450	3,263	2,866	3,097	56,400	56,450	3,468	3,071	3,302	59,400	59,450	3,674	3,277	3,508
53,450	53,500	3,266	2,869	3,100	56,450	56,500	3,472	3,075	3,306	59,450	59,500	3,677	3,280	3,511
53,500	53,550	3,269	2,872	3,103	56,500	56,550	3,475	3,078	3,309	59,500	59,550	3,680	3,283	3,514
53,550	53,600	3,273	2,876	3,107	56,550	56,600	3,478	3,081	3,312	59,550	59,600	3,684	3,287	3,518
53,600	53,650	3,276	2,879	3,110	56,600	56,650	3,482	3,085	3,316	59,600	59,650	3,687	3,290	3,521
53,650	53,700	3,280	2,883	3,114	56,650	56,700	3,485	3,088	3,319	59,650	59,700	3,691	3,294	3,525
53,700	53,750	3,283	2,886	3,117	56,700	56,750	3,489	3,092	3,323	59,700	59,750	3,694	3,297	3,528
53,750	53,800	3,287	2,890	3,121	56,750	56,800	3,492	3,095	3,326	59,750	59,800	3,698	3,301	3,532
53,800 53,850 53,900 53,950	53,850 53,900 53,950	3,290 3,293 3,297 3,300	2,893 2,896 2,900 2,903	3,124 3,127 3,131 3,134	56,800 56,850 56,900 56,950	56,850 56,900 56,950 57,000	3,496 3,499 3,502 3,506	3,099 3,102 3,105 3,109	3,330 3,333 3,336 3,340	59,800 59,850 59,900 59,950	59,850 59,900 59,950 60,000	3,701 3,704 3,708 3,711	3,304 3,307 3,311 3,314	3,535 3,538 3,542 3,545



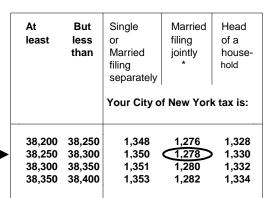
64	\$60,0	00 Ŧ			1999	New	York Stat	етахта	ible					<u> </u>
If line 35 (taxable income)		And y	ou are -		If line 3 (taxable income	е	And y	ou are -		If line 3 (taxable income	•	And y	ou are -	
At least	But less than	Single or Married filing separately	Married filing jointly *	Head of a house- hold	At least	But less than	Single or Married filing separately	Married filing jointly *	Head of a house- hold	At least	But less than	Single or Married filing separately	Married filing jointly *	Head of a house- hold
60,0	000	Your New	York Stat	e tax is:	62,	000	Your New	/ York Stat	te tax is:	64,	000	Your New	/ York Stat	e tax is:
60,050 60,100	60,050 60,100 60,150 60,200	3,715 3,718 3,722 3,725	3,318 3,321 3,325 3,328	3,549 3,552 3,556 3,559	62,000 62,050 62,100 62,150	62,150	3,852 3,855 3,859 3,862	3,455 3,458 3,462 3,465	3,686 3,689 3,693 3,696	64,000 64,050 64,100 64,150	64,050 64,100 64,150 64,200	3,989 3,992 3,996 3,999	3,592 3,595 3,599 3,602	3,823 3,826 3,830 3,833
60,250 60,300	60,250 60,300 60,350 60,400	3,728 3,732 3,735 3,739	3,331 3,335 3,338 3,342	3,562 3,566 3,569 3,573	62,200 62,250 62,300 62,350	62,250 62,300 62,350 62,400	3,865 3,869 3,872 3,876	3,468 3,472 3,475 3,479	3,699 3,703 3,706 3,710	64,200 64,250 64,300 64,350	64,250 64,300 64,350 64,400	4,002 4,006 4,009 4,013	3,605 3,609 3,612 3,616	3,836 3,840 3,843 3,847
60,450 60,500	60,450 60,500 60,550 60,600	3,742 3,746 3,749 3,752	3,345 3,349 3,352 3,355	3,576 3,580 3,583 3,586	62,400 62,450 62,500 62,550	62,550	3,879 3,883 3,886 3,889	3,482 3,486 3,489 3,492	3,713 3,717 3,720 3,723	64,400 64,450 64,500 64,550	64,450 64,500 64,550 64,600	4,016 4,020 4,023 4,026	3,619 3,623 3,626 3,629	3,850 3,854 3,857 3,860
60,650 60,700	60,650 60,700 60,750 60,800	3,756 3,759 3,763 3,766	3,359 3,362 3,366 3,369	3,590 3,593 3,597 3,600	62,600 62,650 62,700 62,750	62,650 62,700 62,750 62,800	3,893 3,896 3,900 3,903	3,496 3,499 3,503 3,506	3,727 3,730 3,734 3,737	64,600 64,650 64,700 64,750	64,650 64,700 64,750 64,800	4,030 4,033 4,037 4,040	3,633 3,636 3,640 3,643	3,864 3,867 3,871 3,874
60,850	60,850 60,900 60,950 61,000	3,770 3,773 3,776 3,780	3,373 3,376 3,379 3,383	3,604 3,607 3,610 3,614		62,850 62,900 62,950 63,000	3,907 3,910 3,913 3,917	3,510 3,513 3,516 3,520	3,741 3,744 3,747 3,751	64,800 64,850 64,900 64,950	64,850 64,900 64,950 65,000	4,044 4,047 4,050 4,054	3,647 3,650 3,653 3,657	3,878 3,881 3,884 3,888
61,0	00	Your New	York Stat	e tax is:	63,	000	Your New	/ York Stat	te tax is:	\$65,00	00 or m	ore**		
61,050 61,100	61,050 61,100 61,150 61,200	3,783 3,787 3,790 3,793	3,386 3,390 3,393 3,396	3,617 3,621 3,624 3,627	63,000 63,050 63,100 63,150	63,050 63,100 63,150 63,200	3,920 3,924 3,927 3,930	3,523 3,527 3,530 3,533	3,754 3,758 3,761 3,764	If you a	re:	Your New \	ork State	tax is:
61,250 61.300	61.250 61,300 61.350 61,400	3,797 3,800 3,804 3,807	3,400 3,403 3,407 3,410	3,631 3,634 3,638 3,641	63.200 63,250 63.300 63,350	63.250 63,300 63.350 63,400	3,934 3,937 3,941 3,944	3,537 3,540 3,544 3,547	3,768 3,771 3,775 3,778	Single or		\$4,056 plus 6.85% (.0685	i) of	
61,450 61,500	61,450 61,500 61,550 61,600	3,811 3,814 3,817 3,821	3,414 3,417 3,420 3,424	3,645 3,648 3,651 3,655	63,400 63,450 63,500 63,550	63,500 63,550	3,948 3,951 3,954 3,958	3,551 3,554 3,557 3,561	3,782 3,785 3,788 3,792	Married filing separate	ly	amount over		
		3,824 3,828 3,831 3,835	3,427 3,431 3,434 3,438	3,658 3,662 3,665 3,669		63,650 63,700 63,750 63,800	3,961 3,965 3,968 3,972	3,564 3,568 3,571 3,575	3,795 3,799 3,802 3,806	Married filing jointly		\$3,659 plus 6.85% (.0685 amount over	,	
61,800 61,850 61,900 61,950	61,900 61,950	3,838 3,841 3,845 3,848	3,441 3,444 3,448 3,451	3,672 3,675 3,679 3,682	63,850 63,900	63,850 63,900 63,950 64,000	3,975 3,978 3,982 3,985	3,578 3,581 3,585 3,588	3,809 3,812 3,816 3,819	Head of a Househo	old	\$3,890 plus 6.85% (.0685 amount over		
		nust also be								adjust is more less the works the work New	ed gross te than \$15 of Forrute your I ule abovutation wo utation wo omplete to New Yo than \$65,6 tax from er the am heet 1," I orksheet.	If your Nevincome (line 100,000, and m IT-201) is New York State, transfer thorksheet 1," I he worksheet 90,000, and young 1000, find your the tax table tount to "Tax ine 4 on pagerk adjusted g 0,000, compute tax by comportsheet 2" of the source of the s	31 of Form your taxab \$65,000 or ate tax from e amount to ine 4, on part. Toss incomput taxable New York (pages 57 to computation e 25 and courts incompute your bleting "Taxable pour taxable to page 10 and 10 an	le income more, the o "Tax age 25 e is income is through 6 in mplete e is

line 43 of Form IT-201.

Based on Taxable Income - line 35 of Form IT-201

(or line 18 of Form IT-200)

Example: Mr. and Mrs. Jones are filing a joint return. Their taxable income on line 35 of Form IT-201 is \$38,275. First, they find the 38,250 - 38,300 income line. Next, they find the column for Married filing jointly and read down the column. The amount shown where the income line and filing status column meet is \$1,278. This is the tax amount they must write on



If line 3 (taxabl income	le	And	you are -		If line 3 (taxabl income	е	And	you are -		If line 3 (taxabl income	е	And	you are -	
At least	But less than	Single or Married filing separately	Married filing jointly *	Head of a house- hold	At least	But less than	Single or Married filing separately	Married filing jointly *	Head of a house- hold	At least	But less than	Single or Married filing separately	Married filing jointly *	Head of a house- hold
		Your City o	f New Yorl	k tax is:										
\$0	\$16	\$0	\$0	\$0	2,0	00	Your City o	f New Yorl	k tax is:	4,00	00	Your City o	f New York	tax is:
16 25 50 100 150	25 50 100 150 200	1 1 2 4 5	1 1 2 4 5	1 1 2 4 5	2,000 2,050 2,100 2,150	2,050 2,100 2,150 2,200	62 63 65 66	62 63 65 66	62 63 65 66	4,000 4,050 4,100 4,150	4,050 4,100 4,150 4,200	123 124 126 127	123 124 126 127	123 124 126 127
200	250	7	7	7	2,200	2,250	68	68	68	4,200	4,250	129	129	129
250	300	8	8	8	2,250	2,300	69	69	69	4,250	4,300	130	130	130
300	350	10	10	10	2,300	2,350	71	71	71	4,300	4,350	132	132	132
350	400	11	11	11	2,350	2,400	72	72	72	4,350	4,400	133	133	133
400	450	13	13	13	2,400	2,450	74	74	74	4,400	4,450	135	135	135
450	500	14	14	14	2,450	2,500	75	75	75	4,450	4,500	136	136	136
500	550	16	16	16	2,500	2,550	77	77	77	4,500	4,550	138	138	138
550	600	18	18	18	2,550	2,600	79	79	79	4,550	4,600	140	140	140
600	650	19	19	19	2,600	2,650	80	80	80	4,600	4,650	141	141	141
650	700	21	21	21	2,650	2,700	82	82	82	4,650	4,700	143	143	143
700	750	22	22	22	2,700	2,750	83	83	83	4,700	4,750	144	144	144
750	800	24	24	24	2,750	2,800	85	85	85	4,750	4,800	146	146	146
800	850	25	25	25	2,800	2,850	86	86	86	4,800	4,850	147	147	147
850	900	27	27	27	2,850	2,900	88	88	88	4,850	4,900	149	149	149
900	950	28	28	28	2,900	2,950	89	89	89	4,900	4,950	150	150	150
950	1000	30	30	30	2,950	3,000	91	91	91	4,950	5,000	152	152	152
1,0	000	Your City o	f New Yorl	k tax is:	3,0	000	Your City o	f New Yorl	k tax is:	5,0	00	Your City o	f New York	tax is:
1000	1050	31	31	31	3,000	3,050	92	92	92	5,000	5,050	153	153	153
1050	1100	33	33	33	3,050	3,100	94	94	94	5,050	5,100	155	155	155
1100	1150	34	34	34	3,100	3,150	95	95	95	5,100	5,150	156	156	156
1150	1200	36	36	36	3,150	3,200	97	97	97	5,150	5,200	158	158	158
1200	1250	37	37	37	3,200	3,250	98	98	98	5,200	5,250	159	159	159
1250	1300	39	39	39	3,250	3,300	100	100	100	5,250	5,300	161	161	161
1300	1350	40	40	40	3,300	3,350	101	101	101	5,300	5,350	162	162	162
1350	1400	42	42	42	3,350	3,400	103	103	103	5,350	5,400	164	164	164
1400	1450	43	43	43	3,400	3,450	104	104	104	5,400	5,450	165	165	165
1450	1500	45	45	45	3,450	3,500	106	106	106	5,450	5,500	167	167	167
1500	1550	47	47	47	3,500	3,550	107	107	107	5,500	5,550	168	168	168
1550	1600	48	48	48	3,550	3,600	109	109	109	5,550	5,600	170	170	170
1600	1650	50	50	50	3,600	3,650	111	111	111	5,600	5,650	172	172	172
1650	1700	51	51	51	3,650	3,700	112	112	112	5,650	5,700	173	173	173
1700	1750	53	53	53	3,700	3,750	114	114	114	5,700	5,750	175	175	175
1750	1800	54	54	54	3,750	3,800	115	115	115	5,750	5,800	176	176	176
1800	1850	56	56	56	3,800	3,850	117	117	117	5,800	5,850	178	178	178
1850	1900	57	57	57	3,850	3,900	118	118	118	5,850	5,900	179	179	179
1900	1950	59	59	59	3,900	3,950	120	120	120	5,900	5,950	181	181	181
1950	2000	60	60	60	3,950	4,000	121	121	121	5,950	6,000	182	182	182

	66	\$6,000	- \$14,999			1999	City	of New Yo	ork Tax T	able					City
	(taxable	е	And yo	ou are -		(taxable	•	And y	ou are -		(taxable	•	And ye	ou are -	
6.009 6.450		less	or Married filing	filing jointly	of a house-		less	or Married filing	filing	of a house-		less	or Married filing	filing	house-
6,050 6,100 6,150 185 186 185 185 9,050 9,100 277 277 277 12,050 12,100 397 368 368 36,100 6,150 187 187 187 187 187 287 280 280 280 280 12,150 12,200 377 370 35 36,200 186 188 186 188 9,150 9,200 2250 280 280 280 280 12,150 12,200 377 370 35 36,200 180 191 191 190 190 9,200 9,250 281 281 281 281 12,200 12,250 376 373 376 373 36 36,300 350 350 350 350 350 350 350 350 350	6,	,000	Your City o	f New Yor	k tax is:	9,	000	Your City o	of New Yor	k tax is:	12,	000	Your City o	of New You	k tax is:
6.256 6.300 6.350 193 194 191 191 191 9.250 9.300 283 283 283 283 123.50 12.300 376 376 376 36 36 306 3.00 6.300 6.350 193 193 193 193 9.300 9.350 286 286 286 286 285 285 12.300 376 376 376 376 36 36 30 376 376 376 376 376 376 376 376 376 376	6,050 6,100	6,100 6,150	185 187	185 187	185 187	9,050 9,100	9,100 9,150	277 278	277 278	277 278	12,050 12,100	12,100 12,150	369 371	368 370	367 368 370 371
6,456 6,500 6,500 1997 1977 1977 997 9,500 290 220 220 12,500 12,550 385 382 33 36 6,500 6,600 6,650 201 201 201 201 39.500 9,500 290 290 290 220 12,500 12,550 385 382 33 36 6,650 6,600 6,650 202 202 202 202 9,600 9,650 294 294 294 12,600 12,650 389 385 333 36 6,650 6,700 6,750 205 205 205 205 9,700 9,750 295 295 295 295 12,500 12,750 393 388 335 36 7,700 6,700 6,750 205 205 205 9,700 9,750 295 295 295 295 12,500 12,750 393 388 333 36 6,850 6,800 6,850 208 208 208 9,800 9,800 301 301 301 12,750 12,750 393 398 333 36 8,800 208 208 208 9,800 9,800 301 300 300 300 12,800 12,850 395 390 30 6,850 6,900 6,850 211 211 211 9,900 9,950 300 301 301 301 12,850 12,950 400 394 395 395 10,900 10,950 301 301 301 12,850 12,950 400 394 393 395 10,900 10,950 301 301 301 301 12,850 12,950 400 394 393 395 10,900 10,950 301 301 301 301 12,950 13,000 400 394 393 395 395 395 10,900 10,950 301 301 301 301 12,950 13,000 400 394 393 395 395 395 395 10,900 10,950 301 301 301 301 301 12,950 13,000 400 394 393 395 395 395 10,900 10,950 301 301 301 301 301 12,950 13,000 400 394 393 395 395 395 10,900 10,950 301 301 301 301 12,950 13,000 400 394 393 393 300 300 10,950 301 301 301 301 301 301 301 301 301 30	6,250 6,300	6,300 6,350	191 193	191 193	191 193	9,250 9,300	9,300 9,350	283 284	283 284	283 284	12,250 12,300	12,300 12,350	376 378	374 376	373 374 376 377
6,656 6,700 6,700 204 204 204 904 9,700 295 295 295 12,650 12,700 391 387 33 388 36 6,700 6,700 207 207 207 207 9,750 9,800 298 298 298 12,750 12,800 395 390 33 6,850 6,800 6,850 208 208 208 9,800 9,850 300 300 300 12,850 12,950 398 393 398 6,850 6,900 210 210 210 210 9,850 9,900 301 301 301 12,850 12,900 398 393 398 6,850 7,000 213 213 213 213 9,900 9,950 303 303 303 12,900 398 393 398 393 398 6,900 6,950 211 211 211 211 211 211 211 211 211 21	6,450 6,500	6,500 6,550	197 199	197 199	197 199	9,450 9,500	9,500 9,550	289 290	289 290	289 290	12,450 12,500	12,500 12,550	384 385	380 382	379 380 382 383
6,850 6,900 210 210 210 210 9,850 9,900 301 301 301 12,850 12,900 398 393 33 36,800 6,950 7,000 1213 213 213 9,950 10,000 304 304 304 304 12,950 13,000 402 396 33 303 303 303 303 303 303 303 303 303	6,650 6,700	6,700 6,750	204 205	204 205	204 205	9,650 9,700	9,700 9,750	295 297	295 297	295 297	12,650 12,700	12,700 12,750	391 393	387 388	385 387 388 390
7,000 7,050 214 214 214 214 10,000 10,050 306 306 306 13,000 13,050 404 397 33 7,050 7,100 216 216 216 10,050 10,100 307 307 307 13,050 13,100 406 399 33 7,100 7,150 217 217 217 10,100 10,150 309 309 309 309 13,000 13,150 408 400 44 7,750 7,200 229 229 229 10,250 10,200 310 310 310 310 13,150 13,200 410 402 44 7,250 7,300 222 222 222 10,250 10,300 313 313 313 313 313 313 313 313 313	6,850 6,900	6,900 6,950	210 211	210 211	210 211	9,850 9,900	9,900 9,950	301 303	301 303	301 303	12,850 12,900	12,900 12,950	398 400	393 394	391 393 394 396
7,050 7,100 216 216 216 216 10,050 10,100 307 307 307 307 313,050 13,100 406 399 33 7,100 7,150 217 217 217 10,100 10,150 309 309 309 13,100 13,150 408 400 44 7,150 7,200 219 219 219 10,150 10,200 310 310 310 310 13,150 13,250 410 402 44 7,250 7,250 220 220 220 10,250 10,350 313 313 313 313 313 313 313 313 313 31	7,	,000	Your City o	f New Yor	k tax is:	10,	000	Your City o	of New Yor	k tax is:	13,	000	Your City o	of New You	k tax is:
7,350 7,300 222 222 222 223 223 10,350 10,300 313 313 313 13,250 13,300 413 405 44 7,300 7,350 7,400 225 225 225 10,350 10,400 316 316 316 316 13,350 13,400 417 408 447 7,400 7,450 226 226 226 10,400 10,450 318 318 318 318 13,400 13,450 419 409 44 7,450 7,500 228 228 228 228 10,450 10,500 319 319 319 31,450 13,500 421 411 47 7,500 7,500 228 229 229 10,500 10,550 321 321 321 321 41 10,550 10,600 322 322 322 322 33,550 436 4412 44 7,550 7,600 231 231 231 231 10,550 10,600 322 322 322 322 325,550 423 412 44 7,650 7,600 231 231 231 231 10,550 10,600 322 322 322 325 31,550 13,600 424 414 44 7,600 7,650 233 233 233 10,600 10,650 324 324 324 13,600 13,650 426 415 47,650 7,700 234 234 234 10,650 10,700 326 326 326 13,650 13,700 428 417 44 7,700 7,750 236 236 236 236 10,700 10,750 327 327 327 327 327 327 327 327 327 327	7,050 7,100	7,100 7,150	216 217	216 217	216 217	10,050 10,100	10,100 10,150	307 309	307 309	307 309	13,050 13,100	13,100 13,150	406 408	399 400	397 399 400 402
7,450 7,500 228 228 228 10,500 10,550 319 319 319 13,450 13,500 421 411 47 7,500 7,600 231 231 231 10,550 10,600 322 322 322 13,550 13,600 424 414 42 7,600 7,650 233 233 233 233 10,600 10,650 324 324 324 324 324 324 324 324 324 324	7,250 7,300	7,300 7,350	222 223	222 223	222 223	10,250 10,300	10,300 10,350	313 315	313 315	313 315	13,250 13,300	13,300 13,350	413 415	405 406	403 405 406 408
7,650 7,700 234 234 234 10,650 10,700 326 326 326 326 326 327 13,700 428 417 427,700 7,750 7,800 237 237 237 10,750 10,800 329 329 329 329 13,750 13,800 432 420 420 7,850 7,800 7,850 239 239 239 10,800 10,850 330 330 330 330 330 330 330 330 330 3	7,450 7,500	7,500 7,550	228 229	228 229	228 229	10,450 10,500	10,500 10,550	319 321	319 321	319 321	13,450 13,500	13,500 13,550	421 423	411 412	409 411 412 414
7,850 7,900 240 240 240 10,850 10,900 332 332 332 13,850 13,900 436 423 427 7,950 8,000 242 242 242 242 10,900 10,950 333 333 333 13,950 13,950 437 425 42 8,000 8,050 245 245 245 11,000 Your City of New York tax is: 14,000 Your City of New York tax is 8,000 8,050 245 245 245 11,000 11,050 336 336 336 14,000 14,050 441 428 44 8,050 8,150 246 246 246 11,050 11,000 338 338 338 14,000 14,050 441 428 44 8,100 8,150 248 248 248 11,100 338 338 338 14,000 14,150 443 442 442 442 442 442 <th>7,650 7,700</th> <th>7,700 7,750</th> <th>234 236</th> <th>234 236</th> <th>234 236</th> <th>10,650 10,700</th> <th>10,700 10,750</th> <th>326 327</th> <th>326 327</th> <th>326 327</th> <th>13,650 13,700</th> <th>13,700 13,750</th> <th>428 430</th> <th>417 419</th> <th>415 417 419 420</th>	7,650 7,700	7,700 7,750	234 236	234 236	234 236	10,650 10,700	10,700 10,750	326 327	326 327	326 327	13,650 13,700	13,700 13,750	428 430	417 419	415 417 419 420
8,000 8,050 245 245 245 11,000 11,050 336 336 336 14,000 14,050 441 428 428 8,050 8,100 246 246 246 11,050 11,100 338 338 338 14,050 14,100 443 429 44 8,100 8,150 248 248 248 11,100 11,150 339 339 339 14,100 14,150 445 431 43 8,150 8,200 249 249 249 11,150 11,200 341 341 341 14,100 14,150 445 431 43 8,200 8,250 251 251 251 11,200 11,250 342 342 342 14,200 14,250 449 434 44 8,250 8,300 8,350 252 252 252 252 252 252 252 252 252 252 252 252 252 11,250 11,350 345 345 345 345 345	7,850 7,900	7,900 7,950	240 242	240 242	240 242	10,850 10,900	10,900 10,950	332 333	332 333	332 333	13,850 13,900	13,900 13,950	436 437	423 425	422 423 425 426
8,050 8,100 246 246 246 11,050 11,100 338 338 338 14,050 14,100 443 429 428 8,100 8,150 248 248 248 11,100 11,150 339 339 339 14,100 14,150 445 431 44 431 44 445 431 44 443 429 429 11,150 11,200 341 341 341 14,150 14,200 447 432 44 448 8,250 8,350 251 251 251 251 11,250 11,350 342 342 342 342 14,200 14,250 449 434 44 44,300 450	8,	,000	Your City o	f New Yor	k tax is:	11,	000	Your City o	of New Yor	k tax is:	14,	000	Your City o	of New You	k tax is:
8,250 8,300 252 252 252 252 11,250 11,300 344 344 344 344 344 14,250 14,300 450 435 435 8,300 8,350 254 254 254 254 11,350 11,350 345 345 345 14,300 14,350 452 437 43 8,350 8,400 255 255 255 257 11,400 11,450 348 348 348 14,450 14,450 456 440 44 8,450 8,500 258 258 258 258 11,500 350 350 350 350 14,450 14,500 458 441 44 8,500 8,550 260 260 260 11,500 11,550 351 351 351 14,500 14,550 460 443 8,500 8,650 261 261 261 11,550 11,600 353 353 353 14,550 14,600 462 444 44 8,600 </th <th>8,050 8,100</th> <th>8,100 8,150</th> <th>246 248</th> <th>246 248</th> <th>246 248</th> <th>11,050 11,100</th> <th>11,100 11,150</th> <th>338 339</th> <th>338 339</th> <th>338 339</th> <th>14,050 14,100</th> <th>14,100 14,150</th> <th>443 445</th> <th>429 431</th> <th>428 429 431 432</th>	8,050 8,100	8,100 8,150	246 248	246 248	246 248	11,050 11,100	11,100 11,150	338 339	338 339	338 339	14,050 14,100	14,100 14,150	443 445	429 431	428 429 431 432
8,400 8,450 257 257 257 257 257 11,400 11,450 348 348 348 14,400 14,450 456 440 44 44 456 8,500 458 441 44 456 456 440 44 44 456 456 440 44 456 456 440 44 44 456 456 440 44 44 456 456 440 44 44 456 456 440 44 44 456 456 440 44 456 456 440 44 456 456 440 44 456 456 460 443 44 44 456 456 460 443 44 456 456 460 443 44 44 456 444 44 44 456 444 44 44 456 444 44 44 456 456 462 444	8,250 8,300	8,300 8,350	252 254	252 254	252 254	11,250 11,300	11,300 11,350	344 345	344 345	344 345	14,250 14,300	14,300 14,350	450 452	435 437	434 435 437 438
8,600 8,650 263 263 263 263 11,600 11,650 355 355 355 14,600 14,650 463 446 44 8,650 8,700 265 265 265 265 11,650 11,700 356 356 356 356 14,650 14,700 465 448 44 8,750 8,800 268 268 268 268 268 268 11,750 11,800 359 359 359 359 14,750 14,800 469 451 449 48 48 48 48 48 48 48 48 48 48 48 8,750 8,800 268 268 268 268 11,750 11,800 359 359 359 359 359 14,750 14,800 469 451 48	8,450 8,500	8,450 8,500 8,550	258 260	258 260	258 260	11,450 11,500	11,500 11,550	350 351	350 351	350 351	14,450 14,500	14,500 14,550	458 460	441 443	440 442 444 445
	8,600 8,650 8,700	8,650 8,700 8,750	263 265 266	263 265 266	263 265 266	11,600 11,650 11,700	11,650 11,700 11,750	355 356 358	355 356 358	355 356 358	14,600 14,650 14,700	14,650 14,700 14,750	463 465 467	446 448 449	447 449 451 453
8,850 8,900 271 271 271 11,850 11,900 362 362 362 14,850 14,900 473 454 45 8,900 8,950 272 272 272 11,900 11,950 364 364 364 14,900 14,950 475 455 45	8,800 8,850 8,900	8,850 8,900 8,950	269 271 272	269 271 272	269 271 272	11,800 11,850 11,900	11,850 11,900 11,950	361 362 364	361 362 364	361 362 364	14,800 14,850 14,900	14,850 14,900 14,950	471 473 475	452 454 455	455 457 458 460

City					199	9 City	of New Y	ork rax	i abie			\$15,000 - 9	523,999	67
If line 3 (taxable	•	And ye	ou are -		If line 3 (taxable income	9	And y	ou are -		If line 35 (taxable income	•	And y	ou are -	
At least	But less than	Single or Married filing separately	Married filing jointly *	Head of a house- hold	At least	But less than	Single or Married filing separately	Married filing jointly *	Head of a house- hold	At least	But less than	Single or Married filing separately	Married filing jointly *	Head of a house- hold
15,	000	Your City o	of New Yor	k tax is:	18,	000	Your City o	of New Yor	k tax is:	21,	000	Your City of	of New Yor	k tax is:
15,000	15,050	478	458	462	18,000	18,050	590	550	574	21,000	21,050	701	641	685
15,050	15,100	480	460	464	18,050	18,100	592	551	575	21,050	21,100	703	643	687
15,100	15,150	482	461	466	18,100	18,150	593	553	577	21,100	21,150	705	644	689
15,150	15,200	484	463	468	18,150	18,200	595	554	579	21,150	21,200	707	646	691
15,200	15,250	486	464	470	18,200	18,250	597	556	581	21,200	21,250	709	647	692
15,250	15,300	488	466	471	18,250	18,300	599	557	583	21,250	21,300	710	649	694
15,300	15,350	489	467	473	18,300	18,350	601	559	585	21,300	21,350	712	650	696
15,350	15,400	491	469	475	18,350	18,400	603	560	587	21,350	21,400	714	652	698
15,400	15,450	493	470	477	18,400	18,450	605	562	588	21,400	21,450	716	653	700
15,450	15,500	495	472	479	18,450	18,500	606	563	590	21,450	21,500	718	655	702
15,500	15,550	497	473	481	18,500	18,550	608	565	592	21,500	21,550	720	656	704
15,550	15,600	499	475	483	18,550	18,600	610	566	594	21,550	21,600	722	658	705
15,600	15,650	501	476	484	18,600	18,650	612	568	596	21,600	21,650	723	660	707
15,650	15,700	502	478	486	18,650	18,700	614	569	598	21,650	21,700	725	662	709
15,700	15,750	504	480	488	18,700	18,750	616	571	600	21,700	21,750	727	664	711
15,750	15,800	506	481	490	18,750	18,800	618	573	601	21,750	21,800	729	665	713
	15,850	508	483	492	18,800	18,850	619	574	603	21,800	21,850	731	667	715
	15,900	510	484	494	18,850	18,900	621	576	605	21,850	21,900	733	669	717
	15,950	512	486	496	18,900	18,950	623	577	607	21,900	21,950	735	671	718
	16,000	514	487	497	18,950	19,000	625	579	609	21,950	22,000	736	673	720
16,	000	Your City o	of New Yor	k tax is:	19,	000	Your City o	of New Yor	k tax is:	22,	000	Your City o	of New Yor	k tax is:
16,000	16,050	515	489	499	19,000	19,050	627	580	611	22,000	22,050	738	675	722
16,050	16,100	517	490	501	19,050	19,100	629	582	613	22,050	22,100	740	677	724
16,100	16,150	519	492	503	19,100	19,150	631	583	614	22,100	22,150	742	678	726
16,150	16,200	521	493	505	19,150	19,200	632	585	616	22,150	22,200	744	680	728
16,200	16,250	523	495	507	19,200	19,250	634	586	618	22,200	22,250	746	682	730
16,250	16,300	525	496	509	19,250	19,300	636	588	620	22,250	22,300	748	684	731
16,300	16,350	527	498	510	19,300	19,350	638	589	622	22,300	22,350	749	686	733
16,350	16,400	528	499	512	19,350	19,400	640	591	624	22,350	22,400	751	688	735
16,400	16,450	530	501	514	19,400	19,450	642	592	626	22,400	22,450	753	690	737
16,450	16,500	532	502	516	19,450	19,500	644	594	627	22,450	22,500	755	691	739
16,500	16,550	534	504	518	19,500	19,550	645	595	629	22,500	22,550	757	693	741
16,550	16,600	536	505	520	19,550	19,600	647	597	631	22,550	22,600	759	695	743
16,600	16,650	538	507	522	19,600	19,650	649	598	633	22,600	22,650	761	697	744
16,650	16,700	540	509	523	19,650	19,700	651	600	635	22,650	22,700	762	699	746
16,700	16,750	541	510	525	19,700	19,750	653	602	637	22,700	22,750	764	701	748
16,750	16,800	543	512	527	19,750	19,800	655	603	639	22,750	22,800	766	703	750
16,900	16,850	545	513	529	19,800	19,850	657	605	640	22,800	22,850	768	704	752
	16,900	547	515	531	19,850	19,900	658	606	642	22,850	22,900	770	706	754
	16,950	549	516	533	19,900	19,950	660	608	644	22,900	22,950	772	708	756
	17,000	551	518	535	19,950	20,000	662	609	646	22,950	23,000	774	710	757
17,	000	Your City o	of New Yor	k tax is:	20,	000	Your City o	of New Yor	k tax is:	23,	000	Your City o	of New Yor	k tax is:
17,000	17,050	553	519	536	20,000	20,050	664	611	648	23,000	23,050	775	712	759
17,050	17,100	554	521	538	20,050	20,100	666	612	650	23,050	23,100	777	714	761
17,100	17,150	556	522	540	20,100	20,150	668	614	652	23,100	23,150	779	716	763
17,150	17,200	558	524	542	20,150	20,200	670	615	653	23,150	23,200	781	717	765
17,200	17,250	560	525	544	20,200	20,250	671	617	655	23,200	23,250	783	719	767
17,250	17,300	562	527	546	20,250	20,300	673	618	657	23,250	23,300	785	721	769
17,300	17,350	564	528	548	20,300	20,350	675	620	659	23,300	23,350	787	723	770
17,350	17,400	566	530	549	20,350	20,400	677	621	661	23,350	23,400	788	725	772
17,400	17,450	567	531	551	20,400	20,450	679	623	663	23,400	23,450	790	727	774
17,450	17,500	569	533	553	20,450	20,500	681	624	665	23,450	23,500	792	729	776
17,500	17,550	571	534	555	20,500	20,550	683	626	666	23,500	23,550	794	730	778
17,550	17,600	573	536	557	20,550	20,600	684	627	668	23,550	23,600	796	732	780
17,600	17,650	575	537	559	20,600	20,650	686	629	670	23,600	23,650	798	734	782
17,650	17,700	577	539	561	20,650	20,700	688	630	672	23,650	23,700	800	736	783
17,700	17,750	579	541	562	20,700	20,750	690	632	674	23,700	23,750	801	738	785
17,750	17,800	580	542	564	20,750	20,800	692	634	676	23,750	23,800	803	740	787
17,800 17,850 17,900	17,850 17,900 17,950 18,000	582 584 586 588	544 545 547 548	566 568 570 572	20,800 20,850 20,900 20,950	20,850 20,900 20,950	694 696 697 699	635 637 638 640	678 679 681 683	23,800 23,850 23,900 23,950	23,850 23,900 23,950 24,000	805 807 809 811	742 743 745 747	789 791 793 795

68	\$24,000	- \$32,999			1999	City	of New Yo	ork Tax T	able					City
If line 3 (taxable)	е	And ye	ou are -		If line 3 (taxable income	е	And y	ou are -		If line 3 (taxable income	9	And ye	ou are -	
At least	But less than	Single or Married filing separately	Married filing jointly *	Head of a house- hold	At least	But less than	Single or Married filing separately	Married filing jointly *	Head of a house- hold	At least	But less than	Single or Married filing separately	Married filing jointly *	Head of a house- hold
24	,000	Your City o	f New Yor	k tax is:	27,	000	Your City o	of New Yor	k tax is:	30,	000	Your City o	of New Yor	k tax is:
24,000 24,050 24,100 24,150	24,100 24,150	813 814 816 818	749 751 753 755	796 798 800 802	27,000 27,050 27,100 27,150	27,050 27,100 27,150 27,200	925 927 929 931	860 862 864 866	908 910 912 913	30,000 30,050 30,100 30,150	30,050 30,100 30,150 30,200	1,038 1,040 1,042 1,044	972 974 976 977	1,019 1,021 1,023 1,025
24,200 24,250 24,300 24,350	24,300 24,350	820 822 824 826	756 758 760 762	804 806 808 809	27,200 27,250 27,300 27,350	27,250 27,300 27,350 27,400	933 935 937 939	868 870 872 873	915 917 919 921	30,200 30,250 30,300 30,350	30,250 30,300 30,350 30,400	1,046 1,048 1,050 1,052	979 981 983 985	1,026 1,028 1,030 1,032
24,400 24,450 24,500 24,550	24,500 24,550	827 829 831 833	764 766 768 769	811 813 815 817	27,400 27,450 27,500 27,550	27,450 27,500 27,550 27,600	940 942 944 946	875 877 879 881	923 925 926 928	30,400 30,450 30,500 30,550	30,450 30,500 30,550 30,600	1,054 1,055 1,057 1,059	987 989 990 992	1,034 1,036 1,038 1,040
24,600 24,650 24,700 24,750	,	835 837 839 840	771 773 775 777	819 821 822 824	27,600 27,650 27,700 27,750	27,650 27,700 27,750 27,800	948 950 952 954	883 885 886 888	930 932 934 936	30,600 30,650 30,700 30,750	30,650 30,700 30,750 30,800	1,061 1,063 1,065 1,067	994 996 998 1,000	1,042 1,043 1,045 1,047
24,800 24,850 24,900 24,950	24,850 24,900 24,950 25,000	842 844 846 848	779 781 782 784	826 828 830 832	27,800 27,850 27,900 27,950	27,850 27,900 27,950 28,000	956 957 959 961	890 892 894 896	938 939 941 943	30,800 30,850 30,900 30,950	30,850 30,900 30,950 31,000	1,069 1,071 1,072 1,074	1,002 1,003 1,005 1,007	1,049 1,051 1,053 1,055
25	,000	Your City o	f New Yor	k tax is:	28,	000	Your City o	of New Yor	k tax is:	31,	000	Your City o	of New Yor	k tax is:
25,000 25,050 25,100 25,150	25,100 25,150	850 852 854 856	786 788 790 792	834 835 837 839	28,000 28,050 28,100 28,150	28,050 28,100 28,150 28,200	963 965 967 969	898 899 901 903	945 947 949 951	31,000 31,050 31,100 31,150	31,050 31,100 31,150 31,200	1,076 1,078 1,080 1,082	1,009 1,011 1,013 1,015	1,057 1,059 1,060 1,062
25,200 25,250 25,300 25,350	25,250 25,300 25,350 25,400	857 859 861 863	794 795 797 799	841 843 845 847	28,200 28,250 28,300 28,350	28,250 28,300 28,350 28,400	971 972 974 976	905 907 909 911	952 954 956 958	31,200 31,250 31,300 31,350	31,250 31,300 31,350 31,400	1,084 1,086 1,087 1,089	1,016 1,018 1,020 1,022	1,064 1,066 1,068 1,070
25,400 25,450 25,500 25,550		865 867 869 871	801 803 805 807	848 850 852 854	28,400 28,450 28,500 28,550	28,450 28,500 28,550 28,600	978 980 982 984	912 914 916 918	960 962 964 965	31,400 31,450 31,500 31,550	31,450 31,500 31,550 31,600	1,091 1,093 1,095 1,097	1,024 1,026 1,028 1,029	1,072 1,074 1,076 1,077
25,600 25,650 25,700 25,750	25,700 25,750	873 874 876 878	808 810 812 814	856 858 860 861	28,600 28,650 28,700 28,750	28,650 28,700 28,750 28,800	986 988 989 991	920 922 924 925	967 969 971 973	31,600 31,650 31,700 31,750		1,099 1,101 1,103 1,104	1,031 1,033 1,035 1,037	1,079 1,081 1,083 1,085
	25,850 25,900 25,950 26,000	880 882 884 886	816 818 820 821	863 865 867 869	28,800 28,850 28,900 28,950	28,850 28,900 28,950 29,000	993 995 997 999	927 929 931 933	975 977 978 980	31,800 31,850 31,900 31,950	31,850 31,900 31,950 32,000	1,106 1,108 1,110 1,112	1,039 1,041 1,042 1,044	1,087 1,089 1,091 1,092
26	,000	Your City o	f New Yor	k tax is:	29,	000	Your City o	of New Yor	k tax is:	32,	000	Your City o	of New Yor	k tax is:
26,000 26,050 26,100 26,150	26,100 26,150	888 890 891 893	823 825 827 829	871 873 874 876	29,000 29,050 29,100 29,150	29,050 29,100 29,150 29,200	1,001 1,003 1,005 1,006	935 937 938 940	982 984 986 988	32,000 32,050 32,100 32,150	32,050 32,100 32,150 32,200	1,114 1,116 1,118 1,120	1,046 1,048 1,050 1,052	1,094 1,096 1,098 1,100
26,200 26,250 26,300 26,350	26,300 26,350	895 897 899 901	831 833 834 836	878 880 882 884	29,200 29,250 29,300 29,350	29,250 29,300 29,350 29,400	1,008 1,010 1,012 1,014	942 944 946 948	990 991 993 995	32,200 32,250 32,300 32,350	32,250 32,300 32,350 32,400	1,121 1,123 1,125 1,127	1,054 1,055 1,057 1,059	1,102 1,104 1,106 1,108
26,400 26,450 26,500 26,550	26,500 26,550	903 905 907 908	838 840 842 844	886 887 889 891	29,400 29,450 29,500 29,550	29,450 29,500 29,550 29,600	1,016 1,018 1,020 1,022	950 951 953 955	997 999 1,001 1,003	32,400 32,450 32,500 32,550	32,450 32,500 32,550 32,600	1,129 1,131 1,133 1,135	1,061 1,063 1,065 1,067	1,109 1,111 1,113 1,115
26,600 26,650 26,700 26,750	26,700 26,750	910 912 914 916	846 847 849 851	893 895 897 899	29,600 29,650 29,700 29,750	29,650 29,700 29,750 29,800	1,023 1,025 1,027 1,029	957 959 961 963	1,004 1,006 1,008 1,010	32,600 32,650 32,700 32,750	32,650 32,700 32,750 32,800	1,137 1,138 1,140 1,142	1,068 1,070 1,072 1,074	1,117 1,119 1,121 1,123
26,800 26,850 26,900 26,950	26,950	918 920 922 923	853 855 857 859	900 902 904 906	29,800 29,850 29,900 29,950	29,850 29,900 29,950 30,000	1,031 1,033 1,035 1,037	964 966 968 970	1,012 1,014 1,016 1,017	32,800 32,850 32,900 32,950	32,850 32,900 32,950 33,000	1,144 1,146 1,148 1,150	1,076 1,078 1,080 1,081	1,125 1,126 1,128 1,130

City					1999	City	of New Yo	ork rax i	able			\$33,000 - \$	\$41,999	69
If line 3 (taxable	•	And y	ou are -		If line 3 (taxable income	•	And y	ou are -		If line 35 (taxable income	•	And y	ou are -	
At least	But less than	Single or Married filing separately	Married filing jointly *	Head of a house- hold	At least	But less than	Single or Married filing separately	Married filing jointly *	Head of a house- hold	At least	But less than	Single or Married filing separately	Married filing jointly *	Head of a house- hold
33,	000	Your City o	of New Yor	k tax is:	36,	000	Your City o	of New Yor	k tax is:	39,	000	Your City o	of New Yor	k tax is:
33,000	33,050	1,152	1,083	1,132	36,000	36,050	1,265	1,195	1,245	39,000	39,050	1,378	1,306	1,358
33,050	33,100	1,153	1,085	1,134	36,050	36,100	1,267	1,197	1,247	39,050	39,100	1,380	1,308	1,360
33,100	33,150	1,155	1,087	1,136	36,100	36,150	1,268	1,198	1,249	39,100	39,150	1,382	1,310	1,362
33,150	33,200	1,157	1,089	1,138	36,150	36,200	1,270	1,200	1,251	39,150	39,200	1,383	1,312	1,364
33,200	33,250	1,159	1,091	1,140	36,200	36,250	1,272	1,202	1,253	39,200	39,250	1,385	1,314	1,366
33,250	33,300	1,161	1,093	1,141	36,250	36,300	1,274	1,204	1,255	39,250	39,300	1,387	1,315	1,368
33,300	33,350	1,163	1,094	1,143	36,300	36,350	1,276	1,206	1,256	39,300	39,350	1,389	1,317	1,370
33,350	33,400	1,165	1,096	1,145	36,350	36,400	1,278	1,208	1,258	39,350	39,400	1,391	1,319	1,371
33,400	33,450	1,167	1,098	1,147	36,400	36,450	1,280	1,210	1,260	39,400	39,450	1,393	1,321	1,373
33,450	33,500	1,169	1,100	1,149	36,450	36,500	1,282	1,211	1,262	39,450	39,500	1,395	1,323	1,375
33,500	33,550	1,170	1,102	1,151	36,500	36,550	1,284	1,213	1,264	39,500	39,550	1,397	1,325	1,377
33,550	33,600	1,172	1,104	1,153	36,550	36,600	1,285	1,215	1,266	39,550	39,600	1,399	1,327	1,379
33,600	33,650	1,174	1,106	1,155	36,600	36,650	1,287	1,217	1,268	39,600	39,650	1,400	1,328	1,381
33,650	33,700	1,176	1,107	1,157	36,650	36,700	1,289	1,219	1,270	39,650	39,700	1,402	1,330	1,383
33,700	33,750	1,178	1,109	1,158	36,700	36,750	1,291	1,221	1,272	39,700	39,750	1,404	1,332	1,385
33,750	33,800	1,180	1,111	1,160	36,750	36,800	1,293	1,223	1,273	39,750	39,800	1,406	1,334	1,387
33,800	33,850	1,182	1,113	1,162	36,800	36,850	1,295	1,224	1,275	39,800	39,850	1,408	1,336	1,388
33,850	33,900	1,184	1,115	1,164	36,850	36,900	1,297	1,226	1,277	39,850	39,900	1,410	1,338	1,390
33,900	33,950	1,186	1,117	1,166	36,900	36,950	1,299	1,228	1,279	39,900	39,950	1,412	1,340	1,392
33,950	34,000	1,187	1,119	1,168	36,950	37,000	1,301	1,230	1,281	39,950	40,000	1,414	1,341	1,394
34,	000	Your City o	of New Yor	k tax is:	37,	000	Your City o	of New Yor	k tax is:	40,	000	Your City o	of New Yor	k tax is:
34,000	34,050	1,189	1,120	1,170	37,000	37,050	1,302	1,232	1,283	40,000	40,050	1,416	1,343	1,396
34,050	34,100	1,191	1,122	1,172	37,050	37,100	1,304	1,234	1,285	40,050	40,100	1,417	1,345	1,398
34,100	34,150	1,193	1,124	1,174	37,100	37,150	1,306	1,236	1,287	40,100	40,150	1,419	1,347	1,400
34,150	34,200	1,195	1,126	1,175	37,150	37,200	1,308	1,237	1,289	40,150	40,200	1,421	1,349	1,402
34,200	34,250	1,197	1,128	1,177	37,200	37,250	1,310	1,239	1,290	40,200	40,250	1,423	1,351	1,404
34,250	34,300	1,199	1,130	1,179	37,250	37,300	1,312	1,241	1,292	40,250	40,300	1,425	1,353	1,405
34,300	34,350	1,201	1,132	1,181	37,300	37,350	1,314	1,243	1,294	40,300	40,350	1,427	1,354	1,407
34,350	34,400	1,202	1,133	1,183	37,350	37,400	1,316	1,245	1,296	40,350	40,400	1,429	1,356	1,409
34,400	34,450	1,204	1,135	1,185	37,400	37,450	1,317	1,247	1,298	40,400	40,450	1,431	1,358	1,411
34,450	34,500	1,206	1,137	1,187	37,450	37,500	1,319	1,249	1,300	40,450	40,500	1,433	1,360	1,413
34,500	34,550	1,208	1,139	1,189	37,500	37,550	1,321	1,250	1,302	40,500	40,550	1,434	1,362	1,415
34,550	34,600	1,210	1,141	1,191	37,550	37,600	1,323	1,252	1,304	40,550	40,600	1,436	1,364	1,417
34,600	34,650	1,212	1,143	1,192	37,600	37,650	1,325	1,254	1,306	40,600	40,650	1,438	1,366	1,419
34,650	34,700	1,214	1,145	1,194	37,650	37,700	1,327	1,256	1,307	40,650	40,700	1,440	1,367	1,421
34,700	34,750	1,216	1,146	1,196	37,700	37,750	1,329	1,258	1,309	40,700	40,750	1,442	1,369	1,422
34,750	34,800	1,218	1,148	1,198	37,750	37,800	1,331	1,260	1,311	40,750	40,800	1,444	1,371	1,424
34,800	34,850	1,219	1,150	1,200	37,800	37,850	1,333	1,262	1,313	40,800	40,850	1,446	1,373	1,426
34,850	34,900	1,221	1,152	1,202	37,850	37,900	1,334	1,263	1,315	40,850	40,900	1,448	1,375	1,428
34,900	34,950	1,223	1,154	1,204	37,900	37,950	1,336	1,265	1,317	40,900	40,950	1,449	1,377	1,430
34,950	35,000	1,225	1,156	1,206	37,950	38,000	1,338	1,267	1,319	40,950	41,000	1,451	1,379	1,432
35,	000	Your City o	of New Yor	k tax is:	38,	000	Your City o	of New Yor	k tax is:	41,	000	Your City o	of New Yor	k tax is:
35,000	35,050	1,227	1,158	1,207	38,000	38,050	1,340	1,269	1,321	41,000	41,050	1,453	1,380	1,434
35,050	35,100	1,229	1,159	1,209	38,050	38,100	1,342	1,271	1,322	41,050	41,100	1,455	1,382	1,436
35,100	35,150	1,231	1,161	1,211	38,100	38,150	1,344	1,273	1,324	41,100	41,150	1,457	1,384	1,437
35,150	35,200	1,233	1,163	1,213	38,150	38,200	1,346	1,275	1,326	41,150	41,200	1,459	1,386	1,439
35,200	35,250	1,235	1,165	1,215	38,200	38,250	1,348	1,276	1,328	41,200	41,250	1,461	1,388	1,441
35,250	35,300	1,236	1,167	1,217	38,250	38,300	1,350	1,278	1,330	41,250	41,300	1,463	1,390	1,443
35,300	35,350	1,238	1,169	1,219	38,300	38,350	1,351	1,280	1,332	41,300	41,350	1,465	1,392	1,445
35,350	35,400	1,240	1,171	1,221	38,350	38,400	1,353	1,282	1,334	41,350	41,400	1,466	1,393	1,447
35,400	35,450	1,242	1,172	1,223	38,400	38,450	1,355	1,284	1,336	41,400	41,450	1,468	1,395	1,449
35,450	35,500	1,244	1,174	1,224	38,450	38,500	1,357	1,286	1,338	41,450	41,500	1,470	1,397	1,451
35,500	35,550	1,246	1,176	1,226	38,500	38,550	1,359	1,288	1,339	41,500	41,550	1,472	1,399	1,453
35,550	35,600	1,248	1,178	1,228	38,550	38,600	1,361	1,289	1,341	41,550	41,600	1,474	1,401	1,454
35,600	35,650	1,250	1,180	1,230	38,600	38,650	1,363	1,291	1,343	41,600	41,650	1,476	1,403	1,456
35,650	35,700	1,252	1,182	1,232	38,650	38,700	1,365	1,293	1,345	41,650	41,700	1,478	1,405	1,458
35,700	35,750	1,253	1,184	1,234	38,700	38,750	1,367	1,295	1,347	41,700	41,750	1,480	1,406	1,460
35,750	35,800	1,255	1,185	1,236	38,750	38,800	1,368	1,297	1,349	41,750	41,800	1,482	1,408	1,462
35,800 35,850 35,900	35,850 35,900 35,950 36,000	1,257 1,259 1,261 1,263	1,187 1,189 1,191 1,193	1,238 1,240 1,241 1,243	38,800 38,850 38,900 38,950	38,850 38,900 38,950 39,000	1,370 1,372 1,374 1,376	1,299 1,301 1,302 1,304	1,351 1,353 1,355 1,356	41,800 41,850 41,900 41,950	41,850 41,900 41,950 42,000	1,483 1,485 1,487 1,489	1,410 1,412 1,414 1,416	1,464 1,466 1,468 1,470

70	\$42,000	- \$50,999			1999	City	of New Yo	ork Tax T	able					City
If line 3 (taxable	е	And ye	ou are -		If line 3 (taxable income	•	And y	ou are -		If line 3 (taxable income	€	And ye	ou are -	
At least	But less than	Single or Married filing separately	Married filing jointly *	Head of a house- hold	At least	But less than	Single or Married filing separately	Married filing jointly *	Head of a house- hold	At least	But less than	Single or Married filing separately	Married filing jointly *	Head of a house- hold
42,	,000	Your City o	of New Yor	k tax is:	45,	000	Your City o	of New Yor	k tax is:	48,	000	Your City o	f New Yor	k tax is:
42,000 42,050 42,100 42,150	42,050 42,100 42,150 42,200	1,491 1,493 1,495 1,497	1,418 1,419 1,421 1,423	1,471 1,473 1,475 1,477	45,000 45,050 45,100 45,150	45,050 45,100 45,150 45,200	1,604 1,606 1,608 1,610	1,529 1,531 1,533 1,535	1,585 1,586 1,588 1,590	48,000 48,050 48,100 48,150	48,050 48,100 48,150 48,200	1,717 1,719 1,721 1,723	1,642 1,644 1,646 1,648	1,698 1,700 1,701 1,703
42,200 42,250 42,300 42,350	42,250 42,300 42,350 42,400	1,498 1,500 1,502 1,504	1,425 1,427 1,429 1,431	1,479 1,481 1,483 1,485	45,200 45,250 45,300 45,350	45,250 45,300 45,350 45,400	1,612 1,613 1,615 1,617	1,536 1,538 1,540 1,542	1,592 1,594 1,596 1,598	48,200 48,250 48,300 48,350	48,250 48,300 48,350 48,400	1,725 1,727 1,728 1,730	1,650 1,651 1,653 1,655	1,705 1,707 1,709 1,711
42,400 42,450 42,500 42,550	42,450 42,500 42,550 42,600	1,506 1,508 1,510 1,512	1,432 1,434 1,436 1,438	1,486 1,488 1,490 1,492	45,400 45,450 45,500 45,550	45,450 45,500 45,550 45,600	1,619 1,621 1,623 1,625	1,544 1,546 1,548 1,550	1,600 1,602 1,603 1,605	48,400 48,450 48,500 48,550	48,450 48,500 48,550 48,600	1,732 1,734 1,736 1,738	1,657 1,659 1,661 1,663	1,713 1,715 1,717 1,718
42,600 42,650 42,700 42,750		1,514 1,515 1,517 1,519	1,440 1,442 1,443 1,445	1,494 1,496 1,498 1,500	45,600 45,650 45,700 45,750	45,650 45,700 45,750 45,800	1,627 1,629 1,630 1,632	1,552 1,553 1,555 1,557	1,607 1,609 1,611 1,613	48,600 48,650 48,700 48,750	48,650 48,700 48,750 48,800	1,740 1,742 1,744 1,745	1,665 1,667 1,668 1,670	1,720 1,722 1,724 1,726
42,800 42,850 42,900 42,950	42,850 42,900 42,950 43,000	1,521 1,523 1,525 1,527	1,447 1,449 1,451 1,453	1,502 1,503 1,505 1,507	45,800 45,850 45,900 45,950	45,850 45,900 45,950 46,000	1,634 1,636 1,638 1,640	1,559 1,561 1,563 1,565	1,615 1,617 1,618 1,620	48,800 48,850 48,900 48,950	48,850 48,900 48,950 49,000	1,747 1,749 1,751 1,753	1,672 1,674 1,676 1,678	1,728 1,730 1,732 1,733
43,	,000	Your City	of New Yo	rk tax is:	46,	000	Your City	of New Yo	rk tax is:	49,	000	Your City o	f New Yor	k tax is:
43,000 43,050 43,100 43,150	43,050 43,100 43,150 43,200	1,529 1,531 1,532 1,534	1,455 1,456 1,458 1,460	1,509 1,511 1,513 1,515	46,000 46,050 46,100 46,150	46,050 46,100 46,150 46,200	1,642 1,644 1,646 1,647	1,567 1,569 1,570 1,572	1,622 1,624 1,626 1,628	49,000 49,050 49,100 49,150	49,050 49,100 49,150 49,200	1,755 1,757 1,759 1,761	1,680 1,682 1,684 1,685	1,735 1,737 1,739 1,741
43,200 43,250 43,300 43,350	43,250 43,300 43,350 43,400	1,536 1,538 1,540 1,542	1,462 1,464 1,466 1,468	1,517 1,519 1,520 1,522	46,200 46,250 46,300 46,350	46,250 46,300 46,350 46,400	1,649 1,651 1,653 1,655	1,574 1,576 1,578 1,580	1,630 1,632 1,634 1,635	49,200 49,250 49,300 49,350	49,250 49,300 49,350 49,400	1,762 1,764 1,766 1,768	1,687 1,689 1,691 1,693	1,743 1,745 1,747 1,749
43,400 43,450 43,500 43,550	43,450 43,500 43,550 43,600	1,544 1,546 1,548 1,549	1,469 1,471 1,473 1,475	1,524 1,526 1,528 1,530	46,400 46,450 46,500 46,550	46,450 46,500 46,550 46,600	1,657 1,659 1,661 1,663	1,582 1,584 1,586 1,587	1,637 1,639 1,641 1,643	49,400 49,450 49,500 49,550	49,450 49,500 49,550 49,600	1,770 1,772 1,774 1,776	1,695 1,697 1,699 1,701	1,750 1,752 1,754 1,756
43,600 43,650 43,700 43,750	43,750	1,551 1,553 1,555 1,557	1,477 1,479 1,481 1,482	1,532 1,534 1,536 1,537	46,600 46,650 46,700 46,750	46,650 46,700 46,750 46,800	1,664 1,666 1,668 1,670	1,589 1,591 1,593 1,595	1,645 1,647 1,649 1,651	49,600 49,650 49,700 49,750	49,650 49,700 49,750 49,800	1,778 1,779 1,781 1,783	1,702 1,704 1,706 1,708	1,758 1,760 1,762 1,764
43,800 43,850 43,900 43,950		1,559 1,561 1,563 1,564	1,484 1,486 1,488 1,490	1,539 1,541 1,543 1,545	46,800 46,850 46,900 46,950	46,850 46,900 46,950 47,000	1,672 1,674 1,676 1,678	1,597 1,599 1,601 1,602	1,652 1,654 1,656 1,658	49,800 49,850 49,900 49,950	49,850 49,900 49,950 50,000	1,785 1,787 1,789 1,791	1,710 1,712 1,714 1,716	1,766 1,767 1,769 1,771
44,	,000	Your City o	of New Yor	k tax is:	47,	000	Your City o	of New Yor	k tax is:	50,	000	Your City o	f New Yor	k tax is:
44,000 44,050 44,100 44,150	44,100 44,150	1,566 1,568 1,570 1,572	1,492 1,494 1,495 1,497	1,547 1,549 1,551 1,552	47,000 47,050 47,100 47,150	47,050 47,100 47,150 47,200	1,679 1,681 1,683 1,685	1,604 1,606 1,608 1,610	1,660 1,662 1,664 1,666	50,000 50,050 50,100 50,150	50,050 50,100 50,150 50,200	1,793 1,795 1,797 1,799	1,717 1,719 1,721 1,723	1,773 1,775 1,777 1,779
44,200 44,250 44,300 44,350	44,300 44,350	1,574 1,576 1,578 1,580	1,499 1,501 1,503 1,505	1,554 1,556 1,558 1,560	47,200 47,250 47,300 47,350	47,250 47,300 47,350 47,400	1,687 1,689 1,691 1,693	1,612 1,614 1,616 1,618	1,667 1,669 1,671 1,673	50,200 50,250 50,300 50,350	50,250 50,300 50,350 50,400	1,801 1,803 1,804 1,806	1,725 1,727 1,729 1,731	1,781 1,782 1,784 1,786
44,400 44,450 44,500 44,550	44,500 44,550	1,581 1,583 1,585 1,587	1,507 1,508 1,510 1,512	1,562 1,564 1,566 1,568	47,400 47,450 47,500 47,550	47,450 47,500 47,550 47,600	1,695 1,696 1,698 1,700	1,619 1,621 1,623 1,625	1,675 1,677 1,679 1,681	50,400 50,450 50,500 50,550	50,450 50,500 50,550 50,600	1,808 1,810 1,812 1,814	1,733 1,734 1,736 1,738	1,788 1,790 1,792 1,794
44,600 44,650 44,700 44,750	44,650 44,700 44,750	1,589 1,591 1,593 1,595	1,514 1,516 1,518 1,520	1,569 1,571 1,573 1,575	47,600 47,650 47,700 47,750	47,650 47,700 47,750 47,800	1,702 1,704 1,706 1,708	1,627 1,629 1,631 1,633	1,683 1,684 1,686 1,688	50,600 50,650 50,700 50,750	50,650 50,700 50,750 50,800	1,816 1,818 1,820 1,822	1,740 1,742 1,744 1,746	1,796 1,798 1,799 1,801
44,800 44,850 44,900	44,850 44,900 44,950 45,000	1,597 1,598 1,600 1,602	1,521 1,523 1,525 1,527	1,577 1,579 1,581 1,583	47,800 47,850 47,900 47,950	47,850 47,900 47,950 48,000	1,710 1,712 1,713 1,715	1,635 1,636 1,638 1,640	1,690 1,692 1,694 1,696	50,800 50,850 50,900 50,950	50,850 50,900 50,950 51,000	1,824 1,825 1,827 1,829	1,748 1,750 1,751 1,753	1,803 1,805 1,807 1,809

City					1998	Oity	OI NEW 10	ik iax i	abic			\$51,000 - \$	559,999	/1
If line 3 (taxable	•	And y	ou are -		If line 3 (taxable income	•	And y	ou are -		If line 3 (taxable income	•	And y	ou are -	
At least	But less than	Single or Married filing separately	Married filing jointly *	Head of a house- hold	At least	But less than	Single or Married filing separately	Married filing jointly *	Head of a house- hold	At least	But less than	Single or Married filing separately	Married filing jointly *	Head of a house- hold
51,	000	Your City o	of New Yor	k tax is:	54,	000	Your City o	of New Yor	k tax is:	57,	000	Your City o	of New Yor	k tax is:
51,000	51,050	1,831	1,755	1,811	54,000	54,050	1,946	1,868	1,924	57,000	57,050	2,061	1,981	2,037
51,050	51,100	1,833	1,757	1,813	54,050	54,100	1,948	1,870	1,926	57,050	57,100	2,063	1,983	2,039
51,100	51,150	1,835	1,759	1,815	54,100	54,150	1,950	1,872	1,928	57,100	57,150	2,065	1,985	2,041
51,150	51,200	1,837	1,761	1,816	54,150	54,200	1,952	1,874	1,930	57,150	57,200	2,067	1,987	2,043
51,200	51,250	1,839	1,763	1,818	54,200	54,250	1,954	1,876	1,931	57,200	57,250	2,069	1,989	2,045
51,250	51,300	1,841	1,765	1,820	54,250	54,300	1,956	1,878	1,933	57,250	57,300	2,070	1,991	2,046
51,300	51,350	1,843	1,766	1,822	54,300	54,350	1,958	1,880	1,935	57,300	57,350	2,072	1,993	2,048
51,350	51,400	1,845	1,768	1,824	54,350	54,400	1,959	1,881	1,937	57,350	57,400	2,074	1,995	2,050
51,400	51,450	1,847	1,770	1,826	54,400	54,450	1,961	1,883	1,939	57,400	57,450	2,076	1,996	2,052
51,450	51,500	1,848	1,772	1,828	54,450	54,500	1,963	1,885	1,941	57,450	57,500	2,078	1,998	2,054
51,500	51,550	1,850	1,774	1,830	54,500	54,550	1,965	1,887	1,943	57,500	57,550	2,080	2,000	2,056
51,550	51,600	1,852	1,776	1,832	54,550	54,600	1,967	1,889	1,945	57,550	57,600	2,082	2,002	2,058
51,600	51,650	1,854	1,778	1,833	54,600	54,650	1,969	1,891	1,947	57,600	57,650	2,084	2,004	2,060
51,650	51,700	1,856	1,780	1,835	54,650	54,700	1,971	1,893	1,948	57,650	57,700	2,086	2,006	2,062
51,700	51,750	1,858	1,782	1,837	54,700	54,750	1,973	1,895	1,950	57,700	57,750	2,088	2,008	2,063
51,750	51,800	1,860	1,783	1,839	54,750	54,800	1,975	1,897	1,952	57,750	57,800	2,090	2,010	2,065
51,800	51,850	1,862	1,785	1,841	54,800	54,850	1,977	1,898	1,954	57,800	57,850	2,092	2,012	2,067
51,850	51,900	1,864	1,787	1,843	54,850	54,900	1,979	1,900	1,956	57,850	57,900	2,093	2,013	2,069
51,900	51,950	1,866	1,789	1,845	54,900	54,950	1,981	1,902	1,958	57,900	57,950	2,095	2,015	2,071
51,950	52,000	1,868	1,791	1,847	54,950	55,000	1,982	1,904	1,960	57,950	58,000	2,097	2,017	2,073
52,	000	Your City o	of New Yor	k tax is:	55,	000	Your City	of New Yo	rk tax is:	58,	000	Your City o	of New Yor	k tax is:
52,000	52,050	1,870	1,793	1,848	55,000	55,050	1,984	1,906	1,962	58,000	58,050	2,099	2,019	2,075
52,050	52,100	1,871	1,795	1,850	55,050	55,100	1,986	1,908	1,963	58,050	58,100	2,101	2,021	2,077
52,100	52,150	1,873	1,797	1,852	55,100	55,150	1,988	1,910	1,965	58,100	58,150	2,103	2,023	2,078
52,150	52,200	1,875	1,799	1,854	55,150	55,200	1,990	1,912	1,967	58,150	58,200	2,105	2,025	2,080
52,200	52,250	1,877	1,800	1,856	55,200	55,250	1,992	1,914	1,969	58,200	58,250	2,107	2,027	2,082
52,250	52,300	1,879	1,802	1,858	55,250	55,300	1,994	1,915	1,971	58,250	58,300	2,109	2,029	2,084
52,300	52,350	1,881	1,804	1,860	55,300	55,350	1,996	1,917	1,973	58,300	58,350	2,111	2,030	2,086
52,350	52,400	1,883	1,806	1,862	55,350	55,400	1,998	1,919	1,975	58,350	58,400	2,113	2,032	2,088
52,400	52,450	1,885	1,808	1,864	55,400	55,450	2,000	1,921	1,977	58,400	58,450	2,114	2,034	2,090
52,450	52,500	1,887	1,810	1,865	55,450	55,500	2,002	1,923	1,979	58,450	58,500	2,116	2,036	2,092
52,500	52,550	1,889	1,812	1,867	55,500	55,550	2,003	1,925	1,980	58,500	58,550	2,118	2,038	2,094
52,550	52,600	1,891	1,814	1,869	55,550	55,600	2,005	1,927	1,982	58,550	58,600	2,120	2,040	2,095
	52,650	1,892	1,816	1,871	55,600	55,650	2,007	1,929	1,984	58,600	58,650	2,122	2,042	2,097
	52,700	1,894	1,817	1,873	55,650	55,700	2,009	1,931	1,986	58,650	58,700	2,124	2,044	2,099
	52,750	1,896	1,819	1,875	55,700	55,750	2,011	1,932	1,988	58,700	58,750	2,126	2,046	2,101
	52,800	1,898	1,821	1,877	55,750	55,800	2,013	1,934	1,990	58,750	58,800	2,128	2,047	2,103
52,800	52,850	1,900	1,823	1,879	55,800	55,850	2,015	1,936	1,992	58,800	58,850	2,130	2,049	2,105
52,850	52,900	1,902	1,825	1,881	55,850	55,900	2,017	1,938	1,994	58,850	58,900	2,132	2,051	2,107
52,900	52,950	1,904	1,827	1,882	55,900	55,950	2,019	1,940	1,996	58,900	58,950	2,134	2,053	2,109
52,950	53,000	1,906	1,829	1,884	55,950	56,000	2,021	1,942	1,997	58,950	59,000	2,136	2,055	2,111
53,	000	Your City o	of New Yor	k tax is:	56,	000	Your City o	of New Yor	k tax is:	59,	000	Your City o	of New Yor	k tax is:
53,000	53,050	1,908	1,831	1,886	56,000	56,050	2,023	1,944	1,999	59,000	59,050	2,137	2,057	2,112
53,050	53,100	1,910	1,832	1,888	56,050	56,100	2,025	1,946	2,001	59,050	59,100	2,139	2,059	2,114
53,100	53,150	1,912	1,834	1,890	56,100	56,150	2,026	1,947	2,003	59,100	59,150	2,141	2,061	2,116
53,150	53,200	1,914	1,836	1,892	56,150	56,200	2,028	1,949	2,005	59,150	59,200	2,143	2,062	2,118
53,200	53,250	1,915	1,838	1,894	56,200	56,250	2,030	1,951	2,007	59,200	59,250	2,145	2,064	2,120
53,250	53,300	1,917	1,840	1,896	56,250	56,300	2,032	1,953	2,009	59,250	59,300	2,147	2,066	2,122
53,300	53,350	1,919	1,842	1,897	56,300	56,350	2,034	1,955	2,011	59,300	59,350	2,149	2,068	2,124
53,350	53,400	1,921	1,844	1,899	56,350	56,400	2,036	1,957	2,012	59,350	59,400	2,151	2,070	2,126
53,400	53,450	1,923	1,846	1,901	56,400	56,450	2,038	1,959	2,014	59,400	59,450	2,153	2,072	2,127
53,450	53,500	1,925	1,848	1,903	56,450	56,500	2,040	1,961	2,016	59,450	59,500	2,155	2,074	2,129
53,500	53,550	1,927	1,849	1,905	56,500	56,550	2,042	1,963	2,018	59,500	59,550	2,157	2,076	2,131
53,550	53,600	1,929	1,851	1,907	56,550	56,600	2,044	1,964	2,020	59,550	59,600	2,158	2,078	2,133
53,600	53,650	1,931	1,853	1,909	56,600	56,650	2,046	1,966	2,022	59,600	59,650	2,160	2,079	2,135
53,650	53,700	1,933	1,855	1,911	56,650	56,700	2,047	1,968	2,024	59,650	59,700	2,162	2,081	2,137
53,700	53,750	1,935	1,857	1,913	56,700	56,750	2,049	1,970	2,026	59,700	59,750	2,164	2,083	2,139
53,750	53,800	1,936	1,859	1,914	56,750	56,800	2,051	1,972	2,028	59,750	59,800	2,166	2,085	2,141
53,800	53,850	1,938	1,861	1,916	56,800	56,850	2,053	1,974	2,029	59,800	59,850	2,168	2,087	2,143
53,850	53,900	1,940	1,863	1,918	56,850	56,900	2,055	1,976	2,031	59,850	59,900	2,170	2,089	2,144
53,900	53,950	1,942	1,865	1,920	56,900	56,950	2,057	1,978	2,033	59,900	59,950	2,172	2,091	2,146
53,950	54,000	1,944	1,866	1,922	56,950	57,000	2,059	1,980	2,035	59,950	60,000	2,174	2,093	2,148

If line 3 (taxable income	9	And y	ou are -		If line 3 (taxable income	•	And y	ou are -		If line 3 (taxable income	•	And	you are -	
At least	But less than	Single or Married filing separately	Married filing jointly *	Head of a house- hold	At least	But less than	Single or Married filing separately	Married filing jointly *	Head of a house- hold	At least	But less than	Single or Married filing separately	Married filing jointly *	Head of a house- hold
60,	000	Your City o	f New York	tax is:	62,	000	Your City o	f New Yorl	k tax is:	64,	000	Your City	of New Yo	ork tax is:
60,000 60,050 60,100 60,150	60,050 60,100 60,150 60,200	2,176 2,178 2,180 2,181	2,095 2,096 2,098 2,100	2,150 2,152 2,154 2,156		62,050 62,100 62,150 62,200	2,252 2,254 2,256 2,258	2,170 2,172 2,174 2,176	2,227 2,228 2,230 2,232	64,000 64,050 64,100 64,150	64,050 64,100 64,150 64,200	2,329 2,331 2,333 2,335	2,245 2,247 2,249 2,251	2,303 2,305 2,307 2,309
60,200 60,250 60,300 60,350	60,250 60,300 60,350 60,400	2,183 2,185 2,187 2,189	2,102 2,104 2,106 2,108	2,158 2,160 2,161 2,163	62,200 62,250 62,300 62,350	62,250 62,300 62,350 62,400	2,260 2,262 2,264 2,266	2,177 2,179 2,181 2,183	2,234 2,236 2,238 2,240	64,200 64,250 64,300 64,350	64,250 64,300 64,350 64,400	2,336 2,338 2,340 2,342	2,253 2,255 2,257 2,259	2,311 2,313 2,315 2,316
60,400 60,450 60,500 60,550	60,450 60,500 60,550 60,600	2,191 2,193 2,195 2,197	2,110 2,112 2,113 2,115	2,165 2,167 2,169 2,171	62,400 62,450 62,500 62,550	62,450 62,500 62,550 62,600	2,268 2,269 2,271 2,273	2,185 2,187 2,189 2,191	2,242 2,244 2,246 2,248	64,400 64,450 64,500 64,550	64,450 64,500 64,550 64,600	2,344 2,346 2,348 2,350	2,260 2,262 2,264 2,266	2,318 2,320 2,322 2,324
60,600 60,650 60,700 60,750	60,650 60,700 60,750 60,800	2,199 2,201 2,203 2,204	2,117 2,119 2,121 2,123	2,173 2,175 2,177 2,179	62,600 62,650 62,700 62,750	62,650 62,700 62,750 62,800	2,275 2,277 2,279 2,281	2,193 2,194 2,196 2,198	2,249 2,251 2,253 2,255	64,600 64,650 64,700 64,750	64,650 64,700 64,750 64,800	2,352 2,354 2,356 2,358	2,268 2,270 2,272 2,274	2,326 2,328 2,330 2,332
60,800 60,850 60,900 60,950	60,850 60,900 60,950 61,000	2,206 2,208 2,210 2,212	2,125 2,127 2,128 2,130	2,181 2,182 2,184 2,186		62,850 62,900 62,950 63,000	2,283 2,285 2,287 2,289	2,200 2,202 2,204 2,206	2,257 2,259 2,261 2,263	64,800 64,850 64,900 64,950	64,850 64,900 64,950 65,000	2,359 2,361 2,363 2,365	2,276 2,277 2,279 2,281	2,334 2,336 2,338 2,339
61,	000	Your City o	f New York	tax is:	63,	000	Your City o	f New Yorl	k tax is:	\$65,0	00 or n	nore use	schedul	e below:
61,050	61,050 61,100 61,150 61,200	2,214 2,216 2,218 2,220	2,132 2,134 2,136 2,138	2,188 2,190 2,192 2,194	63,050 63,100	63,050 63,100 63,150 63,200	2,291 2,292 2,294 2,296	2,208 2,210 2,211 2,213	2,265 2,267 2,269 2,271	If you are:		and line 35 is at least:	but less	Your City of New York tax is:
61,200 61,250 61,300 61,350	61,350	2,222 2,224 2,225 2,227	2,140 2,142 2,144 2,145	2,196 2,198 2,200 2,202	63,300	63,250 63,300 63,350 63,400	2,298 2,300 2,302 2,304	2,215 2,217 2,219 2,221	2,272 2,274 2,276 2,278	Single or		65,000		\$2,366 plus 3276% (.038276)
61,450	61,450 61,500 61,550 61,600	2,229 2,231 2,233 2,235	2,147 2,149 2,151 2,153	2,204 2,205 2,207 2,209	63,400 63,450 63,500 63,550	63,450 63,500 63,550 63,600	2,306 2,308 2,310 2,312	2,223 2,225 2,227 2,228	2,280 2,282 2,284 2,286	Married filing separate	ly		of	amount er \$65,000
61,650 61,700	61,650 61,700 61,750 61,800	2,237 2,239 2,241 2,243	2,155 2,157 2,159 2,161	2,211 2,213 2,215 2,217	63,650 63,700	63,650 63,700 63,750 63,800	2,314 2,315 2,317 2,319	2,230 2,232 2,234 2,236	2,288 2,290 2,292 2,293	Married filing jointly		65,000	3.7 of	\$2,282 plus 7706% (.037706) amount er \$65,000
61.850 61,900	61,850 61,900 61,950 62,000	2,245 2,247 2,248 2,250	2,162 2,164 2,166 2,168	2,219 2,221 2,223 2,225	63.850 63,900	63,850 63,900 63,950 64,000	2,321 2,323 2,325 2,327	2,238 2,240 2,242 2,243	2,295 2,297 2,299 2,301			90,000	3.8 of	\$3,225 plus 3276% (.038276) amount er \$90,000
* This	column r	nust also be	e used by	a qualifyii	ng widow	(er)	1							
										Head of a househol	d	65,000	of	\$2,340 plus 3276% (.038276) amount er \$65,000



School districts and code numbers

Albany - Erie

Use this list to find the name and code number of the public school district located in the county where you were a resident on December 31, 1999. (If you are a New York City resident, look for your listing after Nassau County.) Enter the school district name and code number at the top of the front of your return in the white spaces and boxes provided. If you do not know the name of your school district, contact your nearest public school.

Caution: You must enter your school district and code number even if you were absent temporarily, if the school your children attended was not in your school district, or if you had no children attending school. School aid may be affected if the school district or code number is not correct.

School district name School district code number

Albany

Albany 005
Berne-Knox (Westerlo) 050
Bethlehem 051
Cairo (Durham) 076
Cohoes 122
Duanesburg 153
Green Island 236
Greenville 240
Guilderland 246
Maplewood (Colonie) 371
Menands 388
Middleburgh 393
Mohonasen-Draper
(Rotterdam) 402
Niskayuna 439
North Colonie 443
Ravena-Coeymans
(Selkirk) 524
Schalmont (Rotterdam) 568
Schoharie 572
South Colonie 595
Voorheesville 660

Allegany

Watervliet 674

Alfred Almond 010
Andover 017
Angelica-Belmont 018
Arkport 021
Belfast 044
Bolivar-Richburg 054
Canaseraga 083
Cuba-Rushford 138
Fillmore 192
Friendship 209
Greenwood 242
Hinsdale 277
Keshequa (Dalton-Nunda) 320
Letchworth (Gainesville) 339
Pioneer (Yorkshire) 498
Portville 512
Scio 575
Wellsville 683
Whitesville 702

Broome

Afton 003
Bainbridge Guilford 031
Binghamton 053
Chenango Forks 107
Chenango Valley 108
Cincinnatus 113
Deposit 146
Greene 238
Harpursville 259
Johnson City 313
Maine Endwell 364
Marathon 372
Newark Valley 432
South Mountain-Hickory 720
Susquehanna Valley 627
Union-Endicott 651
Vestal 658
Whitney Point 703
Windsor 710

Cattaraugus

Allegany-Limestone 011 Cattaraugus 094

School district name School district code number

Cattaraugus (Cont'd)

Cuba-Rushford 138
Ellicottville 181
Forestville 198
Franklinville 205
Frewsburg 208
Gowanda 230
Griffith Institute
(Springville) 244
Hinsdale 277
Little Valley 347
Olean 462
Pine Valley (South Dayton) 497
Pioneer (Yorkshire) 498
Portville 512
Randolph 522
Randolph Children's Home 723
Salamanca 556
West Valley 690

Cayuga

Auburn 025 Cato Meridian 092 Groton 245 Hannibal 257 Homer 281 Jordan Elbridge 315 Moravia 407 Oswego 472 Port Byron 507 Red Creek 525 Skaneateles 588 Southern Cayuga 609 Union Springs 650 Weedsport 681

Chautauqua

Bemus Point 048
Brocton 067
Cassadaga Valley 091
Chautauqua Lake
(Mayville) 104
Clymer 119
Dunkirk 155
Falconer 189
Forestville 198
Fredonia 206
Frewsburg 208
Gowanda 230
Jamestown 306
Jamestown (Southwestern) 611
Panama 479
Pine Valley (South Dayton) 497
Randolph 522
Ripley 536
Sherman 583
Silver Creek 587
Westfield 692

Chemung

Corning 132 Elmira 182 Elmira Heights 183 Horseheads 287 Newfield 436 Odessa Montour 460 Spencer Van Etten 613 Watkins Glen 675 Waverly 676

School district name School district code number

Chenango

Afton 003
Bainbridge Guilford 031
Brookfield 070
Chenango Forks 107
Cincinnatus 113
De Ruyter 141
Gilbertsville-Mt. Upton 222
Greene 238
Harpursville 259
Norwich 455
Otselic Valley (Georgetown-South Otselic) 606
Oxford 475
Sherburne-Earlville 582
Sidney 586
Unadilla Valley (New Berlin-South New Berlin) 422
Whitney Point 703

Clinton

Ausable Valley (Keeseville) 026 Beekmantown 043 Chateaugay 102 Chazy 105 N. Eastern Clinton 418 Northern Adirondack 453 Peru 492 Plattsburgh 503 Saranac (Dannemora) 560 Saranac Lake 561

Columbia

Chatham 103
East Greenbush 158
Germantown 221
Hudson 289
Ichabod Crane
(Kinderhook) 294
New Lebanon 426
Pine Plains 496
Red Hook 526
Schodack 571
Taconic Hills (Copake) 632
Webutuck (Northeast) 680

Cortland

Cincinnatus 113 Cortland 134 De Ruyter 141 Dryden 152 Fabius (Pompey) 187 Greene 238 Groton 245 Homer 281 Marathon 372 McGraw 385 Newark Valley 432 Tully 646 Whitney Point 703

Delaware

Andes 016
Bainbridge Guilford 031
Charlotte Valley 101
Delaware Valley-Jeff Youngsville-Narrowsburg 143
Delhi 144
Deposit 146
Downsville 150
Franklin 203

School district name School district code number

Delaware (Cont'd)

Gilboa Conesville 223
Hancock 256
Jefferson 310
Livingston Manor 349
Margaretville 375
Oneonta 464
Roscoe 545
Roxbury 547
Sidney 586
South Kortright 601
Stamford 620
Unatego (Otego-Unadilla) 649
Walton 663
Worcester 711

Dutchess

Arlington 022
Beacon 040
Carmel 089
Dover Union Free 149
Haldane (Philipstown) 249
Hyde Park 293
Millbrook 396
Pawling 483
Pine Plains 496
Poughkeepsie 514
Red Hook 526
Rhinebeck 531
Spackenkill 612
Taconic Hills (Copake) 632
Wappingers Falls 665
Webutuck (Northeast) 680

Erie

Akron 004 Alden 007 Amherst 719 Attica 024 Buffalo 073 Cheektowaga 106 Cheektowaga-Maryvale 378 Cheektowaga-Sloan 589 Clarence 114 Cleveland Hill 115 Depew 145 East Aurora 156 Eden 171 Frontier 210 Gowanda 230 Grand Island 232 Griffith Institute (Springville) 244 Hamburg 251 Holland 278 Iroquois 300 Kenmore-Town of Tonawanda 319 Lackawanna 326 Lake-Shore (Evans-Brant) 330 Lancaster 332 Maryvale (Cheektowaga) 378 North Collins 442 Orchard Park 468 Pioneer (Yorkshire) 498 Silver Creek 587 Sloan (Cheektowaga) 589 Sweet Home 628 Tonawanda (City of) 638 West Senecà 689

Williamsville 706

Essex - Nassau

School districts and code numbers



School district name School district code number

Essex

Ausable Valley (Keeseville) 026 Crown Point 137 Elizabethtown (Lewis) 179 Keene 317 Lake Placid 328 Minerva 399 Moriah 408 Newcomb 434 Putnam 517 Saranac Lake 561 Schroon Lake 573 Ticonderoga 636 Westport 696 Willsboro 707

Franklin

Ausable Valley (Keeseville) 026 Brasher Falls (St. Lawrence) 058 Brushton Moira 072 Chateaugay 102 Malone 365 Northern Adirondack 453 Salmon River 558 Saranac Lake 561 St. Regis Falls 619 Tupper Lake 647

Fulton

Amsterdam 015
Broadalbin-Perth 065
Dolgeville 148
Edinburg 173
Fonda Fultonville 197
Fort Plain 201
Galway 212
Gloversville 227
Johnstown 314
Mayfield 383
Northville 454
Oppenheim Ephratah 467
St. Johnsville 618
Wheelerville 698

Genesee

Akron 004
Albion 006
Alden 007
Alexander 008
Attica 024
Batavia 036
Brockport 066
Byron Bergen 075
Caledonia Mumford 077
Elba 177
Le Roy 338
Medina 387
Oakfield Alabama 458
Pavilion 482
Pembroke 487
Royalton Hartland 548
Wyoming 714

Greene

Cairo (Durham) 076
Catskill 093
Coxsackie Athens 135
Gilboa Conesville 223
Greenville 240
Hunter Tannersville 291
Margaretville 375
Onteora 466
Ravena-Coeymans
(Selkirk) 524
Windham Ashland (Jewett) 709

School district name School district code number

Hamilton

Indian Lake 296 Inlet 298 Lake Pleasant 329 Long Lake 354 Northville 454 Piseco (Morehouse) 499 Poland 506 Raquette Lake 523 Wells 682

Herkimer

Adirondack (Boonville) 002
Cherry Valley-Springfield 616
Dolgeville 148
Fort Plain 201
Frankfort (Schuyler) 202
Herkimer 268
Holland Patent 279
Ilion 295
Little Falls 346
Mohawk 401
Mount Markham (Bridgewater-W. Winfield) 412
New Hartford 424
Oppenheim Ephratah 467
Owen D. Young
(Hornesville) 474
Poland 506
Remsen 528
Richfield Springs 533
Sauquoit Valley 564
St. Johnsville 618
Town of Webb 639
West Canada Valley 685
Whitesboro 701

Jefferson

Alexandria Bay (Alexandria) 009 Belleville-Henderson 045 Carthage 090 Copenhagen 129 General Brown 217 Gouverneur 229 Hammond (Alexandria Common) 253 Indian River 297 La Fargeville 324 Lyme 356 Sackets Harbor (Hounsfield) 288 Sandy Creek 559 South Jefferson 600 Thousand Islands 634 Watertown 672

Lawis

Adirondack (Boonville) 002 Beaver River 041 Camden 079 Carthage 090 Copenhagen 129 Harrisville 261 Lowville 355 Sandy Creek 559 South Jefferson 600 South Lewis 602

Livingston

Avon 029 Caledonia Mumford 077 Canaseraga 083 Dansville 140 Geneseo 218

School district name School district code number

Livingston (Cont'd)

Honeoye 282 Honeoye Falls-Lima 283 Keshequa (Dalton-Nunda) 320 Le Roy 338 Livonia 350 Mount Morris 413 Naples 420 Pavilion 482 Perry 490 Wayland-Cohocton 677 Wheatland Chili 697 York 716

Madison

Brookfield 070
Canastota 084
Cazenovia 095
Chittenango 111
De Ruyter 141
East Syracuse (Minoa) 167
Edmeston 174
Fabius (Pompey) 187
Hamilton 252
Madison 361
Manlius (Fayetteville) 370
Morrisville Eaton 411
Mount Markham (Bridgewater-W. Winfield) 412
Oneida (Sylvan) 463
Otselic Valley (Georgetown-South Otselic) 606
Sherburne-Earlville 582
Sherrill 584
Stockbridge Valley 624
Unadilla Valley (New Berlin-South New Berlin) 422
Waterville 673

Monroe

Avon 029 Brighton 063 Brockport 066 Byron Bergen 075 Caledonia Mumford 077 Churchville Chili 112 East Irondequoit 160 East Rochester 165 Fairport 188 Gates Chili 216 Greece 235 Hilton 276 Holley 280 Honeoye Falls-Lima 283 Irondequoit (West Irondequoit) 299 East Irondequoit 160 Kendall 318 Penfield 488 Pittsford 500 Rochester 538 East Rochester 165 Rush Henrietta 549 Spencerport 614 Victor 659 Wayne 678 Webster 679 Wheatland Chili 697

Montgomery

Amsterdam 015 Broadalbin-Perth 065 Canajoharie 081 Cherry Valley-Springfield 616 Cobleskill-Richmondville 120 Duanesburg 153

School district name School district code number

Montgomery (Cont'd)

Fonda Fultonville 197 Fort Plain 201 Galway 212 Johnstown 314 Owen D. Young (Hornesville) 474 Schalmont (Rotterdam) 568 Schoharie 572 Scotia Glenville 576 Sharon Springs 579 St. Johnsville 618

Nassau

Amityville 014 Baldwin 032 Bellmore 046 Bellmore-Merrick CHS* Bethpage 052 Carle Place 088
Cold Spring Harbor 123 East Meadow 162 East Rockaway 166 East Williston 168 Elmont 184 Farmingdale 191 Floral Park (Bellerose) 195 Franklin Square 204 Freeport 207 Garden City 214 Glen Cove 224 Great Neck 234 Hempstead 265 West Hempstead 687 Herricks 270 Hewlett Woodmere 272 Hicksville 273 Island Park 302 Island Trees 303 Jericho 311 Lawrence 337 Levittown 340 Locust Valley 352 Long Beach 353 Lynbrook 357 Malverne 366 Manhasset 368 Massapequa 379 Merrick 389 North Merrick 444 Mineola 398 New Hyde Park (Garden City Park) 425 North Bellmore 441 North Merrick 444 North Shore (Sea Cliff) 448 Oceanside 459 Oyster Bay (East Norwich) 476 Plainedge 501 Plainview (Old Bethpage) 502 Port Washington 511 Rockville Centre 539 Roosevelt 544 Roslyn 546 Seaford 577 Sewanhaka* Svosset 630 Uniondale 652 Valley Stream CHS* Valley Stream Hempstead-13 655 Valley Stream Hempstead-24 656 Valley Stream Hempstead-30 657 Wantagh 664

West Hempstead 687

Westbury 691

Do not use a high school district (CHS) in Bellmore-Merrick, Sewanhaka or Valley Stream. Use the code number for the elementary school district where you live.



School districts and code numbers

New York City - Schuyler

School district name School district code number

New York City

Bronx 068 Brooklyn (Kings County) 071 Manhattan (NY County) 369 Queens 519 Staten Island (Richmond County) 622

Niagara

Akron 004 Barker 035 Lewiston Porter 341 Lockport 351 Medina 387 Newfane 435 Niagara Falls 437 Niagara Wheatfield 438 North Tonawanda 450 Royalton Hartland 548 Star Point 621 Wilson 708

Oneida

Adirondack (Boonville) 002 Brookfield 070 Camden 079 Central Square 098 Clinton 117 Holland Patent 279 Madison 361 Mount Markham (Bridgewater-W. Winfield) 412 New Hartford 424 New York Mills 430 Oneida (Sylvan) 463 Oriskany 469 Poland 506 Remsen 528 Rome 541 Sauquoit Valley 564 Sherrill 584
Stockbridge Valley 624
Town of Webb 639
Utica 653 Waterville 673 West Canada Valley 685 Westmoreland 695 Whitesboro 701

Onondaga

Baldwinsville 033 Cato Meridian 092 Cazenovia 095 Central Square 098 Chittenango 111 De Ruyter 141 East Syracuse (Minoa) 167 Fabius (Pompey) 187 Homer 281 Jamesville-Dewitt 307 Jamesville-Dewitt 307
Jordan Elbridge 315
La Fayette 325
Liverpool 348
Lyncourt (Salina) 358
Manlius (Fayetteville) 370
Marcellus 373 Moravia 407 North Syracuse 449 Onondaga 465 Phoenix 494 Skaneateles 588 Solvay 593 Syracuse 631 East Syracuse (Minoa) 167 North Syracuse 449 Tully 646 West Genesee (Camillus) 686 Westhill 694

School district name School district code number

Canandaigua 082 East Bloomfield (Bloomfield) 157 Geneva 219 Honeoye 282 Honeoye Falls-Lima 283 Livonia 350 Lyons 360 Marcus Whitman (Gorham-Middlesex) 374 Naples 420 Newark 431 Palmyra-Macedon 478 Penn Yan 489 Phelps-Clifton Springs 493 Pittsford 500 Red Jacket (Manchester-Shortsville) 527 Victor 659 Wayland-Cohocton 677

Orange

Chester 110 Cornwall 133 Eldred 178 Florida (S.S. Seward) 196 Goshen 228 Greenwood Lake 243 Highland Falls 275 Kiryas Joel Village 725 Marlboro 377 Middletown 394 Minisink Valley 400 Monroe Woodbury 403 Monroe Woodbury 403 Montgomery (Valley Central) 405 Newburgh 433 North Rockland (Haverstraw-Stony Point) 445 Pine Bush 495 Port Jervis 510 Suffern (Ramano) 626 Suffern (Ramapo) 626 Tuxedo 648 Wallkill 662 Warwick Valley 668 Washingtonville 669

Orleans

Albion 006 Barker 035 Brockport 066 Byron Bergen 075 Holley 280 Kendall 318 Lyndonville 359 Medina 387 Oakfield Alabama 458 Royalton Hartland 548

Oswego

Altmar Parish (Williamstown) 012 Camden 079 Cato Meridian 092 Central Square 098 Fulton 211 Hannibal 257 Mexico 390 Oswego 472 Phoenix 494 Pulaski 516 Sandy Creek 559 South Jefferson 600

Otsego

Bainbridge Guilford 031 Charlotte Valley 101

School district name School district code number

Otsego (Cont'd)

Cherry Valley-Springfield 616 Cobleskill-Richmondville 120 Cooperstown 128 Edmeston 174 Franklin 203 Gilbertsville-Mt. Upton 222 Laurens 336 Milford 395 Morris 409
Mount Markham (Bridgewater-W. Winfield) 412
Oneonta 464
Owen D. Young
(Hornesville) 474
Richfield Springs 533
Schenevus (Andrew S. Draper) 570
Sharon Springs 579
Sidney 586
Unadilla Valley (New Berlin-South New Berlin) 422
Unatego (Otego-Unadilla) 649 Morris 409 Unatego (Otego-Únadilla) 649 Worcester 711

Putnam

Brewster 060 Carmel 089 Garrison 215 Haldane (Philipstown) 249 Lakeland (Shrub Oak) 331 Mahopac 363 North Salem 447 Pawling 483 Putnam Valley 518 Wappingers Falls 665

Rensselaer

Averill Park (George Washington) 027 Berlin 049 Brittonkill (Brunswick Central) 064 Cambridge 078 East Greenbush 158 Hoosic Valley 284 Hoosick Falls 285 Ichabod Crane (Kinderhook) 294 Lansingburgh 334 Mechanicville 386 New Lebanon 426 Rensselaer 530 Schodack 571 Stillwater 623 Troy 642 Williams 704 Wynantskill 713

Rockland

Nanuet 419 New City (Clarkstown) 423 North Rockland (Haverstraw-Stony Point) 445 Nyack 457 Pearl River 484 S. Orangetown 605 Spring Valley (East Ramapo) 615 Suffern (Ramapo) 626

St. Lawrence

Alexandria Bay (Alexandria) 009 Brasher Falls (St. Lawrence) 058 Brushton Moirá 072 Canton 087 Clifton Fine 116

School district name School district code number

St. Lawrence (Cont'd)

Colton Pierrepont 124 Edwards-Knox 724 Gouverneur 229 Hammond (Alexandria Common) 253 Harrisville 261 Hermon Dekalb 269 Heuvelton 271 Indian River 297 Lisbon 345 Madrid Waddington 362 Massena 380 Morristown 410 Norwood Norfolk 456 Ogdensburg 461 Parishville-Hopkinton 480 Potsdam 513 Salmon River 558 St. Regis Falls 619 Tupper Lake 647

Saratoga

Amsterdam 015 Ballston Spa 034 Broadalbin-Perth 065 Burnt Hills (Ballston Lake) 074 Corinth 131 Edinburg 173 Galway 212 Hadley Luzerne 247 Hudson Falls 290 Mechanicville 386 Niskayuna 439 Northville 454 Saratoga Springs 562 Schuylerville 574 Scotia Glenville 576 Shenendehowa 581 South Glens Falls 597 Stillwater 623 Waterford (Halfmoon) 670

Schenectady

Amsterdam 015 Burnt Hills (Ballston Lake) 074 Duanesburg 153 Galway 212 Mohonasen-Draper (Rotterdam) 402 Niskayuna 439 Schalmont (Rotterdam) 568 Schenectady 569 Schoharie 572 Scotia Glenville 576 South Colonie 595

Schoharie

Berne-Knox (Westerlo) 050 Cairo (Durham) 076 Canajoharie 081 Charlotte Valley 101 Cobleskill-Richmondville 120 Duanesburg 153 Fonda Fultonville 197 Gilboa Conesville 223 Greenville 240 Jefferson 310 Middleburgh 393 Schoharie 572 Sharon Springs 579 Stamford 620

Schuyler

Bradford 057 Corning 132 Dundee 154 Hammondsport 254

School districts and code numbers



School district name School district code number

Schuyler (Cont'd)

Horseheads 287 Odessa Montour 460 South Seneca 607 Sepencer Van Etten 613 Trumansburg 643 Watkins Glen 675

Seneca

Clyde-Savannah 118 Geneva 219 Lyons 360 Phelps-Clifton Springs 493 Romulus 542 Seneca Falls 578 South Seneca 607 Trumansburg 643 Waterloo (Border City) 671

Steuben

Addison 001
Alfred Almond 010
Andover 017
Arkport 021
Avoca 028
Bath (Haverling) 037
Bradford 057
Campbell-Savona 080
Canaseraga 083
Canisteo 086
Corning 132
Dansville 140
Elmira 182
Greenwood 242
Hammondsport 254
Hornell 286
Jasper-Troupsburg 308
Naples 420
Penn Yan 489
Prattsburg 515
Wayland-Cohocton 677
Whitesville 702

Suffolk

Amagansett 013 Amityville 014 Babylon 030 North Babylon 440 West Babylon 684
Bay Shore 038
Bayport Blue Point 039 Brentwood 059 Bridgehampton 062 Center Moriches 096 Central Islip 097 Cold Spring Harbor 123 Commack 125 Comsewogue (Brookhaven) 126 Connetquot (Islip) 127 Copiague 130 Deer Park 142
East Hampton 159
East Islip 161
East Moriches 163 East Moliches 163 East Quogue 164 Eastport 170 Elwood 186 Farmingdale 191 Fire Island (Ocean Beach) 193 Fishers Island 194 Greenport 239 Half Hollow Hills 250 Hampton Bays 255 Harborfields 258 Hauppauge 264 Huntington 292 South Huntington 599

School district name School district code number

Suffolk (Cont'd)

Islip 304 Central Islip 097 East Islip 161 West Islip 688 Kings Park 321 Lindenhurst 344 Longwood (Middle Island) 392 Mastic Beach (William Floyd) 381 Mattituck (Cutchogue) 382 Middle Country 391 Miller Place 397 Montauk 404 Mount Sinai 414 New Suffolk 429 North Babylon 440 Northport (East Northport) 452 Oyster Ponds 477
Patchogue (Medford) 481
Port Jefferson 509
Quogue 521 East Quogue 164 Remsenburg (Speonk) 529 Riverhead 537 Rocky Point 540 Sachem (Holbrook) 553 Sag Harbor 554 Sagaponack 555 Sayville 566 Shelter Island 580 Shoreham-Wading River 585 Smithtown 590 South Country (South Haven) 596 South Huntington 599 South Manor (West Manor) 603 South Mampton 608 Southold 610 Springs 617 Three Village 635 Tuckahoe Common (Southampton) 645 Wainscott 661 West Babylon 684 West Islip 688 Westhampton Beach 693 Wyandanch 712

Sullivan

Delaware Valley-Jeff Youngsville-Narrowsburg 143 Eldred 178 Ellenville 180 Fallsburgh 190 Liberty 342 Livingston Manor 349 Minisink Valley 400 Monticello 406 Pine Bush 495 Port Jervis 510 Roscoe 545 Tri Valley 640

Tioga

Candor 085 Dryden 152 Ithaca 305 Maine Endwell 364 Marathon 372 Newark Valley 432 Owego-Apalachin 473 Spencer Van Etten 613 Tioga 637 Union-Endicott 651 Vestal 658 Waverly 676 Whitney Point 703

School district name School district code number

Tompkins

Candor 085 Cortland 134 Dryden 152 Groton 245 Homer 281 Ithaca 305 Lansing 333 Moravia 407 Newark Valley 432 Newfield 436 Odessa Montour 460 Southern Cayuga 609 Spencer Van Etten 613 Trumansburg 643

Ulster

Ellenville 180
Fallsburgh 190
Highland 274
Kingston 322
Livingston Manor 349
Margaretville 375
Marlboro 377
Montgomery (Valley
Central) 405
New Paltz 427
Onteora 466
Pine Bush 495
Rondout Valley 543
Saugerties 563
Tri Valley 640
Wallkill 662

Warren

Bolton 055 Corinth 131 Glens Falls 225 Glens Falls Common (Abraham Wing) 226 Hadley Luzerne 247 Hudson Falls 290 Johnsburg 312 Lake George 327 Minerva 399 North Warren 451 Queensbury 520 Schroon Lake 573 Ticonderoga 636 Warrensburg 666

Washington

Argyle 020 Cambridge 078 Fort Ann 199 Fort Edward 200 Granville 233 Greenwich 241 Hartford 262 Hoosic Valley 284 Hoosick Falls 285 Hudson Falls 290 Lake George 327 Putnam 517 Salem 557 Schuylerville 574 Stillwater 623 Whitehall 700

Wayne

Cato Meridian 092 Clyde-Savannah 118 Gananda 213 Lyons 360 Marion 376 North Rose-Wolcott 446 Newark 431 Palmyra-Macedon 478

School district name School district code number

Wayne (Cont'd)

Penfield 488
Phelps-Clifton Springs 493
Port Byron 507
Red Creek 525
Sodus 592
Victor 659
Wayne 678
Webster 679
Williamson 705

Westchester

Ardsley 019 Armonk (Byram Hills) 023 Bedford (Mt. Kisco) 042 Blind Brook-Rye 535 Briarcliff Manor 061 Bronxville 069 Chappaqua 100 Croton Harmon 136 Dobbs Ferry 147
Eastchester 169
Edgemont (Greenburgh) 172
Elmsford 185 Elmstord 185
Greenburgh 237
Harrison 260
Hastings-on-Hudson 263
Hendrick Hudson 267
Irvington 301
Katonah Lewisboro 316 Lakeland (Shrub Oak) 331 Mamaroneck 367 Mt. Pleasant Central 417 Mount Vernon 416 New Rochelle 428 North Salem 447 Ossining 471 Peekskill 485 Pelham 486 Pleasantville 504 Pocantico Hills 505 Port Chester (Rye) 508 Putnam Valley 518 Rye 551 Rye Neck 552 Scarsdale 567 Somers 594 Tarrytown 633 Tuckahoe 644 Valhalla 654 White Plains 699 Yonkers 715 Yorktown Heights (Yorktown) 717

Wyoming

Alden 007
Alexander 008
Attica 024
Fillmore 192
Holland 278
Iroquois 300
Keshequa (Dalton-Nunda) 320
Letchworth (Gainesville) 339
Pavilion 482
Perry 490
Pioneer (Yorkshire) 498
Warsaw 667
Wyoming 714
York 716

Yates

Dundee 154 Geneva 219 Marcus Whitman (Gorham-Middlesex) 374 Naples 420 Penn Yan 489 Prattsburg 515



Employee's Withholding Allowance Certificate

New York State • City of New York • City of Yonkers

	First name and middle initial	Last name		Your social se	curity number		
or type							
r t	Permanent mailing address (number and street or rural route)		Apartment number	☐ Single/Hea	ad of household	t	☐ Married
٦				☐ Married, b	ut withhold at h	ighe	er single rate
Print	City, village or post office	State	ZIP code	Qualifying Note: If married	widow(er)	arate	ad check the
					ead of househol		
Con	plete the worksheet on the back before making a	ny entries.					
1 T	otal number of allowances you are claiming for New Y	ork State and the cit	y of Yonkers, if applicable	(from line 18)		1	
Line	s 2 and 3 apply only to city of New York taxpayers	S.					
2 A	llowances for New York State credits, if applicable (fro.	m lines 8 through 11 on	the back)			2	
3 T	otal number of allowances for city of New York (subtract	ct line 2 from line 1)				3	
Use	lines 4, 5, and 6 below to have additional withhold	ding per pay period	under special agreeme	nt with your	employer.		
4 N	lew York State amount					4	
5 C	ity of New York amount					5	
6 C	ity of Yonkers amount					6	
I cert	ify that I am entitled to the number of withholding allowances of	claimed on this certificat	9.				
Emp	oyee's signature				Date		
Emp	oyer's name and address (Employer: complete this section only if y	you must send a copy to the	New York State Tax Department.)	Employer ident	ifica	tion number

Instructions

Who should file this form

The certificate, Form IT-2104, is completed by an employee and given to the employer to instruct the employer how much New York State (and New York City and Yonkers) tax to withhold from the employee's pay. The more allowances claimed, the lower the amount of tax withheld.

If you do not file Form IT-2104, your employer may use the same number of allowances you claimed on federal Form W-4. Due to differences in tax law, this may result in the wrong amount of tax withheld for New York State, New York City and Yonkers. Complete a Form IT-2104 each year, and file it with your employer if the number of allowances you may claim is different than on federal Form W-4 or has changed. Common reasons why you should complete a new Form IT-2104 each year include the following:

- you started a new job;
- you are no longer a dependent;
- your individual circumstances may have changed (for example, you were married or have an additional child);
- you itemize your deductions on your personal income tax return;
- you claim allowances for New York State credits;
- you owed tax or received a large refund when you filed your personal income tax return for the past year;
- you have significantly more or less income from other sources or from another job;
- you no longer qualify for exemption from withholding; or
- you have been advised by the Internal Revenue Service that you are entitled to fewer allowances than claimed on your original federal Form W-4, and the disallowed allowances were claimed on your original IT-2104.

Exemption from withholding

You cannot use this Form IT-2104 to claim exemption from withholding.

To claim exemption from income tax withholding, you must file Form IT-2104-E, Certificate of Exemption from Withholding, with your employer. You must file a new certificate each year that you qualify for exemption. This exemption from withholding is allowable only if you had no New York income tax liability in the prior year, you expect none in the current year, and you are over 65 years of age, under 18, or a full-time student under 25. If you are a dependent who

is under 18 or a full-time student, you may owe tax if your income is more than \$3,000.

Avoid underwithholding

Form IT-2104, together with your employer's withholding tables, is designed to ensure that the correct amount of tax is withheld from your pay, so that you do not have to pay additional tax when you file your return.

You may not claim a withholding allowance for yourself or, if married, your spouse. Claim the number of withholding allowances you figure in Part I on the back of this form. If you want more tax withheld, you may claim fewer allowances. If you arrive at negative allowances (less than zero) on lines 1, 3, or 18, and your employer cannot accommodate negative allowances, enter "0" and ask your employer to withhold an additional dollar amount each pay period by completing lines 4, 5, and 6 on the allowance certificate. For each negative allowance claimed, you should have an additional \$2 of tax withheld each week. You may also consider filing estimated tax, especially if you have significant amounts of non-wage income. Estimated tax requires that payments be made by the employee directly to the Tax Department on a quarterly basis. For more information see the instructions for Form IT-2105, Estimated Income Tax Payment Voucher. If you need assistance, see Need help? on the back of this form. If you claim more than 14 allowances, your employer must send a copy of your Form IT-2104 to the New York State Tax Department. You may then be asked to verify your

Income from sources other than wages — If you have more than \$1,000 of income from sources other than wages (such as interest, dividends or alimony received), reduce the number of allowances claimed on line 1 of the IT-2104 certificate by one for each \$1,000 of nonwage income. If you arrive at negative allowances (less than zero), see Avoid underwithholding above.

Credits — When a taxpayer is eligible for both the household credit and the earned income credit, the earned income credit must be reduced by the household credit. If you expect to claim the earned income credit on line 11, enter "0" on line 8.

Married couples with both spouses working — If you and your spouse both work, you should each file a separate IT-2104 certificate with your respective employers. You should each check the box Married, but withhold at higher single rate on the certificate front,

and divide the total number of allowances that you compute on line 18 between you and your working spouse. Your withholding will better match your total tax if the higher wage-earning spouse claims all of the couple's allowances and the lower wage-earning spouse claims zero allowances. **Do not** claim more total allowances than you are entitled to. If the total income of you and your spouse is between \$100,000 and \$150,000, use the chart in Part III to compute the number of allowances to transfer to Part I, line 17.

Taxpayers with more than one job — If you have more than one job, file a separate IT-2104 certificate with each of your employers. Be sure to claim only the total number of allowances that you are entitled to. Your withholding will better match your total tax if you claim all of your allowances at your higher-paying job and zero allowances at the lower-paying job. In addition, to make sure that you have enough tax withheld, if you are a single taxpayer or head of household with two or more jobs, reduce the number of allowances by two on line 1 on the certificate you file with your higher-paying job employer. If you arrive at negative allowances (less than zero), see Avoid underwithholding above.

Dependents — If you are a dependent of another taxpayer and expect your income to exceed \$3,000, you should reduce your withholding allowances by one for each \$1,000 of income over \$2,500. This will ensure that your employer withholds enough tax.

Following the above instructions will help to ensure that you will not owe additional tax when you file your return.

Penalty - A penalty of \$500 may be imposed for any false statement you make that decreases the amount of money you have withheld from your wages. You may also be subject to criminal penalties.

Heads of households with only one job

If you will use the head-of-household filing status on your state income tax return, check the Single/Head of household box on the front of the certificate. If you have only one job, you may also wish to claim two additional withholding allowances on Part I, line 12.

Married couples with only one spouse working

If your spouse does not work and has no income subject to state income tax, check the *Married* box on the front of the certificate. You may also wish to claim two additional allowances on Part I. line 13.

Part I - Complete this worksheet to figure your withholding allowances.

7	Enter the number of dependents that you will claim on your state return (do not include yourself or, if married, your spouse)	7
For li	nes 8 through 11, enter "1" for each credit you expect to claim on your state return.	
8	New York State household credit (see instructions)	8
9	Child and dependent care credit	9
10	Real property tax credit	10
11		11
For li	nes 12 and 13, enter "2" if either situation applies.	
12	Head of household status and only one job	12
13	Married couples with only one spouse working and only one job	13
14	Enter an estimate of your federal adjustments to income, such as alimony you will pay for the tax year and deductible IRA	
	contributions you will make for the tax year. Total estimate \$ Divide this estimate by \$1,000. Drop any fraction and	
	enter the number	14
15	If you expect to itemize deductions on your state tax return, complete Part II	
	below and enter the number from line 24. All others enter "0"	
16	Add lines 7 through 15	16
17	Married couples with both spouses working, whose total combined income is between \$100,000 and \$150,000, enter the	
	appropriate number from Part III below. All others enter "0"	17
18	Subtract line 17 from line 16. Enter the result, including negative amounts, here and on line 1. If your	
	employer cannot accommodate negative allowances, enter "0" here and on line 1 and see Avoid underwithholding in the	
	instructions. (If you have more than one job, or if you and your spouse both work, see instructions.)	18

Part II - Complete this worksheet only if you expect to itemize deductions on your state return.

	Enter your estimated federal itemized deductions for the tax year Enter your estimated state, local, and foreign income taxes included on li		
	Subtract line 20 from line 19		
22	Based on your federal filing status, enter the applicable amount from the	table below 22	
	Standard Dedu	action Table	
	Single (cannot be claimed as a dependent) \$ 7,500	Qualifying widow(er) \$13,000	
	Single (can be claimed as a dependent) \$ 3,000	Married filing jointly \$13,000	
	Head of household \$10,500	Married filing separate returns \$ 6,500	
23	Subtract line 22 from line 21 (if line 22 is larger than line 21, enter "0" here and c	on line 15 above)	
24	Divide line 23 by \$1,000. Drop any fraction and enter the result here and	on line 15 above 24	

Part III - Chart for married couples with both spouses working whose combined income from all sources is between \$100,000 and \$150,000. Use this chart to compute either the number of allowances to transfer to Part I, line 17, or the dollar amount to transfer to line 4 of Form IT-2104 to request additional withholding. All others do not have to use this chart.

Total income of both spouses	\$100,000 to 105,000	\$105,000 to 110,000	\$110,000 to 115,000	\$115,000 to 120,000	\$120,000 to 125,000	\$125,000 to 130,000	\$130,000 to 135,000	\$135,000 to 140,000	\$140,000 to 145,000	\$145,000 to 150,000
Allowances for higher wage earner with wages under \$90,000,*or additional withholding per week **	1 \$1.50	2 \$3.00	3 \$4.50	4 \$6.00	5 \$7.50	6 \$9.00	7 \$10.50	8 \$12.00	9 \$13.50	10 \$15.00
Allowances for higher wage earner with wages between \$90,000 and \$1: or additional withholding per week **	10,000, *		1 \$1.50	2 \$3.00	3 \$4.50	4 \$6.00	5 \$7.50	6 \$9.00	7 \$10.50	8 \$12.00
Allowances for higher wage earner with wages between \$110,000 and \$' or additional withholding per week **	120,000, *						1 \$1.50	2 \$3.00	3 \$4.50	4 \$6.00
Allowances for higher wage earner with wages between \$120,000 and \$ or additional withholding per week**	130,000, *								1 \$1.50	2 \$3.00
Higher wage earner with wages over \$130,000							r	o additional	l withholding	g is required

Need help?

Tax information: 1 800 225-5829

Forms and publications: 1 800 462-8100

Refund status (after mid-April): 1 800 443-3200; if electronically filed 1 800 353-0708;

Transfer the number of allowances to Part I, line 17, above.

Transfer the dollar amount to line 4 of Form IT-2104. If paid other than weekly, adjust this amount accordingly.

direct deposit refunds: 1 800 321-3213

From outside the U.S. and outside Canada: (518) 485-6800

Fax-on-demand forms: 1 800 748-3676 Internet access: http://www.tax.state.ny.us

Hearing and speech impaired (telecommunications device for the

deaf (TDD) callers only): 1 800 634-2110

Privacy notification

The right of the Commissioner of Taxation and Finance and the Department of Taxation and Finance to collect and maintain personal information, including mandatory disclosure of social security numbers in the manner required by tax regulations, instructions, and forms, is found in Articles 22, 26, 26-A, 26-B, 30, 30-A, and 30-B of the Tax Law; Article 2-E of the General City Law; and 42 USC 405(c)(2)(C)(i).

The Tax Department uses this information primarily to determine and administer tax liabilities due the state and city of New York and the city of Yonkers. We also use this information for certain tax offset and exchange of tax information programs authorized by law, and for any other purpose authorized by law.

Information concerning quarterly wages paid to employees and identified by unique random identifying code numbers to preserve the privacy of the employees' names and social security numbers is provided to certain state agencies, for research purposes to evaluate the effectiveness of certain employment and training programs.

Failure to provide the required information may subject you to civil or criminal penalties, or both, under the Tax Law.

This information is maintained by the Director of the Registration and Data Services Bureau, NYS Tax Department, Building 8 Room 924, W A Harriman Campus, Albany NY 12227; telephone 1 800 225-5829. From areas outside the U.S. and outside Canada, call (518) 485-6800.

Index to Instructions

Accumulation distribution credit 39
ACRS deduction 4, 19, 23
Add-back of investment/capital tax credits
on early dispositions 38
Add-back of resident credit for taxes paid to
a province of Canada 38
Additions
to federal adjusted gross income 17, 18, 19, 20
to itemized deduction 37
Adjustments
federal (see Federal income and adjustments 16, 17)
NY subtractions from federal adjusted
gross income 21, 22, 23, 24
from itemized deductions 36
Alternative fuels credit 12, 38, 40
Americans with Disabilities Act 2, back cover
Armed forces, members of 6

B
Beneficiaries (estates and trusts) 5, 10, 17
Breast Cancer Research and Education
Fund 14, 29

Change of resident status (see Nonresidents and part-year residents 6)
Changes in your federal income (see Amended Resident Income Tax Return 10)
Checklist 35
Child and dependent care credit 4, 6, 29, 53
Child's investment income 5
City of NY taxes 4, 5, 6, 26, 27, 28, 39
City of Yonkers taxes 5, 6, 28
Claim of right credit 41
Collection of debts from refund 32
College tuition savings program 4, 24
Computer filled-in returns 12
Credits against tax
4, 12, 26, 27, 28, 29, 30, 39, 40, 41

Deceased taxpayers 6, 15
Deductions
NY itemized 8, 10, 25, 36, 37
standard 8, 25
Dependents, exemptions for 2, 25
Depreciation 10, 18, 23
Direct deposit 32
Disability income exclusion 10
Disclaiming of spouse's debt 32

Earned income credit 6, 29, 51
Economic development zone (EDZ) credits 26, 30, 38, 40, 41
Electronic tax filing 9
Employment of persons with disabilities credit 12, 40
Estates and trusts 5, 10, 17
Estimated income tax 10, 12, 31, 33
account statements/vouchers 10, 12
amount paid with Form IT-370 31
penalty/underpayment of 13, 33
Exemptions for dependents 2, 25
Extension of time to file 11

F
Farmers school tax credit 6, 12, 20
Fax-on-demand forms ordering system back cover (see Need help?)
Federal
changes 10
income and adjustments 16
pensions 21
Filing requirements 5, 6, 7
Filing status 15
Filling in your tax return 15
Financial services industry credits 38, 39, 40, 41
Fraudulent returns 13

Hearing and speech impaired hotline; TTD back cover (see Need help?)
Historic barns rehabilitation credit 39
Homeowners and renters 5
Household credit
City of NY 27
NY State 26
How to avoid mistakes 2
How to get New York City forms 5, 16, 27

Information back cover (see Need help?)
Innocent spouse relief 4, 6
Installment payments 33
Interest, late payment of tax 13
Investment credit 39
add-back of 38
refund for new businesses 41
IRAs, Roth 21
IRC 125 amount 2, 20
Itemized deduction 8, 10, 25, 36, 37

Lake Placid Olympic Fund 14, 29
Line instructions
Form IT-200 42 through 47
Form IT-201 15 through 35
Form IT-201-ATT 36 through 41
Form IT-214 48 through 50
Form IT-215 51, 52
Form IT-216 53 through 56
Long-term residential care deduction 24
Lottery distributions (see Wage and tax statements 12) 30, 31

MABSTOA pensions 2, 18, 20
Minimum income tax 10, 38
Missing and exploited children clearing house fund (MECC) 14, 29

Name and address box 15, 34
Name and social security number 12
New York adjusted gross income 17
Nonobligated spouse 2, 32
Nonrefundable credits:
New York City 27, 41
New York State 26, 39, 40
Nonresident; New York State,
New York City, Yonkers 5, 6, 7

Optional retirement program 2, 18, 21 Other forms you may have to file 10 Other NY State/City of New York taxes 26, 27, 38, 39 Overpayment 32

Paid preparers 4, 12, 13, 33, 34
Partnerships/limited liability companies 5, 17, 37
Part-year NY City resident tax 26
Part-year NY State resident 6, 7
Past-due support/legally enforceable debt 32
Payments 29, 30, 31
Peel-off label inside front cover, 2, 34, 35
Penalties and interest 13
Pensions and annuities 4, 21
Permanent home address 34
Privacy notification 11
Private delivery services 11, 35
PTIN 4, 34
Public employee retirement contributions 2, 18

QETI - qualified emerging technology investments 20, 24

Real property tax credit (see also Homeowners and renters 5) 12, 29, 48
Refund mailer 33
Refundable credits 12, 29, 30, 41
Refunds 2, 4, 12, 32
collection of debts 32
direct deposit 32
disclaiming of spouse's debt 32

Reminders 2, 12 Resident credit 39 Resident credit against separate tax on lump-sum distributions 38 Resident; New York State, New York City, Yonkers 5, 6, 7 Resolving tax problems back cover Return a Gift to Wildlife 13, 29 Return assembly 35

S corporations 18, 19, 23
School district names and codes 34, 73 through 76
School tax credit, City of NY only 6, 15, 29, 30
Separate tax on lump-sum distributions 10, 38
Simplified instructions with worksheet 16
Signatures 12, 34, 35
Solar and wind energy systems 19
credit carryover 40
Solar electric generating equipment 39
Special additional mortgage recording tax credit carryover 40
Standard deduction, New York 2, 8, 25
Subtractions 21, 22, 23, 24, 36, 37

T
Tables
contents 3
household credit
City of NY 27
New York State 26
school tax credit (NY city) 30
standard deduction 25
tax - City of NY 65 through 72
tax - New York State 57 through 64

Tax computation 25
Tax due (amount you owe) 2, 33
Tax preference items (see *Minimum Income Tax* 10, 38)
Tax rates 64, 72
Tax records 12, 14
Tax withheld 30, 31

Taxpayer authorization 4, 33
Telephone assistance back cover (see *Need help?*)

Unincorporated business tax (UBT) credit for New York City 41 U.S. citizens abroad 7, 11

Victims of Nazi persecution 4, 24 Voluntary gifts/contributions 13, 14, 29

Wage and tax statements 12, 14, 30, 31, 35
Website (Internet access) 4, back cover (see Need help?)
When to file 11
Where to file 11
Which form to file 8, 9
Whole dollar amounts 12, 15
Who must file 5, 6, 7
Withholding allowance for 2000 12
(see Form IT-2104)
Worksheets
dependent exemption 25
itemized deduction adjustment
Worksheets 3 and 4 37
long-term care adjustment 37
simplified instructions 16
subtraction adjustment limitation 37
tax computation (1 and 2) 25

Yonkers 28, 31
estimated tax 31
nonresident earnings tax 5, 6, 28
part-year income tax surcharge 28
resident income tax surcharge 5, 28
tax withheld 31
worksheet 28
Your rights under the Tax Law 7

which deduction is larger 8

Zone equivalent (ZEA) 40, 41

Need help?

Need help?



Telephone assistance is available from 8:30 a.m. to 4:25 p.m. (eastern time), Monday through Friday.

For tax information:	1 800 225-5829
To order forms and publications:	1 800 462-8100

Refund status (after mid-April):

(electronically filed) 1 800 353-0708 (direct deposit) 1 800 321-3213 (all others) 1 800 443-3200

From areas outside the U.S. and

outside Canada: (518) 485-6800



Fax-on-demand forms: Forms are

available 24 hours a day, 1 800 748-3676 7 days a week.



Internet access: http://www.tax.state.ny.us



Hotline for the hearing and speech impaired:

1 800 634-2110 from 8:30 a.m. to 4:25 p.m. (eastern time), Monday through Friday. If you do not own a telecommunications device for the deaf (TDD), check with independent living centers or community action programs to find out where machines are available for public use.



Persons with disabilities: In compliance with the Americans with Disabilities Act, we will ensure that our lobbies, offices, meeting rooms, and other facilities are accessible to persons with disabilities. If you have questions about special accommodations for persons with disabilities, please call 1 800 225-5829.



If you need to write, address your letter to:

NYS TAX DEPARTMENT
TAXPAYER ASSISTANCE BUREAU
TAXPAYER CORRESPONDENCE
W A HARRIMAN CAMPUS
ALBANY NY 12227

Resolving Tax Problems _

The best ways to avoid tax problems are to keep accurate tax records and to stay on top of current tax requirements. These instructions contain information that can help you do both; the instructions list free publications you can order and give toll-free numbers you can call for answers to your specific questions.

Most tax problems can be resolved informally. If your refund is late, call our toll-free refund information number; if you receive a tax deficiency notice that you think is in error, promptly call the number listed on the notice. These instructions also list a toll-free number for ordering any forms you might need.

If you have a problem with the Tax Department which you have not been able to resolve through normal channels, or if for any reason you have a complaint about the Tax Department, call toll free 1 800 225-5829. From areas outside the U.S. and Canada, call (518) 485-6800.

Our representatives will, depending upon the nature of your complaint, either give you the address and phone number of the Problem Resolution Officer in your area, or refer your complaint for further investigation and analysis.

Our Problem Resolution Officers are available to assist you when you have repeatedly attempted to clear up a difficulty and you have been unable to do so.

Problem Resolution Officers help remedy specific taxpayer circumstances that have not been resolved through routine department procedures.

If you have made two or more attempts to resolve your problem and feel that you aren't getting anywhere, you may want to turn to our Problem Resolution Program. The program is set up specifically for taxpayers who have tried to resolve their problems through the normal channels but have been unsuccessful.

Only a relative handful of tax problems fail to be resolved by these informal means. However, if you are issued a Notice of Deficiency or a refund denial and you feel that the Tax Department has made a mistake, you still have a number of options available to you:

- You can request a conciliation conference through the Bureau of Conciliation and Mediation Services. The conference is conducted informally by a conferee who issues an order that is binding on the Tax Department, but not on you (you can appeal by filing a petition for a formal hearing, as explained below). To set up a conference, get a Request for Conciliation Conference by calling toll free 1 800 462-8100 or by writing to the Bureau of Conciliation and Mediation Services, NYS Tax Department, W A Harriman Campus, Albany NY 12227.
- You can request a small claims hearing before an impartial presiding officer if the disputed amount is within certain dollar limitations set by the Rules of Practice and Procedure. The presiding officer's decision is final, but at any time before the end of the small claims hearing, you can request a transfer to a formal hearing before an administrative law judge. A copy of the Rules of Practice and Procedure will be sent to you when you request a petition form as explained below.
- You can file a petition for a tax appeals hearing. The hearing is held before an administrative law judge, and both you and the Tax Department may appeal the judge's decision to the Tax Appeals Tribunal. The Tax Department cannot seek a review of the Tribunal's decision, but you can by instituting an Article 78 proceeding in the Appellate Division of the State Supreme Court. You can get the petition forms by writing to the Division of Tax Appeals, Riverfront Professional Tower, 500 Federal Street, 4th Floor, Troy, NY 12180-2894

Regardless of which appeal option you exercise, you may appear on your own behalf or you may have an authorized representative present your case for review. An authorized representative must have Power of Attorney from you in order to appear on your behalf. Further, your representative must be in compliance with the Ethics in Government Act which restricts appearances by former Tax Department employees. A summary of these restrictions is included on the back of Form DTF-14, *Power of Attorney (Individual)*.

PO BOX 61000

Mail your return and any attachments in the preaddressed envelope that came with your tax packet.* If you do not have one, address your envelope —

For refund STATE PROCESSING CENTER — REFUND '99 For all STATE PROCESSING CENTER

returns: PO BOX 61000 other

ALBANY NY 12261-0001 returns: ALBANY NY 12261-0001

*If you use a private delivery service other than the U.S. Postal Service, see Private delivery services on page 11.